

Agency Safety Plan

(ASP)

Document ID: SAF-001 Revision No. 4

Revision Date: July 1, 2023

Tri-County Metropolitan Transportation District of Oregon (TriMet) Safety, Security and Environmental Division (SSE) 4012 SE 17th Avenue, Portland OR 97202

General Manager's Safety Management Policy Statement

The Tri-County Metropolitan Transit District of Oregon strives to provide safe, reliable, clean, quality transit service that increases mobility and accessibility, while strengthening community and economic prosperity. Safety is the foundation upon which TriMet supports all functions including planning, design, construction, maintenance, and operations of our transit system. To meet these goals, five safety objectives have been established by implementing Safety Management Systems:

- To avoid loss of life, reduce injury and minimize damage or property loss;
- To administer and oversee safety assurance and risk management programs agency wide:
- To install an awareness of and to promote safety to all employees and contractor personnel;
- To provide for the identification and elimination or control hazards through a systematic approach of auditing and analyzing the operational system and the work environment;
- To minimize hazards in new facilities by building safety into the design through applicable codes and standards, use of sound engineering judgement, and implementation of a detailed safety certification program.

The System Safety Department is directed and empowered to develop, implement, and administer a comprehensive Public Transportation Agency Safety Plan (PTASP) across all three TriMet modes. The plan emphasizes preventive activities and responsibilities of each department to identify, control, and resolve hazards during design, development, and operational phases of transit service. In addition, where it is determined that unsafe conditions or practices exist, the Chief Safety Officer has the authority to order such conditions corrected or practices halted. This includes the interruption of revenue service if conditions warrant.

Accountability for safety rests with each employee, supervisor, and manager; however, the General Manager has designated the Chief Operating Officer (COO) as the Accountable Executive, and the COO accepts the ultimate accountability for the agency safety performance across all modes.

Executive Signatures

Following general requirements and guidelines from 49 CFR 673, in compliance with the Fixing America's Surface Transportation (FAST) Act, and to meet FTA and State Safety Oversight Requirements, TriMet has developed our Agency Safety Plan (ASP) as our governing System Safety Plan. As Executives, Directors and Senior Leaders of the Agency, we have reviewed and endorse our ASP. We also understand that we have the authority and responsibility for day-to-day implementation and operation of TriMet's Safety Management System (SMS).



TriMet Document ID: SAF-001

Revision: 4

Date of Approval:

Sam Desue, Jr. General Manager

Bonnie Todd

Chief Operating Officer Accountable Executive

Andrew Wilson
Executive Director, SSE

Executive Director, SSI Chief Safety Officer

Dan Blair

Executive Director, Maintenance

Mark Dorn

Executive Director, Engineering and Construction

Inessa M. Vitko

Executive Director,

Transportation

RECORD OF REVISIONS

Date of Initial Publication: September 22, 2020

Record of Revisions

Publish Date	Version Section(s) Description of revision Affected Persons			Approved by				
9/22/2020	001		Agency Safety Plan (ASP) reviewed and approved by TriMet's Accountable Executive Leadership.	Sam Desue, Jr. Exec. Directors				
10/06/2021	002	Agency	ASP reporting structure revised, and leadership signatures updated. Formatting changes, Cover and Signature Page, Record of Revision, 5.6 Competency Management System program description updated, Removal of "Southwest Corridor", and GM Policy Statement revised.	Marla Blagg				
10/12/2022	003	Cover page Record of Revisions Sections 1.6, 2.1, 2.3, 3.5.33.5.4, 4.0-4.1, 5.1.2-5.2.1, 5.7, 6.1.1, 7.0-7.3, 15, 16. Figures 2, 3, 4, 5 Table 2	Updated cover page, Revised record of revisions to reflect only revisions made Added Program Standard (rev 21) verbiage, incorporated items from Bipartisan Infrastructure Law, clarified annual review process, added SMS Leadership Team, revised Safety Risk Management section to accurately reflect processes, revised annual Safety Reviews to reflect revisions to OAR 741-060-0070, updated SMS implementation plan	Andrew Wilson				
06/15/2023	004	document Cover page GM Policy Statement Forward 1.5, 1.6, 1.7, 2.2, 3.1, 3.5, 4.2.1, 4.2.3, 4.2.4, 4.3, 4.3.1,	IIJA/BIL surface transportation bill laws clarification, Include IIJASC, 49 CFR 214 title changed, Accountable Executive is the COO Clarify review cycle, Clarify training access, distribution, and availability to information Combined and expanded committee language Clarify hazard categorization, HRI, thresholds, and levels of escalation Added clarification to accident reporting and investigation Expanded Internal Safety Review details Added visibility impairment as consideration for assault barriers Expanded CAP process Add overview of de-escalation training requirements	IIJASC GM				



TriMet Document ID: SAF-001

Revision: 4

Table of Contents

1.0	INTRO	DDUCTION	2
1.1	Puri	POSE	2
1.2	TRIN	MET MISSION, VISION AND VALUES	2
1.3		TEM DESCRIPTION	
1.4		ALS, OBJECTIVES, METHODS, AND STRATEGIES OF ASP	
1.5		DEVELOPMENT	
1.6	_	REVIEWS AND UPDATES	
1.7 2.0		DISTRIBUTIONE SAFETY OVERSIGHT AUTHORITY	
2.1		PROGRAM STANDARD REQUIREMENTS	
2.2		REQUIREMENTS	
2.3		GON HEALTH AUTHORITY	
3.0	SMS	COMPONENT I - SAFETY POLICY	10
3.1	Poli	ICY STATEMENT	10
3.2	TRIN	NET PERFORMANCE TARGETS	12
3.3	ORG	SANIZATIONAL STRUCTURE	13
3.	.3.1	Organizational Charts	13
3.	.3.2	Duties and Responsibilities of Key Leaders	19
3.	.3.3	Safety Accountabilities and Responsibilities Matrix	21
3.4	SAFE	ETY POLICIES	23
3.5	TriN	Met Safety and Security-Related Committees	24
3.	.5.1	Transit Change Review Committee (TCRC)	25
3.	.5.2	Fire/Life Safety and Security Committee	26
3.	.5.3	Infrastructure Investment and Jobs Act Safety Committee (IIJASC)	26
3.	.5.4	Workplace Safety Committees (WSC)	26
3.	.5.5	Safety and Security Committee	27
3.	.5.6	Security Continuous Improvement Team (SCIT)	27
3.	.5.7	Rail Operations Review Committee (ROR)	27
3.	.5.8	Vehicle Accident Review and Appeals Board	29
4.0	SMS	COMPONENT II – SAFETY RISK MANAGEMENT	30
4.1	HAZ	ARD IDENTIFICATION	30
4.	.1.1	Hazard Tracking	32
4.2	SAFE	ETY RISK ASSESSMENT	33
4.	.2.1	Hazard Categorization	33
4.	.2.2	Risk Tolerability Decision-Making Process	34
4.	.2.3	Hazard Risk Index	34



TriMet Document ID: SAF-001

Revision: 4

	4.2.4	.4 Risk Tolerability Non-Consensus Procedures	39
4	.3	SAFETY RISK MITIGATION	39
	4.3.	.1 Procedures to Reduce Risk Levels	40
	4.3.2	.2 Procedures to Reduce Risk Levels	41
	4.3.3	.3 Evaluation of Current Mitigations	42
	4.3.4	.4 Risk Mitigation Implementation and Tracking	43
	4.3.5	.5 Safety Risk Mitigation Ownership	44
4	.4	SAFETY DATA ACQUISITION AND ANALYSIS	44
	4.4.	.1 Data Acquisition Process	44
	4.4.2	.2 Data Reporting to Safety Function	44
4	.5	COORDINATION WITH REGULATORY AUTHORITIES	47
5.0	SI	SMS COMPONENT III – SAFETY ASSURANCE	50
5	5.1	SAFETY ASSURANCE PROCESS	
	5.1.2	.1 Safety Performance Monitoring and Measurement	51
	5.1.2	, , ,	
5	5.2	CORRECTIVE ACTION PLANS (CAP) AND PROCESS	52
	5.2.2	.1 Oregon SSOA Regulatory Investigations, Audits, and CAPs	54
	5.2.2	.2 Reporting and Coordination with ODOT	54
	5.2.3	.3 Change Management	55
	5.3	CONFIGURATION MANAGEMENT	56
5	5.4	System Safety Certification	
	5.4.2	.1 Certification Process	62
	5.4.2		
	5.5	CONTINUAL IMPROVEMENT PROGRAM	
	5.6 5.7	COMPETENCY MANAGEMENT SYSTEM	
د 6.0		SMS COMPONENT IV – SAFETY PROMOTION	
	5.1	SAFETY PLAN IMPLEMENTATION TASKS AND ACTIVITIES	
	5.2	SAFETY TRAINING PROGRAM	
	6.2.2	.1 Compliance with Local, State and Federal Requirements	67
	6.2.2	.2 SSE Division Safety Training Requirements	67
6	5.3	TRIMET COMPLIANCE TRAINING AND CERTIFICATION PROGRAM	67
	6.3.2	.1 Operationally Related Safety Training	68
	6.3.2	.2 Light Rail Operator Training	68
	6.3.3	.3 Light Rail Field Supervisor and Controller Training	69
	6.3.4		
	6.3.5		
	6.3.6	.6 Bus Operator Training	71
	6.3.7	,	
	6.3.8		



6.4		STRUCTION SAFETY	
6.5	Емр	LOYEE CONTRACTOR SAFETY PROGRAMS	73
6.6	SAFE	TY COMMUNICATION AND OUTREACH	74
6.	6.1	Environmental Management Program	75
6.	6.2	Industrial Hygiene Program	
7.0	REFE	RENCE: HAZARD ANALYSIS APPROACHES	75
7.1	Joв	HAZARD ANALYSIS (JHA)	76
7.2	PREL	IMINARY HAZARD ANALYSIS (PHA)	77
7.3	OPE	RATING AND SUPPORT HAZARD ANALYSIS (O&SHA)	77
7.4	FAIL	JRE MODES, EFFECTS AND CRITICALITY ANALYSIS (FMECA)	78
7.5	FAUI	t Tree Analysis (FTA)	79
7.6		WARE SAFETY ANALYSIS (SSA)	
7.7		JRITY ANALYSIS (SA) AND THREAT AND VULNERABILITY ASSESSMENT (TVA)	
7.8	SUBS	SYSTEM HAZARD ANALYSIS (SSHA)	80
8.0		RENCE: TRIMET EXAMPLE HAZARD LOG AND DESCRIPTIONS	
9.0		RENCE: TRIMET COMMITTEE DESCRIPTION	
9.1		NSPORTATION AND MAINTENANCE SAFETY COMMITTEES	
9.2		TY AND SECURITY COMMITTEE	
9.3		NSIT CHANGE REVIEW COMMITTEE	
9.4		LIFE SAFETY/SECURITY COMMITTEE	
9.5		ASTRUCTURE INVESTMENT AND JOBS ACT SAFETY COMMITTEE	
9.6		OPERATIONS REVIEW COMMITTEE	
9.7		IRITY CONTINUAL IMPROVEMENT TEAM	
9.8		and Rail Accident Review Committees	
9.9		TINUOUS IMPROVEMENT TEAMS	
10.0		RENCE: INTERNAL AUDIT DESCRIPTION	
10.1	. Exte	RNAL AGENCY AUDITS	92
10.2		LITY AND EQUIPMENT INSPECTIONS	
10.3	MAI	NTENANCE AUDIT AND INSPECTION PROGRAM	94
11.0	REFE	RENCE DOCUMENTS	95
12.0	REFE	RENCE: STATE SAFETY OVERSIGHT ELEMENTS WITHIN ASPASP	96
13.0	REFE	RENCE: TRIMET SYSTEM DESCRIPTION	97
13.1		t Rail Transit History and System Description	
13.2	ОРЕ	RATIONS	99
13.3	ALIG	nment and Routes	99
13.4		TION PLATFORMS	
13.5	RAIL	OPERATIONS AND MAINTENANCE FACILITIES	108
13	3.5.1	Operations Headquarters	108
13	3.5.2	Ruby Junction Operations Facility	109
13	3.5.3	Elmonica Operations Facility	109
13.6	TRAC	·	110
13.7		NEL	
	3.7.1	Standpipe System	
	3.7.2	Station	
13	0././	วเนเบท	



13.7.3 Operations Room	111
13.7.4 Tunnel Ventilation	111
13.8 LIGHT RAIL VEHICLES (LRV)	112
13.9 Traction Electrification System (TES)	113
13.10 15KV SYSTEM	
13.11 SIGNAL SYSTEM	115
13.12 COMMUNICATION SYSTEM	118
13.13 BUS SYSTEM	119
13.13.1 Operation:	119
13.13.2 Bus Fleet	120
13.13.3 Bus Dispatch Center	120
13.13.4 Yard/ Maintenance Shops	
13.13.5 FX Line Bus Rapid Transit (BRT) Description	121
13.14 PARATRANSIT SYSTEM OPERATIONS	
13.14.1 Lift Dispatch Center	
13.15 TRANSIT CENTERS, PARK & RIDES AND PARKING GARAGES	123
13.16 Interface with Portland Streetcar	
14.0 REFERENCE: ACRONYMS	124
15.0 REFERENCE: DEFINITIONS	126
16.0 REFERENCE: SMS IMPLEMENTATION ACTIVITIES FY-24	132



LIST OF TABLES

Table 1: Annual Review Cycle Structure

Table 2: RACI Matrix

Table 3: Hazard Identification Sources

Table 4: Hazard Severity Rating System

Table 5: Hazard Probability Rating System

Table 6: Hazard Risk Index Rating System

Tale 7: Strategies to Mitigate Safety Risks

Table 8: Description of Sources

Table 9: Notifications Procedures

Table 10: System Safety Certification Process Goals and Objectives

LIST OF FIGURES

Figure 1: FTA SMS Framework

Figure 2: TriMet Organizational Chart

Figure 3: TriMet General Manager Org Chart

Figure 4: SSE Division Organizational Chart

Figure 5: Safety and Environmental Departments

Figure 6: SRM Change Evaluation Process

Figure 7: SRM Decision Process



Foreword

The Tri-County Metropolitan Transportation District of Oregon (referred to herein as "TriMet") operations are dependent upon the proficiency and well-being of its employees and maximizing its capital resources. To ensure preservation and safety of these resources, TriMet is adopting a comprehensive Safety Management System, with system safety at its foundation, as the model for safety management and continual safety performance improvement.

To help the transportation industry stay safe and focus on continual improvement to become even safer, the Federal Transportation Administration (FTA) has adopted the Safety Management System (SMS) as the safety regulatory framework. With a focus on organization-wide safety policy, proactive hazard management, strong safety communication between frontline employees and management, targeted safety training and clear accountabilities and responsibilities for critical safety activities.

SMS provides an enhanced structure for addressing expectations specified by Congress in the Infrastructure Investment and Jobs Act (IIJA) also known as the Bipartisan Infrastructure Law (BIL). The IIJA/BIL is the current federal transportation law with direct guidance on improving public transportation safety.

The following shows a brief timeline of federal surface transportation laws and reauthorizations amending the Federal Transit Laws codified in 49 USC Chapter 53:

- 1988 Surface Transportation Uniform Relocation Assistance Act
- 1991-1997 Intermodal Surface Transportation Equity Act (ISTEA)
- 1998-2004 Transportation Equity Act for the 21st Century (TEA-21)
- 2005-2009 Safe, Accountable, Flexible, Efficient, Transportation Equity Act: A Legacy for Users (SAFETA-LU)
- 2010 Reauthorization of SAFETEA-LU
- 2012-2015 Moving Ahead for Progress of the 21st Century Act (MAP-21)
- 2016-2020 Fixing America's Surface Transportation (FAST) Act
- 2022-2026 Infrastructure Investment and Jobs Act (IIJA) AKA the Bipartisan Infrastructure Law (BIL)

SMS also provides dedicated tools and approaches to help FTA implement outstanding recommendations from the National Transportation Safety Board (NTSB) regarding needed improvements in safety and oversight programs in both rail and bus modes.

TriMet's Agency Safety Plan (ASP) serves as an overarching framework guiding TriMet's agency-wide coordinated effort of all divisions to apply operating, technical, and risk management techniques and principles to conserve life and property, as well as to prevent and reduce mishaps and associated consequences to maintain a healthful work environment. FTA's SMS framework presents four main components as shown below.



TriMet Document ID: SAF-001

Revision: 4



Safety Risk Management

Determines the need for, and adequacy of new or revised risk controls based on the assessment of risk.

Safety Promotion

Includes training, communication, and other actions to create a positive safety culture within all levels of the workforce.



TriMet Document ID: SAF-001

Revision: 4

Revision Date: 1 July 2023

new hazards.

The ASP replaces the System Safety Program Plan (SSPP), which previously guided TriMet's safety efforts. Specifically, the ASP:

- States TriMet's commitment to and philosophy of actively sustaining safe transit operations.
- Manages safety activities intended to minimize risk and loss of TriMet resources and maximize safety.
- Integrates the safety function throughout the TriMet organizational structure, from the General Manager to managerial staff, to front-line employees.
- Defines organizational safety responsibilities and accountabilities. Provides for the documentation and verification of safety activities.
- Evaluates those activities for continual improvement opportunities and aligns with the four components of SMS – Safety Management Policy, Safety Risk Management, Safety Assurance, and Safety Promotion.

The ASP applies to TriMet's bus, light rail, and para-transit operations; the supporting divisions; and activities that involve the operation and maintenance of the transit system. TriMet is subject to FTA's State Safety Oversight (SSO) Program, as stated in 49 CFR Part 674. TriMet has developed this ASP in compliance with 49 CFR Part 673 and the Oregon Department of Transportation (ODOT) SSO Agency's Program Standard. TriMet's ASP replaces its previously established System Safety Program Plan (SSPP) and requires annual review and revision (as necessary) and subsequent approval by TriMet's Board of Directors. Each of TriMet's divisions and department management teams are charged with the responsibility of implementing and assuring the success of the ASP.

TriMet's commuter rail system is covered under a separate system safety program plan (SSPP). The commuter rail SSP conforms to the requirements of the Federal Railroad Administration's (FRA) rule, 49 CFR Part 270 – System Safety Program.

Due to the confidential nature of TriMet security measures, TriMet's System Security Plan (SSP) is maintained separately from the ASP. Emergency Response requirements outlined in 49 CFR Part 673.11 (a) (6) for emergency management programs, document control and coordinated schedule, exercises, and drills and EOP annexes are covered in two documents: the Emergency Operations Plan and the Continuity of Operations plan. The Emergency Operations Plan (EOP) and the Continuity of Operations Plan (COOP) are attachments to the ASP and found in the Resources section.

1.0 Introduction

1.1 Purpose

The purpose of the Agency Safety Plan (ASP) is to establish a formal process that TriMet departments must use to identify hazards associated with TriMet's system; eliminate, minimize, or control hazards; and to prevent injuries, accidents, and other losses.

This ASP demonstrates TriMet's commitment to the Safety Management Systems (SMS) as described in Federal Transit Administration's 49 CFR, Part 673 and follows the Oregon DOT State Safety Oversight (SSOA) Program Standard and the four components of SMS: Safety Management Policy, Safety Risk Management, Safety Assurance and Safety Promotion.

1.2 TriMet Mission, Vision and Values

Mission - Connect people with valued mobility options that are safe, convenient, reliable, accessible, and welcoming for all.

Vision - TriMet will be the leader in delivering safe, convenient, sustainable, and Integrated mobility options necessary for our region to be recognized as one of the world's most livable places.

Values - Safety · Inclusivity · Equity · Community · Teamwork

1.3 System Description

TriMet provides bus, light rail and commuter rail service in the Portland, Oregon region. TriMet's extensive Light Rail, commuter rail, bus routes and paratransit service move more than 315,000 passengers per day. TriMet is partially funded through 49 U.S. Code § 5307, 5337, 5310, and 5339 grants.

TriMet Document ID: SAF-001

Revision: 4

Revision Date: 1 July 2023



Page 2 of 143

TriMet provides safe, reliable, and efficient bus transit, paratransit service and light rail transit (LRT) in the urbanized areas of Multnomah, Washington, and Clackamas counties. Service is also provided to the Portland International Airport.

TriMet's Westside express (WES) offers commuter rail service between Wilsonville and Beaverton utilizing existing freight trackway. A chapter that presents a brief history of light rail system development, a summary of the modes of service and an overview of TriMet facilities and vehicles is provided in Resources section.

1.4 Goals, Objectives, Methods, and Strategies of ASP

The goal of the ASP is to design, construct, test and operate a transportation system that attains an optimum level of safety through the effective management of safety risks. This goal is reflected throughout the planning, design, construction, operation, and maintenance phases. The ASP is foundational for achieving this goal within TriMet's strategic goals and constraints and is accomplished, in part, through the application of a formal system of analytical techniques and methods for the identification, analysis, evaluation and resolution of safety risks.

ASP primary objective:

• Implement strategies to achieve a level of safety performance that meets or exceeds the operating experience of similar bus and light rail transit systems in the United States.

Methods and strategies are intended to:

- Reduce system events by analyzing employee and passenger injuries.
- Reduce employee injuries by ensuring employee compliance with OR-OSHA rules, local codes, and federal, state, and local environmental regulations and TriMet requirements.
- Increase District safety by using industry standards to identify, assess, evaluate, and mitigate hazards that may impact customer, employee, and operational safety.
- Incorporate safety, fire protection and emergency management measures into design criteria and specification development in transit system designs.
- Reduce future collisions by analyzing bus and light rail vehicle collisions, mishaps and other incidents and recommending operational and design improvements.
- Train TriMet personnel in safety-related programs and ensure that safety certifications are up to date and maintained.
- Encourage employee participation in identifying and reporting hazards and risks.

9

TriMet Document ID: SAF-001 Revision: 4

- Increase and strengthen community engagement in the safety of the transit system by involving an educating community organizations and schools in bus and light rail safety.
 Promote transit safety through campaigns and other activities.
- Improve planning and projections for fiscal support by tracking and analyzing historical data.
- Coordinate and communicate safety risks with jurisdictional partners and the Oregon Department of Transportation (ODOT) Rail and Public Transit Division.

1.5 ASP Development

Changes in the transit system operational configuration; management organization; the environment in which the transit system operates; safety policies, goals, or objectives; or regulatory requirements may require revision of the ASP and/or its implementation. The ASP is reviewed annually to ensure that it remains current and effective.

TriMet's Safety, Security and Environmental Division (SSE) is authorized by the Accountable Executive (COO) to develop, implement, and administer the ASP, with the support and partnership of the Chief Operating Officer. The Chief Safety Officer is responsible for the ASP review process and revisions when needed. Development and preparation of the ASP is in accordance with state and federal safety regulations (examples are listed below.) Modification to these documents may result in updates to the ASP as necessary to maintain conformance.

<u>Federal Transit Administration (FTA) regulation</u> - Rail Fixed Guideway Systems; State Safety Oversight, 49 CFR, Part 673, Public Transportation Agency Safety Plans.

<u>ODOT regulation</u> – Oregon State Safety Oversight Program Standard and Oregon Administrative Rules (OAR) 741-060-0010 through 0107.

<u>FRA regulations</u> - as they pertain to the limited connection and eight rail-grade crossings along the Portland-Milwaukie segment of the Light Rail Transit System (LRT) (see System Description) 49 CFR Part:

- 214 Railroad Workplace Safety Program
- 217 Operational Testing Program
- 219 Control of Drug and Alcohol Use
- 220 Radio Communications

TriMet Document ID: SAF-001

Revision: 4



- 222 Quiet Zones
- 225 Accident/Incident Reporting and Internal Control Plan
- 228 Hours of Service (Controllers and Signal Maintainers only)
- 233 Signal Systems Reporting (applicable only to the OPRR crossing)
- 234 Systems for Telephonic Notification of Unsafe Conditions at Grade Crossings
- 236 Railroad Signals Maintenance Standards (applicable only to the OPRR crossing)
- 243 Training, Qualification and Oversight for Safety-Related Railroad Employees

1.6 ASP Reviews and Updates

The ASP will be reviewed and revised annually to ensure incorporation of significant organizational restructuring, new regulations, or other impactful changes that may occur. The Accountable Executive has delegated revisions, finalizing, and approving the ASP to the Chief Safety Officer. The Chief Safety Officer will ensure a comprehensive review of the ASP is conducted annually to address needed updates and to ensure the ASP is compliant with state and federal safety regulations. Reviews will include such considerations as:

- New or revised regulatory rules.
- System changes including line extensions, new construction, or modification of existing vehicles, facilities, or system equipment.
- Significant changes to operational practices.
- Organizational restructuring.

The following committees and personnel are responsible for initiating, developing, and submitting changes to either the Executive Director of Safety and Security, the Safety Director, or Infrastructure Investment and Jobs Act Safety Committee:

- General Manager
- Chief Operating Officer Accountable Executive
- Executive Director of SSE, Chief Safety Officer
- Executive Director of Maintenance Operations
- Executive Director of Transportation Operations
- Executive Director of Human Resources and Labor Relations
- Executive Director of Engineering and Construction
- Senior Management
- Transit Change Review Committee
- Safety & Security Committee(s)

TriMet Document ID: SAF-001

Revision: 4

Revision Date: 1 July 2023



Page **5** of **143**

Workplace Safety Committees

The Chief Safety Officer or designee is responsible for the annual review, works with the Infrastructure Investment and Jobs Act Safety Committee for review and approval, and advises the Transit Change Review Committee (TCRC) of ASP status. The focus of the review is to ensure continual improvement to the district's safety efforts by:

- Assessing current safety programs and initiatives for appropriateness.
- Refining and improving program descriptions and activities.
- Identifying new tasks and initiatives, which may be required.
- Defining organizational responsibility for accomplishing safety-related tasks.
- Incorporating organizational, operational, or legislative changes.

Updates to the ASP are subject to SSOA review and approval in accordance with SSOA Program Standard section 4.1.3 before finalizing and implementation. The ASP is subject to, at minimum, one review per annum. When TriMet and SSOA have agreed that the document is in its final form, the RTA will pursue Oregon SSOA review and provisional approval prior to collecting all TriMet and Board of Directors applicable signatures. The ASP's Record of Revision will reflect summaries of any changes made by date and document version number. Once all applicable signators have signed, a copy of the signed ASP will be submitted to Oregon SSOA for receipt and its written approval; to occur after Board of Directors approval, with the updated ASP going into effect November 1 of any given year. .

TriMet will ensure transmission of the submittals if receipt from Oregon SSOA has not been secured within 2-business-days after submission. The Oregon SSOA will issue to TriMet written approval of its ASP within 60 calendar days after submittal. If no additional revisions are needed, the ASP will move forward for signatures, and the Infrastructure Investment and Jobs Act Safety Committee and board approval. If additional revisions are needed, TriMet will resubmit the revised sections for SSOA review and approval before proceeding. TriMet will submit the Infrastructure Investment and Jobs Act Safety Committee and board approved ASP, signatures, and resolution.

TriMet Document ID: SAF-001

Revision: 4



Retention

TriMet must maintain documents that are included in whole, or by reference, that describe the programs, policies, and procedures that the agency uses to carry out its ASP. These documents must be maintained for three years and made available to any federal or state agency requesting it in accordance with Part 673.31.

1.7 ASP Distribution

Following the approval and execution of the ASP, the original copy is maintained in the office of the SSE Division. An electronic copy will be made available to all TriMet employees by posting to TriNet, the District's intranet, under the Safety Department's web page. This process will be initiated and supervised under the direction of the Manager of Safety Systems. Annual update of the ASP will be broadcasted to all employees with a link to the document on TriNet, and an educational communication outside of the update will be communicated at least once per year Revisions and updates will be reviewed with members of the TCRC within the first meeting following the approval of the current ASP.



TriMet Document ID: SAF-001 Revision: 4

Revision: 4

2.0 State Safety Oversight Authority

FTA regulates rail transit agencies (RTAs) by granting states authority to develop safety oversight programs, as defined by 49 CFR 674, and works cooperatively to ensure that light rail transit and streetcar operations comply with state and federal requirements.

The FTA functions as both an administrator of funds for capital projects and as a federal regulator as defined by 49 CFR 670 and 673. The FTA regularly audits the State Safety Oversight Agency (SSOA) to determine its compliance with the general requirements. For Oregon, the SSO function resides in the Oregon Department of Transportation's (ODOT) SSO program and is authorized under Oregon Revised Statute (ORS) 824.045 "Department establishment of system safety program for rail fixed guideway system."

2.1 SSO Program Standard Requirements

Oregon SSOA published revisions to Oregon Administrative Rules Chapter 741, Division 60, which went into effect July 19, 2021, governing safety of rail fixed guideway public transportation systems within the state's jurisdiction. Division 60 incorporates FTA regulations 49 CFR Parts 673 and 674 and removes language pertaining to Part 659.

Subsequently, a revised Program Standard was published in November 2021 to reflect the changes made to Division 60. The Program Standard provides additional clarification and guidance about definitions and rules and establishes additional reporting requirements for selected non-Accident events, which are determined in accordance with provisions under its Notification Matrix.

2.2 FTA Requirements

Published in July 2018, 49 CFR, Part 673, establishes requirements for ASPs in order to carry out the explicit statutory mandates of the Moving Ahead for Progress in the 21st Century Act (Pub. L. 112-141; July 6, 2012) (MAP-21), which was reauthorized by the Fixing America's Surface Transportation Act (Pub. L. 114-94; December 4, 2015) (FAST Act), and codified as 49 U.S.C. 5329(d) to strengthen the safety of public transportation systems receiving Federal financial assistance under 49 U.S.C. Chapter 53.

TriMet Document ID: SAF-001

Revision: 4

Revision Date: 1 July 2023



Page 8 of 143

The rule requires Rail Fixed Guideway Public Transportation Systems to adopt SMS principles and methods; to develop, certify, implement, and update Public Transit Agency Safety Plans (PTASP); and to coordinate PTASP elements with other FTA programs and rules, as specified in 49 U.S.C. 5303, 5304, and 5329. 49 CFR Part 673 became effective on July 19, 2019, and Oregon SSOA Program approved TriMet's SMS on September 30, 2020. The reauthorizations of surface transportation programs build upon previous programs with amendments that are focused on improving the safety of all public transportation systems that receive Federal funds. The current surface transportation act is the Infrastructure Investment and Jobs Act, which largely preserves FAST Act core formula programs with modifications to better address sustainability, resiliency, safety, and equity.

2.3 Oregon Health Authority

In accordance with 49 CFR, Section 5329 Public Transportation Safety Program, paragraph (d)(1)(D), TriMet will implement policies and procedures consistent with guidelines established by the Oregon Health Authority to minimize exposure to infectious diseases.



Revision: 4



3.0 SMS Component I – Safety Policy

The Safety Policy section embeds TriMet's commitment to safety into all aspects of its operations by defining safety objectives and documenting accountabilities and responsibilities for safety through all levels of staff and advancing a robust culture of safety through the scope and activities of ongoing safety-dedicated committees.

Safety is the foundation on which rests the following TriMet initiatives:



- Supporting our economy: Getting employees to work and customers to businesses.
- Easing congestion: Reducing reliance on peak-period and single-occupant driving.
- Providing mobility for those with few options: Providing a critical service for seniors, people
 with disabilities, school kids, and low-income households without cars and others who have
 few mobility options, getting them to work, school and other needs.
- Helping shape the future of our region: Delivering service and capital projects that help attract residents, businesses, and development to centers, main streets and corridors that communities have identified as future growth areas.

TriMet has established a Safety Management Policy Statement for its system listed in the subsequent sections.

3.1 Policy Statement

Safety is TriMet's highest core value and an essential business function. TriMet is committed to developing, implementing, maintaining, and continually improving processes and procedures designed to ensure the highest practicable level of safety performance. In support of this commitment, all transit service activities, from planning through operations, will receive a balanced allocation of organizational resources.

TriMet Document ID: SAF-001

Revision: 4

Revision Date: 1 July 2023



Page 10 of 143

TriMet's commitment is demonstrated by:

- Clearly defining responsibilities and accountabilities for the delivery of TriMet's Safety Management System performance through all levels of District staff.
- Integrating safety management into the primary responsibilities of all managers and employees. Valuing safety management as highly as other TriMet management systems.
- Supporting safety management with appropriate resources.
- Continuing to build a culture of safety that fosters safe work practices and encourages employees to report actual or potential unsafe conditions.
- Implementing procedures for hazard identification: evaluating the levels of risk associated with an identified hazard.
- Mitigating those that exceed acceptable levels of risk.
- Complying with state and federal regulations and TriMet safety requirements.
- Ensuring that all staff are provided with adequate and appropriate safety-related information and training.
- Establishing realistic safety performance goals and collecting appropriate and sufficient data by which to measure our progress and achievements.
- Continually improving our safety performance through management oversight that ensures appropriate and effective actions are taken.
- Ensuring externally supplied systems and services meet TriMet's safety performance standards. Improving system safety and security for all mobility options.

Because System Safety is a core value and crucial to the success of TriMet's operational activities, safety values are included in all aspects of operations. TriMet fosters a culture of safety with the goal of providing service in which all riders and employees feel safe and secure.

Disciplinary action will not be taken against an employee who acts to prevent an injury or who reports an accident, incident, or hazard. All employees are required to abide by the standards and procedures set forth in the ASP.

Delegation of Authority and Accountability in SMS

The TriMet Board of Directors has delegated the authority and accountability for operations to the General Manager, in turn the General Manager has delegated SMS authority to the Chief Operating Officer (COO), who serves as the Accountable Executive responsible for day-to-day safety of TriMet operations.

TriMet Document ID: SAF-001

Revision: 4



The General Manager has designated the Chief Safety Officer (CSO) as the SMS Manager and delegated the CSO authority for the day-to-day Agency oversight of safety for all operating systems. The General Manager has designated the Executive Director of Safety and Security as the CSO.

This ASP will be approved for implementation under authority and accepted by the Accountable Executive, Chief Safety Officer, the Infrastructure Investment and Jobs Act Safety Committee, and the TriMet Board of Directors.

3.2 TriMet Performance Targets

TriMet's safety goal is to design, construct, test, and operate a transportation system that attains an optimum level of safety through the effective management of safety risks.

The ASP is foundational for achieving this goal within TriMet's strategic goals and constraints and is accomplished in part, through the application of a formal system of analytical techniques and methods for the identification, analysis, evaluation and resolution of safety risks.

This section describes the overall safety requirements and activities directed towards achieving the established TriMet safety goals and objectives.

TriMet's annual safety performance targets are:

- Fatalities
 - Light rail zero
 - Bus zero
- Injuries per 1,000,000 revenue miles
 - o Light Rail less than 1.9
 - o Bus less than 1.9
- Reportable Serious Injuries per 100,000 revenue miles
 - o Light Rail less than 2.0
 - o Bus less than 0.5

TriMet Document ID: SAF-001

Revision: 4

Revision Date: 1 July 2023



Page 12 of 143

- System Reliability Mean distance between major mechanical failures
 - o Light Rail greater than 10,000 total miles
 - o Bus greater than 15,000 total miles
- Collision rate per 100,000 revenue miles
 - o Light Rail less than 1.3
 - o Bus less than 2.6
- Lost time employee injuries per 200,000 hours worked
 - o Less than 5.4
- OSHA recordable injuries in fiscal year
 - o Less than 200 for all employees
- Safety Events per 1,000,000 revenue miles
 - Light rail and commuter rail less than or equal to 1.3
 - o Bus less than or equal to 2.6

TriMet will use existing and new systems to collect accurate and pertinent data to monitor and measure performance and report on status towards meeting targets. Performance targets will be made available to and coordinated with State Safety Oversight and Metropolitan Planning Organizations as directed.

3.3 Organizational Structure

3.3.1 Organizational Charts

TriMet Document ID: SAF-001

Revision: 4

Revision Date: 1 July 2023



Page 13 of 143

Each level of the district's organization is assigned responsibility for ensuring TriMet operations provide for the safety of customers, the public, and District personnel, in accordance with the ASP. The following organizational chart depicts the district's structure:



TriMet Document ID: SAF-001

Revision: 4

Figure 2 TriMet Organizational Chart

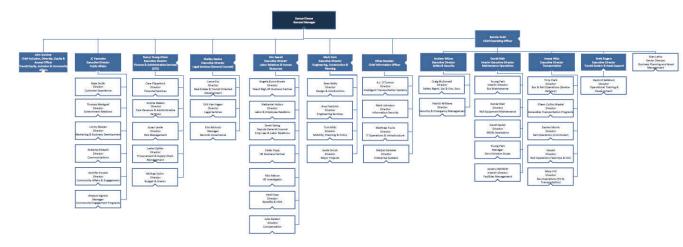
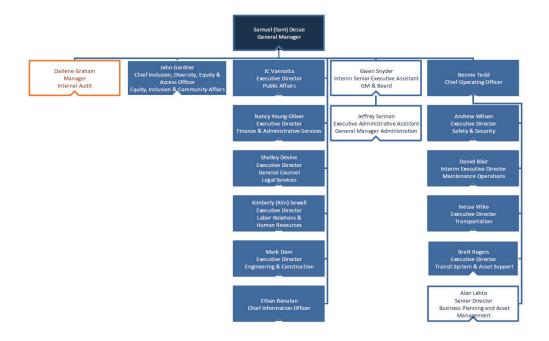


Figure 3 TriMet General Manager Org Chart



TriMet Document ID: SAF-001

Revision: 4



Figure 4- Chief Operating Officer Organizational Chart

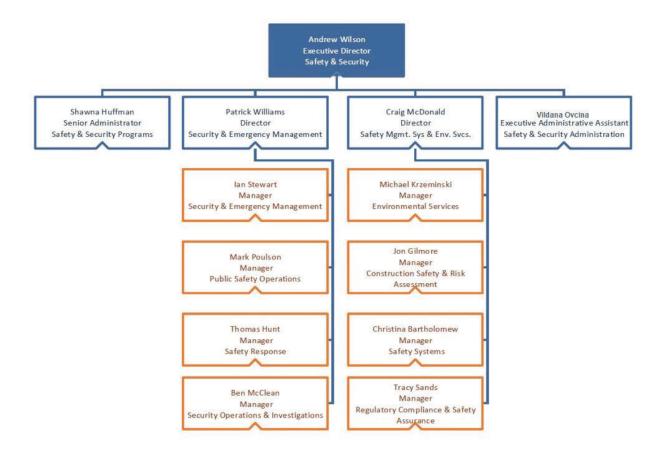


Figure 5 SSE Division Organizational Chart (Chief Safety Officer (CSO) is the Executive Director of Safety and Security)



TriMet Document ID: SAF-001

Revision: 4

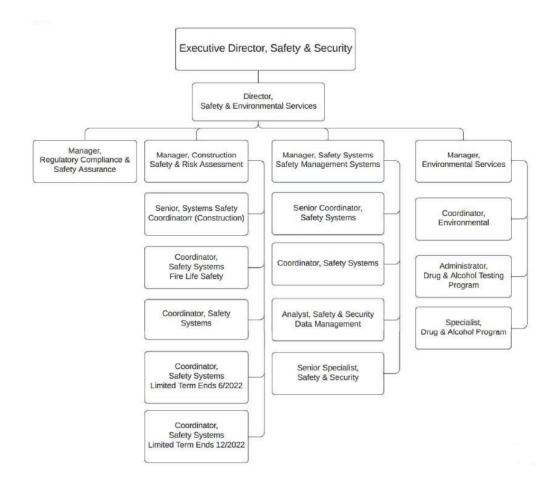


TriMet Document ID: SAF-001

Revision: 4



Figure 6 Safety and Environmental Departments (Chief Safety Officer (CSO) is the Executive Director of Safety and Security)





Revision: 4



3.3.2 Duties and Responsibilities of Key Leaders

The responsibilities at each organizational level are outlined as follows:

Board of Directors is comprised of seven members appointed by the Governor of Oregon. The Board of Directors sets District policy, enacts legislation (taxing and Policy ordinances) and reviews certain contracts. Members live in the geographical districts they represent. The term of office is four years but members serve at the pleasure of the governor. Board members are volunteers and may serve up to two, four-year terms. The Board of Directors is responsible for approving TriMet's ASP, by resolution, annually.

Chief Operating Officer is the Accountable Executive for the TriMet System Safety Program and responsible for the District's overall safety management activities and performance. Additionally, the Chief Operating Officer is responsible for communicating with the General Manager and Chief Safety Officer about the District's safety goals and objectives, remaining informed about the District's levels of attainment, and of any extraordinary safety matters that may have significant impact; and, ensuring action is taken to address substandard performance in safety management efforts.

The General Manager has delegated responsibility and authority to:

• The Chief Operating Officer to act as the Accountable Executive over SMS and with carrying out TriMet's ASP.

<u>Chief Operating Officer</u> has delegated responsibility and authority to:

• The Executive Director of the Safety and Security Division as the District's Chief Safety Officer (CSO) for overseeing and implementing safety strategies at TriMet.

The COO is responsible for:

- Ensuring The SMS is adequately resourced
- Ensuring the implementation of SMS effectively throughout the District's transit operations, mitigating any degradation in safety performance and ensuring action is taken as necessary.

<u>Chief Safety Officer: The Executive Director of Safety and Security</u> (EDSS) is the District's Chief Safety Officer (CSO) and has overall responsibility for overseeing safety strategies and implementation at TriMet and does not serve in any other operational or maintenance capacities. The EDSS's responsibilities include ensuring effective implementation of TriMet's SMS.

The CSO is required to be appropriately trained for the position and has responsibilities that include:

Development and implementation of the SMS processes.

TriMet Document ID: SAF-001

Revision: 4

Revision Date: 1 July 2023



Page **19** of **143**

- Delivery of SMS Training at all levels of TriMet.
- Development and implementation of SMS Worksheets and tools.
- Ensuring a Job Hazard Analysis is performed for "high/medium risk" tasks.
- Reviewing identified safety risks to verify risks are prioritized using the established Risk Matrices.
- Collection and management of Safety Risk Data.
- Ensuring Executive Directors are informed of Safety Risks categorized above TriMet Risk Tolerance
- Ensuring the Accountable Executive is informed of all unacceptable risks that require additional resources to reduce the risk to its lowest practicable level.
- Establishing and managing methods to collect and analyze safety risk data through risk management strategies.

Executive Directors are responsible for:

- Upholding and advancing safety policies
- Developing safety performance objectives
- Holding department directors and managers accountable for the safety performance within their respective divisions.

<u>Department Directors and Managers</u> are directly responsible and accountable for safety performance within their functional area. Responsibility includes determining and implementing countermeasures necessary to control safety risk and operational conditions that negatively affect TriMet's safety performance.

The **Directors** and **Managers** are required to be appropriately trained for the position and have responsibilities that include:

- Identifying risk associated with organizational failures, including but not limited to policies, procedures, and training compliance to SMS processes.
- Reviewing Hazard Analysis Worksheets submitted by Assistant Managers.
- Providing direction and additional resources to manage, monitor and control safety risks.
- Conducting periodic "Open Safety Risk" meetings to address:
 - o Effectiveness and progress of corrective actions
 - o Supporting data and documentation
 - Hazard analysis findings

Assistant Managers are accountable and responsible for:

• The safety performance of personnel and equipment under their supervision.

TriMet Document ID: SAF-001

Revision: 4



- Implementing and maintaining control measures.
- Populating the District's log of identified hazards.
- Completing the Hazard Analysis Worksheet for hazards that are identified in their functional area, including but not limited to, equipment and workplace conditions.
- Submitting the Worksheet to Safety for review and input.

If the hazard rating is within TriMet's defined "tolerable" level an Assistant Manager will reinforce or implement corrective action within their sphere of authority and aligned with department capability (resources), including:

- Investigating additional feasible corrective measures to reduce the risk.
- Engaging frontline employees in brainstorming sessions during pre/post work meetings to solicit input and recommendations.

If the hazard rating is within TriMet's defined "tolerable" level, but additional corrective actions are outside the authority of the supervisor or assistant manager, or unable to be accomplished with department capabilities, the supervisor may engage as needed in the following order:

- Peer supervisors to determine if the identified hazard is systemic
- Next level of management for collaboration and decision making
- The Safety Department for professional technical consultation.

District Personnel are responsible for:

- Performing their work safely
- Following procedures and rules.
- Reporting circumstances and conditions that may adversely impact safety performance.
- Reporting mishaps and incidents to their assistant manager.

Employees are strongly encouraged to use the Request for Safety Assessment (RSA) process and participate in opportunities to advance the district's safety efforts, such as serving on Workplace Safety Committees and safety-oriented continual improvement teams and task forces.

3.3.3 Safety Accountabilities and Responsibilities Matrix

Table 2: the **RACI** Matrix (Responsible, Accountable, Consulted, and Informed) describes the participation, by various roles, in completing tasks or other deliverables for a project or business process.

TriMet Document ID: SAF-001

Revision: 4



The acronym **RACI** is derived from the four key responsibilities typically used on projects, listed below:

- **R Responsible**: Those who perform work to complete the task. There is at least one role with a participation type of responsibility. Others can be delegated to assist in the work as necessary.
- **A Accountable**: The person accountable to complete the deliverable or task. This person ensures the requisites of the deliverable are met and delegates work to others, as applicable. Accountability cannot be shared; therefore, only one person may be specified in this role for each deliverable.
- **C Consulted**: This role is for subject matter experts (SMEs) who have crucial expertise and experience in their respective fields. SMEs must be consulted as early in the decision-making process as possible and provided access to all relevant materials. SMEs are active participants and must be kept in the loop. The SME role can be assigned to multiple people, as needed and in accordance with their areas of expertise.
- **I Informed**: Those who are kept updated on the progress and completion of the deliverables.

Table 1 RACI Matrix



TriMet Document ID: SAF-001 Revision: 4

Safety Tasks and Activities	General Manager	000	Transportation Ex. Director	Maintenance Ex. Director	Rail & Bus Transportation Mgrs.	Bus Maintenance Managers	MOW Manager	Field Operations Managers	Facilities Director	E&C Executive Director	Contracts & Procure. Director	HR\LR Executive Director	Internal Audit Manager	Safety & Security Ex. Director
Goals & objectives	Α	С	С	С	С	С	С	С	С	С	С	С	-	R
ASP control & update	Α	С	С	C	C	С	C	С	C	С	С	С		R
Hazard Management Process	1	С	R	R	R	R	R	R	R	R	R	-		Α
System Modifications	Α	С	R	R	R	R	R	R	R	R	1	3	+	С
Safety Certification	-	C	R	R	2		R	-	R	R	-	-	+	Α
Safety Data & Acquisition	Α	С	R	R	R	R	R	R	R	-	12	-	-	R
Accident Notification, Investigation, & Reporting	Α	С	R	R	R	R	R	R	R	R	-	-	-	R
Emergency Management	Α	С	C	U	C	С	C	C	С	С	1	of.		R
Internal Safety Audit Process	Α	С	С	С	С	С	C	С	С	С	С		R	R
Rules Compliance	Α	С	R	R	R	R	R	R	R			-	-	С
Facilities & Equipment Inspection	-	Α	b	R	-	R	R	+	R	С	F	7		С
Audits & Inspections	Α	С	R	R	R	R	R	R	R	С			R	R
Training & Certification Program	Α	С	R	R	R	R	R	R	R		-	С	4	R
Configuration Management	Α	С	R	R	R	R	R	R	R	R	1	,	-	С
Local, State & Federal Requirements	Α	С	R	R	R	R	R	R	R	R	1	R	-1	С
Hazardous Materials	-	R	-	R	-	R	R	-	R	1	1	-	-	Α
D & A Program	-	Α	R	R	R	R	R	R	R	-	R	R	-	R
Procurement	17	R	R	R	R	R	R	R	R	R	Α	-	2007/2	С
Hours of Service	Α	С	R	R	R	R	R	R	1		1	1	- 2	С

3.4 Safety Policies

A series of policies have been developed to guide the safe operation of TriMet, not all of which are described within the ASP. A full listing of the policies is provided on TriNet, the District's intranet site, under the following Divisions' web pages:

Safety Department:

TriMet Document ID: SAF-001

Revision: 4

Revision Date: 1 July 2023



Page 23 of 143

- Polices, SOPs, & Programs
- Workplace Safety Committees
- Drug & Alcohol Program
- Labor Relations & Human Resources:
 - HR Manual: Safety & Security
- Emergency Management:
 - Facility Emergency Procedures by Location
 - Emergency Operations Plan
 - Security & Emergency Preparedness Plan
- Design, Construction, & Planning:
 - Manuals, Forms, Training Bulletins & Training Resources: Construction Safety Manuals and Forms
- Maintenance Operations:
 - Bus Maintenance: Safety
 - Facilities Management: SOPs & General Policies
 - Maintenance of Way: Competency Management System
 - Rail Equipment Maintenance: Incident Manual
 - West Side Express: System Safety Program Plan
- Transportation Operations:
 - Standard Operating Procedures, Checklists, Rail Rule Book

3.5 TriMet Safety and Security-Related Committees

TriMet departments maintain a variety of safety- and security-related committees that may be composed by function or location, depending on scope and focus. These include:

- Transit Change Review Committee
- Fire/Life Safety and Security Committee
- Infrastructure Investment and Jobs Act Safety Committee
- Workplace Safety Committees

TriMet Document ID: SAF-001

Revision: 4

Revision Date: 1 July 2023



Page 24 of 143

- Safety and Security Committee
- Security Continual Improvement Team
- Rail Operations Review Committee
- Vehicle Accident Review and Appeals Board
- Other Continual Improvement Teams

3.5.1 Transit Change Review Committee (TCRC)

The Transit Change and Review Committee (TCRC) is the formal committee established to formalize the process and document safety management of change within TriMet. This committee is tasked with review (for consideration and communication) and/or approving changes that may have an impact on TriMet's safety and security performance(s). This committee is designed to evaluate and mitigate the impact that changes may have on the people, procedures, equipment, vehicles, and environment of the system affected by the change. Safety and security concerns should be addressed and mitigated prior to the initiation of the change.

The committee will also evaluate recommendations and findings from observations of the system; is the approving committee for final Hazard Risk Index rating after mitigations have been made at the local level for any hazards considered above Level 2 in the Hazard Risk Index (see section 4.2.3.) Additionally, management reviews trends, monitors Key Performance Indicators (KPIs) and drives their respective departmental safety issues in partnership with the SSE Division.

TCRC evaluates the effectiveness of departments' safety policies, programs, procedures, and activities through the review of safety reviews or audits, event investigations, and safety-related statistics Major safety or security events include any that has potential for significant liability to TriMet, results in lengthy or unusual disruption of transit service, results in death or serious injuries to persons on TriMet premises or vehicles, or has potential for high public/media interest or controversy.

The committee is made up of voting members from every division in the organization and is well-established as a means of effectively communicating and/or notifying members of operational, procedural or mechanical changes within the system.

Members include the SSE Executive Director (Chair) or designee; the Director of Facilities Management; Director(s) Bus and Rail Transportation, Director Maintenance of Way, Director(s) Bus and Rail Equipment Maintenance; Field Operations Manager; System Engineering Manager and the SSE. All members participate in the evaluation of changes and must reach consensus. Technical experts may attend committee meetings to clarify proposed changes. ODOT, as the designated safety oversight agency, is an ex officio member of TCRC.

TriMet Document ID: SAF-001

Revision: 4

Revision Date: 1 July 2023



Page 25 of 143

More information about the scope of TCRC, and its associated activities, membership, and communications is available in its Charter, which can be found on TriNet.

3.5.2 Fire/Life Safety and Security Committee

The purpose of the committee is to identify and work through issues related to new rail extensions; a committee is formed for each new start. The committee develops lists of potential issues related to the project and identifies mitigations and solutions to those problems or issues.

The committee is comprised of stakeholders affected by the project, as well as assisted by members of the TriMet Engineering and Construction team assigned to various segments of the alignment. These stakeholders may include representatives from the City of Portland, Sheriff's Office, Fire & Rescue, TriMet Transit Police, TriMet Operations Support, TriMet Field Operations, TriMet Maintenance of Way, TriMet Rail Equipment Maintenance, TriMet Facilities Maintenance, TriMet Community Relations, TriMet Bus Transportation, and/or TriMet Rail Transportation.

3.5.3 Infrastructure Investment and Jobs Act Safety Committee (IIJASC)

The IIJASC is established, compliant with 49 U.S.C. §5329 (d) and is composed of equal representation of frontline employees and management, that is responsible for identifying, recommending, and analyzing the effectiveness of risk-based mitigations or strategies to reduce consequences identified in the agencies' safety risk assessment. This IIJASC uses strategies to minimize the exposure of public, personnel, and property to hazards and unsafe conditions, including following Oregon Health Authority guidance to minimize exposure to infectious disease. The IIJASC approves updates to the ASP. The IIJASC functions as a Workplace Safety Committee and will follow the Workplace Safety Committee Program requirements.

3.5.4 Workplace Safety Committees (WSC)

In accordance with Oregon Administrative Rule 437-001-0765, TriMet maintains Workplace Safety Committees (WSCs) organized by location or function. The purpose of these committees is to bring management, employees, and SMEs together to evaluate and communicate hazards and safety concerns to ensure that the District maintains a safe and healthful workplace. The WSCs work directly with their respective management teams and the IIJASC to identify:

- Risk-based mitigations or strategies necessary to reduce the likelihood and severity of consequences
- Mitigations or strategies that may be ineffective, inappropriate, or were not implemented as intended; and

TriMet Document ID: SAF-001

Revision: 4

Revision Date: 1 July 2023



Page 26 of 143

• Safety deficiencies for purposes of continual improvement

TriMet employees can bring safety items to the attention of a committee member, attend a WSC meeting, or submit a RSA via TriNet.

Committees have the option of handling action items within the committee and affected departments, in accordance with the Hazard Rating Index resulting risk decision levels, or escalating them to the Safety Department for assistance and input. This can be done through the RSA process. See section 9.1 for additional scope and information.

3.5.5 Safety and Security Committee

The Safety and Security Committee assists in the detection and elimination of unsafe conditions and work practices that may lead to accidents and injuries to the public as well as TriMet employees.

A committee is created for each new rail extension. Members of the committee include the Project Manager, Operations Support, Rail Transportation, Safety Department and Maintenance of Way. External stakeholder agencies may be invited to participate as needed.

The committee reviews the design, works with the Project Manager to identify and eliminate hazards, and must approve the design. More information about these committees, including scope, activities, membership and communications is available on TriNet.

3.5.6 Security Continuous Improvement Team (SCIT)

This committee is comprised of personnel from ATU, Operations Command Center (OCC), Field Operations, Legal Services, Safety & Security, and includes revenue vehicle operators to review statistical information and events regarding assaults and other security issues; and research, assess, and make recommendations about policies, procedures, infrastructure, and technology designed to reduce assaults on transit workers.

3.5.7 Rail Operations Review Committee (ROR)

TriMet Document ID: SAF-001

Revision: 4

Revision Date: 1 July 2023



Page 27 of 143

The Rail Operations Review (ROR) Committee is a sub-committee of TCRC and is responsible for the development of new rules and procedures as well as changes to existing operating practices. ROR ensures processes comply with federal, state and local regulations.

The objectives of ROR are to:

- Develop and maintain the process for approval and implementation of changes for all rail operating rules, Standard Operating Procedures (SOPs) and related documents.
- Review safety data trends (including reports of incidents, accidents, and close calls) and identify procedural gaps in rules, SOPs, and related documents.
- Review proposed changes to rail operations rules for effects on other existing rail operations rules, SOPs, and related documents to ensure regulatory compliance.
- Identify requirements for the change management and implementation process including communication, distribution plans, documentation of the process, training coordination and document management and storage.
- Develop and ensure compliance with an established standard that governs the definitions, formats, and specific roles of all rules, SOPs, and related documents.
- Lead regular and periodic comprehensive reviews of all SOPs, rules, and related documents resulting in the publication of an updated document to include Rail Operating Rulebooks.



TriMet Document ID: SAF-001 Revision: 4

3.5.8 Vehicle Accident Review and Appeals Board

The district supports activities that help identify opportunities for continual improvement, which is the foundation for forming these boards. Their purpose is to critically evaluate vehicle-related events and decide whether the employee-operator could have prevented occurrence or mitigated the resulting severity by use of defensive driving strategies and techniques. These boards are made up of frontline operators, Transportation management, Risk Management, and the Safety Department.

Third step appeals are performed by an independent third party. This is done to assure these processes meet the intent of published guidelines on prevention of incidents and accidents of TriMet buses and light rail vehicles. These boards operate as an independent process and focus solely on preventability.

There are two accident review boards that are divided by mode and follow guidelines published by the National Safety Council on accident preventability.

- Events involving over-the-road vehicles (e.g. buses, service trucks and passenger vehicles) are subject to review by the Bus Accident Review Board.
- Events involving vehicles that operate on the light rail system are subject to review by the Rail Incident Review Board. Affected employees do not participate in the review boards processes nor are the boards aware of the identities of the affected employees.

Employees who receive a determination of preventable accident may elect to appeal the review board's decision to a separate board. There are two appeals boards, which reflect the same division by mode as the review boards. The affected employees actively participate in the appeal and are encouraged to provide additional relevant materials supporting their knowledge and understanding of the event.

Employees whose determination of preventable accident is upheld by an appeals board may elect to appeal the decision to an external reviewer whose decision is final. More information about these boards is available by going to the accident review and appeals policy and operations manual.

TriMet Document ID: SAF-001

Revision: 4



4.0 SMS Component II – Safety Risk Management

Safety Risk Management (SRM) is a formalized, proactive approach for driving TriMet's continuous safety efforts. SRM provides structural elements, guides, and program development necessary to ensure hazardous conditions are identified, risk ranked, and mitigated to an acceptable level throughout TriMet's operations.

Identification of hazards is a continuous effort performed across all operational areas. Evaluating hazards and incorporating mitigations reduce the overall risk to TriMet and improve the district's ability to provide quality service throughout the communities we serve. Moreover, SRM

provides a framework to ensure that once a change is made, it is tracked and improved throughout its lifecycle.



SRM does not mean the elimination of all safety risks. For example, a rail system with at-grade highway-rail or pedestrian grade crossings cannot eliminate the safety risk at those crossings. Similarly, a bus system cannot eliminate the safety risk involved with roadway intersections. However, using the SRM process, hazards to persons or property may be minimized to an acceptable level through various controls. Once identified and reported, the hazard is evaluated and mitigated by implementing design changes; installing safety or warning devices; signage; or changing work practices to achieve a level of safety practicable with the agency's resources.

The strategies for implementing controls are dependent on whether an identified hazard and its associated safety risk pertains to the operational, design, construction, or renovation phase of the TriMet system.

A foundational element of SMS is risk ownership, meaning that each department owns the hazards associated with its operations and actively manages efforts to address and control those hazards. To ensure effective risk management, TriMet will maintain a hazard log with risk rankings.

4.1 Hazard Identification

The first step in the SRM process is to identify hazards within our system.

This process establishes methods to identify hazards and possible consequences, allowing them to be addressed before they escalate into events. It also provides a foundation for the mitigation activities that follow.

TriMet Document ID: SAF-001

Revision: 4

Revision Date: 1 July 2023



Page 30 of 143

At TriMet our objective is to foster a culture in which employees are comfortable bringing safety concerns to the attention of management. We recognize that our employees are the most familiar with the details of their jobs and their work environments, which makes their input crucial to maintaining safety in the workplace.

To ensure that safety concerns are reported freely, and without prejudice, an anonymous reporting system has been developed. TriMet's online employee reporting system provides employees and contractors a mechanism to report concerns to senior management without reprisal. These could include unsafe working conditions, close-calls, unsafe events, hazards, and policies or procedures that are not working as intended. The employee reporting system also provides the option to report anonymously. The system supports routing issues to safety committees and management teams for input, documenting responses, tracking, and trending hazards, and providing written response to the submitter.

Employees and contractors are obligated to report an unsafe act or condition and will receive a clear answer with a corrective action plan, if appropriate. Obligatory communication through Operations Control Center, or other policies or procedures, may result in disciplinary action according to the discipline matrix established by Transportation or Maintenance departments. Offering correction or training is not considered retaliation. Similarly, close calls – events that could have resulted in an injury but did not, like narrowly avoiding a collision – are also an important part of hazard identification.

There are several ways employees can report safety concerns:

- Directly to their management team.
- Through the Workplace Safety Committee Representatives
- Through the Operations Command Center (OCC)
- Using the online, electronic reporting system
- Directly to the Safety Department

After a hazard is reported, the responsible department investigates, evaluates the results, approves mitigations, monitors effectiveness, and completes the record. The SSE Division is a resource to the responsible department and reports hazards to SSOA that fall under its oversight.

TriMet has the following hazard identification methods in place, which are further described in the *reference section.*

TriMet Document ID: SAF-001

Revision: 4

Revision Date: 1 July 2023



Page **31** of **143**

Table 2: Hazard Identification Sources

Formal Hazard Identification Sources	Additional Data Sources
Job Hazard Analyses (JHA)	Employee observations
Preliminary Hazard Analyses (PHA)	Requests for Safety Assessment (RSA)
Fault Tree Analyses	Inspection results
Failure Modes, Effects, and Criticality Analyses	Internal safety investigations
(FMECA) Security Analysis (SA) and Threat and Vulnerability Assessment (TVA)	Accident and incident reports
	Compliance programs
Operational and Support Hazard Assessment (O&SHA)	Committee reviews
Subsystem Hazard Analysis (SSHA)	Maintenance Reports
Software Safety Analysis (SSA)	Reports from drills, exercises, and emergency response to events Industry data and Governmental sources (FTA, NTSB, oversight agency)
	Customer and public feedback or complaints

Training employees on hazard identification techniques, risk-ranking training, and using comprehensive data sources increases the likelihood that hazards can be adequately defined and evaluated. This, in turn, enables management to better plan and direct resources and to address hazards and ensure continual improvement.

4.1.1 Hazard Tracking

While tools exist to quantitatively evaluate risk, the risk assessment methodology is often based on a qualitative calculation of subjective judgments used to determine the risk associated with each hazard. Potential hazards identified through the risk assessment process are classified for impact (i.e., severity) and likelihood (i.e., probability). Impact categories provide a qualitative measure of the most reasonably credible outcome that might result from an event.

TriMet Document ID: SAF-001

Revision: 4



Hazards that require risk mitigation to bring them to acceptable levels are tracked in a hazard log. *Reference section* provides an example of a typical hazard log format utilized by TriMet. The hazard log is divided into four general sections:

- 1. Hazard Tracking Information
- 2. Initial Findings
- 3. Recommendations
- 4. Resolutions

4.2 Safety Risk Assessment

Once a hazard has been identified, the next step is to determine the safety risk level associated with the hazard and determine if formal hazard analysis and tracking is warranted. This process defines what will be analyzed and who will do the analysis; examines each identified hazard and determines the conditions under which that hazard exists; and provides clarity for the evaluation of safety risk. Management teams can address the hazards and risks themselves or forward the issues to senior management in some cases.

4.2.1 Hazard Categorization

Hazards identified through formal processes, such as project hazard assessments; operating system investigation that have resulted in, or have the potential to result in injury, fatality, or system loss; internal safety reviews, audits, inspections, or observations; or other methods are categorized through a formal classification system.

The hazard categorization system is used to determine the acceptability of assuming a risk associated with a hazard, the necessity of implementing mitigation measures to eliminate or reduce the hazard to an acceptable level of risk, and the level of escalation. If a hazard determination is found to be Level 1 or Level 2, according to the Hazard Risk Index (see section 4.2.3), a state-required Corrective Action Plan (CAP) would thereby be initiated by the affected department. Hazards determined to be Level 3 will be escalated to TCRC. Hazards determined to be Level 4 should include SSE staff during resolution. Hazards determined to be Level 5 should be resolved at the local functional or project level.

TriMet Document ID: SAF-001

Revision: 4

Revision Date: 1 July 2023



Page 33 of 143

All identified hazards must be tracked with initial rating, actions for mitigation, and residual rating. Instruction can be found in the Workplace Safety Committee Program document, under section 5.0 Hazard Identification Reporting, Tracking, and Analysis.

Hazard categorization involves classification of the hazard in terms of severity and probability. The United States Department of Defense's Standard Practice for System Safety, MIL-STD-882E, establishes system safety guidelines for determining hazard severity and probability. TriMet has adapted the Risk Assessment and Hazard Risk Index matrices for use in its hazard categorization process, detailed in section 4.2.3.

4.2.2 Risk Tolerability Decision-Making Process

Hazard categorization is often a subjective determination; however, using historical data and root-cause analysis, an objective determination may be derived; leading to enhanced risk mitigation strategy. The risk mitigation strategy must incorporate the most credible outcome that could result if no action is taken.

Hazards and associated risk are rated in terms of their effect on TriMet customers, employees, the public, and the operating system. Not all identified hazards will require documented mitigation strategies and formal hazard analysis. Many identified hazards will be resolved at the user level or first level of management. Formal hazard management activities will be reserved for those hazards (and associated risks) which rise to the level of TriMet's requirement to manage and control these conditions. These thresholds are further detailed in the following sections.

The probability that a hazard will occur during the planned life expectancy of the system element is described qualitatively, in potential occurrences per unit of time, events, population, items, or activity. A qualitative hazard probability is derived from research, analysis, and evaluation of safety data from the operating experience of TriMet or historical safety data from similar systems.

4.2.3 Hazard Risk Index

Together, the hazard severity and probability properties measure a hazard's magnitude and priority for applying the control measures. Hazards are then examined, qualified, addressed, and resolved based on the severity of a potential outcome and the likelihood that such an outcome will occur. The value derived by considering a hazard's severity and probability is the Hazard Risk Index. The resulting risk index is a measure of the acceptability or undesirability of the hazard and is applied to the Risk Assessment Index.

TriMet Document ID: SAF-001

Revision: 4

Revision Date: 1 July 2023



Page **34** of **143**

Safety-critical hazards that have been identified must be controlled or eliminated so that the hazard does not continue to pose a danger. The controls may be done in a temporary manner until a long-term mitigation has been implemented. Dependent on the risk ranking of the hazards' likelihood and severity, a multi-departmental team may be established to analyze and control these risks/hazards.

The teams may include the following personnel:

- Subject matter experts (SMEs) for the system
- Front-line personnel and Assistant Managers
- All levels of labor.
- SSOA participation (encouraged)
- Safety staff (as technical support)

The following matrices identify the Hazard Risk Index based upon hazard category and probability and the criteria for defining further action based upon that index.



TriMet Document ID: SAF-001 Revision: 4

Table 4: Hazard Severity Rating System

SEVERITY*	CHARACTERISTICS							
	People	Equipment / Services	Financial	Reputational				
Catastrophic 1	Several deathsNumerous severe injuries	Total loss of equipment or system interruption requiring months to repair	Estimated loss In excess \$5 million	 Ongoing media coverage Irreparable reputational damage Government intervention Duration weeks to months 				
Critical 2	One deathSeveral severely injured	Significant loss of equipment or system interruption requiring weeks to repair	Estimated loss in range \$500,000 to \$4.9 million	 Prolonged media campaign Serious reputational damage Sustained government involvement Duration days to weeks 				
Moderate 3	Severe injuriesNumerous minor injuries	Some loss of equipment or system interruption requiring seven or fewer days to repair	Estimated loss in range \$50,000 to \$499,000	 Adverse media coverage Reputational damage Government involvement Duration days 				
Minor 4	Severe injuryMultiple minor injuries	Some loss of equipment, no system interruptions, less than 24 hours to repair	Estimated loss in range \$1,000 to \$49,000	Local media coverage Some reputational damage				
Minimal 5	Minor injuriesNo injuries	Minor damage to equipment, no system interruptions, no immediate repair needed	Estimated lossless than \$1,000	 No adverse media coverage No reputational damage 				

*Hazard severity is a subjective measure of the worst credible mishap resulting from personnel error, environmental conditions, design inadequacies, and/or procedural efficiencies for system, subsystem, or component failure or malfunction.

TriMet Document ID: SAF-001

Revision: 4

Revision Date: 1 July 2023



Page **36** of **143**

Table 5: Hazard Probability Rating System

PROBABILITY LEVEL	Specific Individual Item	Fleet or Inventory	Frequency*	
Frequent	Likely to occur frequently in the life of an item	Continuously experienced	≥36 / year (approximately weekly)	
A				
Probable	Will occur often in the life of an item	Will occur regularly	>12 <36 / year (1 to 3 per month)	
В				
Likely	Will occur several times in the life of an item	Will occur several times	>1 to ≤ 11 / year	
С				
Occasional	Unlikely, but possible to occur in the life of an item			
D				
Remote E	So unlikely it can be assumed occurrence may not be experienced	Possible to occur in the life of the system	occur in the life of the May occur within a 5 year period	
Improbable F		It can be assumed it will not occur	Unlikely to occur within a 10 year period*	

^{*}The likelihood that hazards will be experienced can be estimated in potential occurrences based on a unit of time (such as revenue miles, boardings, or other activity) or based on the credible frequency of events based on the reasonable life of the item.

TriMet Document ID: SAF-001

Revision: 4

Revision Date: 1 July 2023



Page **37** of **143**

Figure 6: Hazard Risk Index Rating System

HAZARD RISK INDEX									
Frequency of Occurrence Severity Category									
	1 Catastrophic	1 Catastrophic 2 Critical 3 Moderate		4 N	4 Minor		5 Minimal		
(A) Frequent	1A	1A 2A		3A		4A		5A	
(B) Probable	1B	2B		3B		4B		5B	
(C) Likely	1C	2C		3C		4C		5C	
(D) Occasional	1D	1D 2D		3D		4D		5D	
(E) Remote	1E	2E		3E		4E		5E	
(F) Improbable	1F 2F			3F		4F		5F	
Level 1: Hazard is	LEVE			LEVEL 3:	LEVEL 4:			LEVEL 5:	
Hazard is Unacceptable, activity must be halted until hazard mitigated to a Leve or lower	mitigation priority, activi	rity should be il reviewed, ked in Hazard viewed by		tigation is high ority, must be cked in Hazard & submitted to IC for review & input	requ subn De	Mitigation is required, must be submitted to Safety Department for review & input		Mitigation is required to be evaluated and addressed at the local functional or project level	
Risk Decision					ŀ	IRI Rat	ings		
Level 1: Unacceptable		1A, 1B, 1C	2A, 2B						
Level 2: Undesirable		1D	2C	3A, 3I	3				
	Level 3: TCRC Review Required		1E	2D, 2E	3C, 3I	4A, 4B			
	Level 4: Safety De	Level 4: Safety Department Review Required		1F		3E	4C, 4D, 4E	5A	
	Level 5: Local review required by responsible party			2F	3F	4F	5B, 5C, 5D, 5E, 5F		



TriMet Document ID: SAF-001

Revision: 4

4.2.4 Risk Tolerability Non-Consensus Procedures

The primary method for hazard evaluation of new or revised processes will be through safety committee meetings. Subject Matter Experts from relevant departments will be involved in these meetings. Meeting minutes will be updated with the potential hazard, HRI rating, and recommended action plan or mitigation. The corporate hazard log housed in the agency Safety Management Information System (SMIS) will be updated if the hazard reaches the thresholds established in section 4.3.3, and as information is gathered from incident reports and as implementation of mitigation efforts or other changes occur.

As part of TriMet's ASP Implementation Plan, TriMet staff will establish an escalation process in each department, which will identify requirements to notify the TCRC of potentially high-severity, high-probability or serious and systemic hazards. This process will be managed through the Safety Committees; requiring department management to present known issues and their respective potential hazards, with appropriate documentation. TCRC will determine whether to address the hazard or refer it to the affected department(s). If the hazard is found to be anything that rises above the levels that can be addressed at the local level or with input from the Safety department as Subject Matter Experts (SMEs), it thereby must be elevated to the TCRC or Executive Team, depending on Level. If the hazard is found to be of an Immediate Danger to Life and Health (IDLH condition,) the work shall cease and an assessment required prior to resuming normal operations.

4.3 Safety Risk Mitigation

Safety Risk Mitigation is the methodology to "manage" safety risk. Safety performance targets are achieved through a continuous improvement process consisting of initial, ongoing, and revised mitigations.

Procedures to reduce risk to the lowest acceptable levels shall follow the hierarchy of control:

- Action Plans for minimal risk incidents/close calls (Level 5) may be facilitated at the local functional or project level, such as a workplace safety committee or project team, in joint effort with District management.
- Minor or Level 4 risks may be facilitated at the local functional or project level, with input and guidance from SSE staff.
- Moderate, or Level 3 risks may be mitigated immediately by the local functional or project level, but the mitigation must be reviewed at TCRC for approval of the final mitigation or further recommendation.

TriMet Document ID: SAF-001

Revision: 4

Revision Date: 1 July 2023



Page 39 of 143

- Moderate, critical, and catastrophic incidents/close calls, Level 2 or Level 1, require formal Corrective Action Plans (Caps) developed through TCRC in partnership with the SSOA to mitigate the risk to as low as reasonably practicable (ALARP).
- TriMet will track through completion and close a CAP upon the SSOA's verification.
- See section 5.2 for more details on Corrective Action Plans and process.

4.3.1 Procedures to Reduce Risk Levels

TriMet's safety committees are the principal bodies for identifying, assessing and facilitating resolutions of identified hazards within the TriMet operating system. The procedures to reduce risk levels begin with identifying, assessing, ranking, and documenting hazards. Safety risks related to Engineering and Construction (such as rail extensions, equipment procurements, and system renovations and upgrades) are reviewed and resolved by the safety and security committee established for each capital project.

In accordance with the District's Safety Plan, safety risks that are ranked Level 3 are escalated to the TCRC for consideration and review. The TCRC ensures district-wide participation in developing mitigation options for consideration. The TCRC may also review information presented that may be categorized as Level 4 or Level 5, but which the affected Department requests additional support or evaluation from TCRC. Additionally, Executive Management Leadership Team may delegate Level 2 hazards be addressed through TCRC. The TCRC may request additional Subject Matter Experts (SME's) to complete a formal hazard analysis assessing the level of assumed risk(s) or likelihood of occurrence.

Risks categorized as:

- **Level 1** must be addressed immediately to ensure the hierarchy of controls is considered and mitigations are implemented by the responsible party. The work should cease until the hazard can be mitigated to a Level 2 or lower.
- Level 2 must be mitigated immediately, the activity should cease until mitigations are put in place and reviewed by the Executive Team. Guidance is given by the Executive Management Leadership Team to approve mitigations put in place, and assign a final Hazard Risk Index rating.
- Level 3 must be referred to TCRC. The hazard should be mitigated immediately with a stop-gap to prevent the hazard, and work on the final mitigation should begin. TCRC must provide acceptance of the recommended final mitigation, and assign a residual HRI rating. TCRC may provide direction for resolution, which might include approval, or referring an issue back for further mitigation efforts. The final action taken will be presented at the next available TCRC meeting. All hazard mitigation and ratings will be reflected in the minutes.

TriMet Document ID: SAF-001

Revision: 4



- **Level 4** must be mitigated in partnership with an SME from SSE. The mitigation must result in approval from SSE, or require further mitigation efforts.
- Level 5 may be addressed at the local functional or project level. Mitigation efforts should be captured in the minutes of the representative committee, such as the Workplace Safety Committee.

4.3.2 Procedures to Reduce Risk Levels

TriMet's safety committees are the principal bodies for identifying, assessing, and facilitating resolutions of identified hazards within the TriMet operating system. The procedures to reduce risk levels begin with logging, assessing and ranking hazards. Safety risks related to Engineering and Construction (such as rail extensions, equipment procurements, and system renovations and upgrades) are reviewed and resolved by the safety and security committee established for each capital project.

In accordance with the District's Safety Plan, safety risks that are ranked Unacceptable are escalated to the TCRC for consideration and review. The TCRC ensures district-wide participation in developing mitigation options for consideration. The TCRC may also review information presented that may be categorized as Acceptable with TCRC Review and Undesirable. The TCRC may request additional Subject Matter Experts (SME's) to complete a formal hazard analysis assessing the level of assumed risk(s) or likelihood of occurrence.

Risks categorized as:

- Level 1 Unacceptable must be addressed immediately to ensure the hierarchy of controls is considered and mitigations are implemented by the responsible party.
- Level 2 Undesirable, must be referred to the Leadership Team. The Leadership Team will
 provide direction for resolution, which might include approval, or referring an issue back for
 further mitigation efforts. The final action taken will be presented at the next available
 TCRC meeting and reflected in the minutes.
- Level 3 must result in approval from TCRC or require further mitigation efforts.

TriMet Document ID: SAF-001

Revision: 4

Revision Date: 1 July 2023



Page 41 of 143

Table 7: Strategies to Mitigate Safety Risks

	Hierarchy of Controls					
1.	Elimination or Minimization of the Hazard	Design for Minimum Risk: If possible, the hazard will be eliminated through a design change. If an identified hazard cannot be eliminated, the hazard will be reduced to an acceptable level, as defined by the risk assessment criteria, through design selection.				
		Incorporate Safety Devices: If identified hazards cannot be eliminated or their associated risk adequately reduced through design selection, that risk is reduced to an acceptable level using fixed, automatic, or other protective safety design features or devices.				
		Provide Warning Devices: When neither design nor safety devices can effectively eliminate identified hazards or adequately reduce associated risk, warning devices are used to detect the condition and to produce a timely audible or visual signal to alert personnel. Warning signals and their application are designed to minimize the probability of incorrect personnel reaction and standardized within like systems.				
2.	Use of Administrative Controls	Develop Procedures and Training: Where it is impractical to eliminate hazards through design selection or adequately reduce the associated risk with safety and warning devices, procedures and training are used. However, without specific direction from TriMet Executive Management, no warning, caution, or other form of written advisory may be used as the only risk-reduction method for Category 1 or 2 hazards. Procedures may include the use of personal protective equipment. Tasks and activities that are determined to be critical require certification of personnel proficiency.				
3.	Use of Personal Protective Equipment	If the hazard cannot be eliminated or adequately controlled with administrative controls, personal protective equipment may be needed. Training on the proper use of the equipment is required prior to employees being placed in an environment requiring such equipment.				

4.3.3 Evaluation of Current Mitigations

Following the safety risk assessment, TriMet will identify mitigations or strategies that may be necessary to protect our employees, customers, and the public. Examples of risk mitigations include revising the system design, modifying operational procedures, or establishing contingency arrangements. Once a potential mitigation is determined, TriMet will need to evaluate the potential effectiveness of that mitigation. Not all mitigations have the same potential for reducing the risk from

TriMet Document ID: SAF-001

Revision: 4



hazard. The effectiveness of each specific alternative needs to be evaluated before a decision can be made. Safety and departmental SMEs must collaborate in this evaluation process.

4.3.4 Risk Mitigation Implementation and Tracking

Hazards and their respective initial HRI rating, action taken for mitigation, and residual rating with mitigations in place are tracked, either through the minutes for the local function or project committee, such as the Workplace Safety Committee for those rated at Level 5, or through the corporate Hazard Log for those rated Levels 1, 2, or 3, and 4. TCRC, the TriMet Safety Committees, and Engineering and Construction Task Forces maintain logs through the Safety Management Information System (SMIS) that detail resolution activities to date and the status of the hazard—open or closed.

The "Final Hazard Rating" indicates the accepted risk levels based on implementing the hazard resolution activities or the resolution that TriMet implemented. This is often defined as the "residual risk." Often times the implemented mitigation measures may not be as comprehensive as those initially recommended, but result in a risk profile that is acceptable to District management. The Hazard Log (see example in the *reference section*) tracks the status of identified hazards, from Initial Finding through Recommendations and Resolutions.

Additional information about safety committees can be found in the *reference section*.

Ideally, hazards are mitigated as swiftly as possible, and at the lowest level of control as possible, depending on HRI rating and how broadly applicable the potential hazard is to various departments and functions within the district.

In addition to real or potential hazards rating as Level 1-5 to inform need for escalation; any identified hazard rated as Level 1-3, or meeting one or more of the following thresholds must be tracked on the corporate log:

- Hazards that take more days to mitigate than are scheduled between monthly WSC meetings.
- Hazards with mitigation that will require project coordination with multiple internal stakeholders, using workflows that have not been established.
- Mitigation of the hazard includes identifying new processes.
- Mitigations that do not have budget, or that budget for mitigation exceeds \$50,000.
- Hazard is reportable to an outside agency (FTA, FRA, and OSHA.)
- The hazard is identified through an external audit or inspection.
- The hazard is identified by SSE staff and cannot be mitigated on the spot.

9

TriMet Document ID: SAF-001

Revision: 4

4.3.5 Safety Risk Mitigation Ownership

Despite all these efforts, unless a hazard is eliminated, the risks still exist. All risks must be properly documented and continually evaluated. Departmental managers are responsible for the implementation and tracking of mitigation strategies for their department. SSE Division personnel are responsible for monitoring the effectiveness of mitigation strategies through periodic checks done under the direction of Safety Assurance. Everyone within TriMet who interacts with risk mitigation strategies must have ownership.

4.4 Safety Data Acquisition and Analysis

4.4.1 Data Acquisition Process

The SSE Division is responsible for assuring the collection, maintenance, analysis and reporting of safety data, achievements, and problems. The purpose of this activity is to determine the status and trends of safety conditions and to monitor performance towards the established safety goal and objectives.

This activity is accomplished through the following steps:

- Define information requirements and sources.
- Collect pertinent data from TriMet Departments.
- Monitor safety conditions and performance.
- Analyze safety related data-system failures, accident statistics and accident trends.
- Report safety performance, achievements and problems to the Accountable Executive, Executive Directors, Directors and other TriMet managers.

4.4.2 Data Reporting to Safety Function

The SSE Division provides guidance and oversight for District divisions, as they collect and review data to monitor the safety performance of TriMet operations.

Examples of data may include:

TriMet Document ID: SAF-001

Revision: 4

Revision Date: 1 July 2023



Page 44 of 143

- Injuries to passengers, TriMet personnel and the public
- Potentially hazardous equipment failures
- Design inadequacies
- Rules and procedure violations

Applicable safety performance reports are submitted to Oregon SSOA, TCRC and the Accountable Executive on a periodic basis. These reports contain injury from accidents and incidents data pertaining to customers, TriMet personnel and the public.

Information regarding accidents, incidents, occurrences, close calls, hazardous conditions and TriMet operations are obtained from several different reporting mechanisms. These include, but are not limited to, the items listed in Table 5; this data becomes the basis for the safety dashboards that are available to employees. Similarly, through the implementation of its Transit Asset Management (TAM) Plan, required under 49 C.F.R. Part 625, TriMet Operations should report the results of its condition assessments while performing safety risk management activities. The results of the condition assessments and subsequent SMS analysis will inform TriMet's TAM Plan elements, specifically investment priorities. The Accountable Executive has the ultimate responsibility for decision-making throughout this data reporting process.



Revision: 4



Table 8: Description of Sources

Sources that	Provide Input to Accidents, Incidents and Hazardous Conditions			
Occupational Injury/Illness Reports	Injury/Illness Report any time a staff member reports a job- related injury or illness. This standard report is completed online and submitted to the SMIS database. These reports are reviewed daily by a member of the safety team. Issues are discussed at safety committee meetings and with management, as needed. Items requiring review may be placed on the agenda for TCRC. The process is outlined in SOP 052, "Reporting Employee Injuries".			
The Operations Command Center	The Operations Command Center (OCC) is the information collection center of TriMet. It is comprised of two groups: Dispatch and Control. Dispatch monitors and directs bus operations. Control monitors and directs rail operations. All radio communication to the field is made through the OCC. Information concerning day-to-day issues and operation is relayed from the field to the OCC; information meeting predetermined criteria is entered in the ACID database as it is received.			
Safety Management Information System Database	The Safety Management Information System Database is used to collect and maintain a wide variety of data at TriMet. Employee injuries, inspections, and corrective actions are entered into the system. Employees have access to SMIS to pull information for trend analysis. This information is used to: Make accident notifications to governing bodies. Send accident/incident information to management by email. Send security information to management by email. Make decisions about accountability for accidents. Supply maintenance information to maintenance shift Supervisors. Conduct trend analysis.			



Revision: 4



4.5 Coordination with Regulatory Authorities

Coordination of significant transit events are initiated by TriMet's Operations Command Center, verified, and submitted by designated Safety & Security Division staff by email to sso@odot.oregon.gov in accordance with the reporting thresholds listed below. The CSO (EDSS) (or designee) is the TriMet primary point-of-contact with all external agencies in the event an investigation is initiated by any of the external agencies and for providing updates and additional information as necessitated by the event.

All initial notifications will include the following information, and require notification within 2 hours of the occurrence of the event or when the event is identified as reportable:

- Brief description of the event.
- Internal control number assigned to the event.
- Casualties number of fatalities and/or injuries:
- Date, Time, Location of the event



TriMet Document ID: SAF-001 Revision: 4

Table 9: Notifications Procedures

NOTIFICATION PROCEDURES FOR EACH AGENCY

Notification to ODOT

ODOT is the designated state rail safety oversight agency for the State of Oregon. As such, TriMet will notify ODOT of any rail-related events that meet any of the following event criteria. Notifications are made by email or telephone. Security reporting thresholds are found in the TriMet Security Management Plan.

Rail-related Accident notifications to ODOT include:

- A fatality
- Serious Injury
- Collisions involving an RTV operating on rail resulting in fatality, serious injury, or substantial damage
- An evacuation for life safety reason
- · Derailment of an RTV at any location, any time, whatever the cause
- A collision between an RTV and another RTV
- Anytime FRA is notified of an accident as defined by 49 CFR 225.5

Within 72 hours after initial notification, a status report of the event is submitted to ODOT that contains the following information:

- · Hours of service records for the involved employee(s) covering a period no less than 72 hours preceding the event
- · Number of injuries and fatalities resulting from the event
- Causal and contributing factors, if determined or suspected (if not available, an update on the status of the ongoing investigation)
- Any additional related documentation

Notification to the National Transportation Safety Board (NTSB)

TriMet will notify the NTSB through the National Response Center (800-424-0201) within 2 hours of an accident involving any of the following events:

- · A passenger or employee fatality
- · Serious injury to two or more crew members or passengers requiring admission to a hospital
- The evacuation of a passenger train
- A fatality at a grade crossing

The NTSB will be notified within 4 hours of events involving:

- Damage estimated at \$150,000 or more in repairs (or current replacement costs) to the railroad or non-railroad property
- Damage of \$25,000 or more to a passenger train including railroad or non-railroad property

NTSB investigation of TriMet accidents are coordinated by the SSE Executive Director. CAPs that may result from investigations are entered into the SMIS for tracking to closure.



TriMet Document ID: SAF-001

Revision: 4

Notification to FTA

TriMet will notify the FTA within two hours by email (CMC-01@dot.gov) or telephone (202-366-1863) of any event involving:

- · A fatality occurring at the scene of within 30 days following the accident
- Collisions between an RTV and another RTV
- · Collisions involving an RTV operating on rail resulting in fatality, serious injury, or substantial damage
- Runaway train
- Evacuation for life safety reason due to fire, presence of smoke or noxious fumes, fuel leak, electrical hazard, bomb threat, suspicious item, or other hazard that constitutes a real or potential danger to any person
- · Derailment of an RTV at any location, any time, whatever the cause
- · A collision between an RTV and another RTV
- Anytime FRA is notified of an accident as defined by 49 CFR 225.5
- Serious injuries requiring hospitalization for more than 48 hours, commencing within seven days from the date that the injury was received, including:
 - o Fractures of any bone (except simple fractures of fingers, toes, and nose)
 - o Severe hemorrhages, nerve, muscle, or tendon damage
 - Those to any internal organ, or involving second or third degree burns, or any burns affecting more than five percent of the body surface

This requirement excludes serious injuries resulting from illness or other natural causes and criminal assaults that are not related to collisions with RTVs.

FTA will be provided with the following information:

- · Brief description of the event
- · Internal control number assigned to the event
- Casualties number of fatalities or serious injuries
- · Date, time, and location of the event

All investigations led by FTA are coordinated by the SSE Executive Director. CAPs that may result from the investigation are entered into the SMIS for tracking to closure.

Additionally, TriMet will notify the SSOA of occurrences that are identified in the SSO Program Standard, and updated by November 1st of each year. Occurrence notifications may include unauthorized movement into a work zone, intentional trespassing into a rail yard or facility, and damage to OCS/catenary that disrupts transit operations.

TriMet SSE is responsible for investigating all rail-related accidents and high-severity accidents pertaining to other departments. High severity accidents include but are not necessarily limited to fatalities, revenue vehicles that leave a surface designed for vehicular movement, widespread or extensive damage that causes major system loss. SSE may assign its staff or use a contractor to perform the investigation or adopt a report in part or whole of an investigation conducted by another department having subject matter expertise.





TriMet SOP 576 Event Investigation procedure provides guidelines for the investigation of occurrences, incidents, or accidents on the TriMet system.

5.0 SMS Component III – Safety Assurance

The Safety Assurance (SA) Portion of the Agency Safety Plan outlines how TriMet implements, measures and reviews processes to ensure that it remains in compliance with established standards. These processes and reports will provide evidence to TriMet leadership that the organization and system is functioning within an acceptable level of safety management. The internal safety reviews, audits, inspections, verifications, and compliance checks provide assurances that reviews are completed satisfactorily.

Safety Policy Safety Risk Management Safety Assurance Safety Promotion

5.1 Safety Assurance Process

TriMet ensures safety assurance through efforts in several core areas:

- Safety performance monitoring and measuring
- Internal safety reviews and audits
- External reviews and audits
- Facility and equipment inspections
- Maintenance audits and inspections
- Reporting and coordination with SSOA/ ODOT
- Change management
- Configuration management
- Safety System Certifications
- Procurement process
- Continual Improvement Programs
- Competency management system
- Field supervision observations

Safety Assurance includes internal safety reviews, evaluations, audits, and inspections, as well as data collection, tracking, and analysis. This chapter explains why safety assurance and evaluations are critical to the SMS.

Safety Risk Management and Safety Assurance are integrated to form a feedback loop supporting the safety management system. Under Safety Assurance, the following items are related to



TriMet Document ID: SAF-001

Revision: 4

Revision Date: 1 July 2023

Page **50** of **143**

monitoring compliance with, and sufficiency of, established procedures for operations and maintenance:

- Identification of all safety standards and requirements, both internal to the agency as well
 as in recognition of any SSOA or FTA safety standards and requirements that must be
 complied with and assessed for sufficiency.
- Activities for reviewing safety standards and requirements to ensure they are current, effective, and appropriate.
- Activities for conducting safety events to identify causal factors. Activities for compliance with operations and maintenance.
- Information collected for safety and risk monitoring in the District includes operations and maintenance (O&M) data, audit and accident investigation results, and training records and information. Depending on their nature, problems discovered during monitoring may be addressed immediately within Safety Assurance or referred to SRM for formal risk assessment and determination of controls or mitigations. In general, non- conformances are addressed within Safety Assurance and new hazards and problems are referred to SRM.

5.1.1 Safety Performance Monitoring and Measurement

SMS performance monitoring and measurement at TriMet involves ongoing collection of safety data metrics to ensure that key safety goals are achieved. Development of the Safety Assurance pillar or component will include further defining internal safety review (audit) cycles and criteria. TriMet departments or functional groups will conduct hazard identification activities and develop risk reduction efforts that include safety critical elements. Such processes and activities may be subject to evaluation and verification. Once defined, any findings of non-compliance will be subject to CAP development (see Section 5.2), implementation, and require verification of completion.

5.1.2 Internal Safety Review Program

The purpose of the internal safety review program is to inform management if programs and activities are meeting planned and published safety program requirements and if objectives are being met. Internal safety reviews (audits) are authorized by TriMet management to verify program compliance with requirements and policies. The process, maintained by SSE, is outlined in the Internal Safety Audit Process (ISAP) document, which is available on TriNet.

TriMet SSE or its contractor conducts scheduled or random system safety reviews (audits.) The Director of Safety is responsible for the audits to determine if TriMet's departments are performing specified safety functions. A minimum of five internal reviews will be conducted, covering selected

TriMet Document ID: SAF-001 Revision: 4



safety aspects of the light rail system to evaluate the implementation and execution of, and compliance with, the ASP and the Emergency Preparedness and Response Plan. In accordance with the SSO OAR, at least one of the reviews will cover rule compliance and one will cover configuration management. The remaining reviews will focus on the execution, implementation and effectiveness of the ASP or the Emergency Management Plan. Some flexibility will be allowed for safety risk management activities that TriMet determines will need additional follow up, based on implemented mitigations.

Oregon SSOA is notified of these reviews 30 days in advance and may elect to participate. Internal safety reviews that cannot be conducted by SSE, due to conflict of interest, are performed by the Internal Audit Department or a contractor. The description of each review will include the department(s) and functions subject to the review; responsibility for scheduling the review; the process for conducting the review, including the development of checklists and the issuing of reports and findings resulting from the review; and tracking the status of findings through resolution.

Upon conclusion of each internal review conducted, TriMet SSE will be responsible for the preparation of a written report detailing the results of the internal review, and documenting recommendations and any corrective actions identified as a result of the internal review, which will be submitted to the SSOA upon completion of the written report. Additionally Internal reviews will be documented in an annual report that covers the reviews performed and the results of each review, and will be submitted to the SSOA by February 15th of the following year, submitted by electronic copy to sso@odot.oregon.gov under the signature of the accountable executive.

5.2 Corrective Action Plans (CAP) and Process

Corrective Action Plans (CAPs) are developed to address deficiencies identified through inspections, audits, complaints, observations, hazard assessments, or investigations whether conducted internally, through contracted services, or by a Regulatory Agency. All internal safety reviews and safety inspections must be logged in the safety management information system (SMIS), this record is considered an origin record. Hazards that are rated by the WSC as a Level 3, 2, 1 must be logged in the corporate hazard log in SMIS, if there is no correlating audit, review, or inspection record, the hazard log will be considered the origin record. All hazards in the corporate hazard log must have a correlating corrective action, which is input into SMIS by attaching it to the origin record.

In the case of CAPs specific to its light-rail operations and activities, TriMet will follow requirements under OAR 741-060-0072 to develop, acquire Oregon SSOA approval and oversight, and complete

TriMet Document ID: SAF-001

Revision: 4

Revision Date: 1 July 2023



Page **52** of **143**

the CAP as needed for Level 1 or Level 2 hazards, and in response to audits, reviews, inspections, or other requests from Oregon SSOA.

The Oregon Department of Transportation (ODOT) is the state agency designated to enforce FTA's regulations for light rail, and to develop the state program to ensure safety of rail fixed guideway public transportation systems in the state. The Oregon SSOA program has the authority to enforce the state and federal regulations, which includes requiring a CAP pertaining to the safety of rail fixed guideway public transportation systems.

Corrective actions must be logged in the safety management information system (SMIS), by attaching it to the origin record. By using the SMIS, each work group will be supporting TriMet's ability to analyze, trend and prioritize mitigation strategies; it also ensures regulatory compliance with FTA, ODOT, OR-OSHA and FRA. In the event there is need for TriMet to implement emergency corrective actions to secure and ensure the immediate safety of people, its transit system or assets, the District will notify Oregon SSOA of the need for the CAP and submit the CAP to Oregon SSOA for review and approval as soon as practicable.

A key concept of SMS, is that hazards are 'owned' by the department whose operations are associated with the risk. While multiple workgroups may be involved in mitigation efforts, each department is tasked with identifying a responsible party who will ensure the development, documentation, and completion of its own or proportionate share of a joint CAP. The risk owner will coordinate with affected departments to determine corrective actions. Hazards are rated through TriMet's Hazard Risk Index. Those ranked:

- Level 1 are elevated to the Executive Management Leadership Team
- Level 2 are elevated to TCRC

Affected departments will enter their respective CAPs developed through TCRC's activities, into the SMIS database.

A CAP will include a description of the findings; the recommended action(s); the department's response detailing how it will address the findings, major milestones for accomplishing the corrective action; a target completion date; actual completion date; and, the responsible party. At least monthly, responsible parties must record updates in the SMIS CAP record. In the case of CAPs pertaining to TriMet's light-rail operations and activities, responsible parties are expected to provide updates to Oregon SSOA at the quarterly meetings required under OAR 741-060-0078(2). When a corrective action is completed, after verification from Oregon SSOA, the responsible person must complete the SMIS record; upload and attach documentation supporting completion; and request the Safety Department close the record.

TriMet Document ID: SAF-001

Revision: 4

Revision Date: 1 July 2023



Page **53** of **143**

For further guidance on Corrective Action Plans, see SOP SAF013 - Corrective Action Plans, Policies, and Procedures, on the TriNet Safety page.

5.2.1 Oregon SSOA Regulatory Investigations, Audits, and CAPs

All TriMet departments are required to send to the Safety Department, any external inspection, investigation or audit report received from a regulatory agency, by email to safety@trimet.org. The Safety Department will ensure an origin record for the external audit or inspection is established in the SMIS and communicate deficiencies to the affected manager(s). The affected manager(s) must use the SMIS to record and track through resolution any corrective action that is ranked Level 1, Level 2, or Level 3; with Level 1 or Level 2 deficiencies required to have Oregon SSOA approval and verification.

In the event the District does not concur with an Oregon SSOA inspection, investigation, or audit it will follow provisions under OAR 741-060-0090(6) to notify Oregon SSOA of its dissent.

Any corrective action pertaining to TriMet's light rail operations that are ranked Level 1 or Level 2, the affected manager(s) must use the SMIS, to add a CAP that:

- Meets OAR 741-060-0072
- Is submitted to Safety to submit to Oregon SSOA for approval
- Receives Oregon SSOA approval through the Safety department before commencement of corrective action(s)
- Once approval has been granted, the responsible party must:
- Provide updates to Oregon SSOA, monthly and at the completion of each milestone, advise of any delays or disruption to CAP completion, and cc safety@trimet.org
- Complete the SMIS record with monthly updates, and when each milestone is completed, uploading and attaching supporting documentation
- Submit the completed SMIS record and associated documentation to Safety to submit to Oregon SSOA, requesting verification of CAP completion
- Upon receiving SSO's verification of completion, the Safety Department will:
- Attach the SSO's verification documents to the SMIS record
- Close the SMIS record.

5.2.2 Reporting and Coordination with ODOT

Oregon SSOA requires TriMet to conduct investigations on reportable safety events, through the Safety Duty Officer Program, following the on-call duty guide and in accordance with the SSOA Program Standard. TriMet SSE may follow up at a location to provide photos of accident location that were not included in the field photos during the accident response, and to look at line of site, signs and signals, and roadway treatments, with the intent of including said information in the summary report. When a reportable event or condition involves other post-accident inspections,

TriMet Document ID: SAF-001 Revision: 4

Revision Date: 1 July 2023

9

examination, or testing, Oregon SSOA is notified via email so that it may choose whether to participate in the investigation. If it chooses to participate, it should submit written notice of intent which, upon receipt, SSE will provide and ensure affected departments provide advance notification to Oregon SSOA of planned investigation activities and afford reasonable opportunity for Oregon SSOA personnel to participate.

Regardless, Oregon SSOA may elect to conduct a separate, independent investigation. The District's final investigation reports will be structured, completed and submitted to Oregon SSOA for review and approval within the period specified in the OAR (OAR 741-060-0090). The summary report will include certain attachments including the Rail Operator accident report, Supervisor accident investigation report, including a scene sketch, information from responding jurisdictions when this information is made available to TriMet.

A monthly summary report of events, identified hazards, corrective action plans under SSO, and hours-of- service, is submitted within 30 days from the last day of the month covered.

An annual report summarizing TriMet's safety performance is submitted to Oregon SSOA by February 15, compliance with OAR 41-060-0078(3)(a-g) and in accordance with Oregon SSOA Program Standard, Section Minimum Requirements for Annual Report on the Internal Safety Review Program.

5.2.3 Change Management

TCRC was established to assure a process is in place throughout the agency to monitor proposed changes and modifications to existing bus and rail systems' safety baselines. Any additions, modifications, or deletions to Bus or Rail Operations SOPs; or the existing safety configuration of operating bus or rail system fixed facilities, rolling stock, or equipment directly related to operation of rolling stock, are reviewed and approved by department management and submitted to the TCRC for review and approval, or if a hazard analysis determines need for additional corrective actions.

These reviews are established to ensure that system and operational changes are approved, prior to implementation, and that drawings, manuals, and other related documents, including training programs, are updated to reflect these changes. TCRC may also recommend changes to bus and light rail training programs, as identified through trends, event or safety reviews, audits, and other assessments. Refer to section 3.5.1.

TriMet Document ID: SAF-001

Revision: 4



5.3 Configuration Management

The primary purpose of configuration management is to ensure that potential hazards are identified and assessed before making changes to documents, equipment, or facilities. Safety-critical operational documents, bus and rail fixed facilities, revenue and non-revenue vehicles, and equipment are subject to configuration management and formal document control procedures.

They include but are not limited to:

- Standard operating procedures.
- Operating procedures.
- Safety and operating rules.
- Training materials, drawings, and engineering reference information.



TriMet Document ID: SAF-001 Revision: 4

These documents may be subject to review or revision because of:

- Repeated service failures as indicated on the service log in SMIS. Incidents or accidents.
- Major Service changes, excluding routine schedule adjustments. Line extensions.
- Accumulation of special instructions or notices, which warrant revision to a "parent" document. Proposed design changes to facilities, equipment, or vehicles.

All proposed changes, including deletions, are subject to review and approval by TCRC. Any member of the TCRC may request a formal review of an operational document, process, or procedure at any time. TCRC includes representatives of MOW, Rail Transportation, Rail Equipment Maintenance Facilities and SSE Division.

These Managers and Assistant Managers inform their staff of all changes. Affected employees are notified of changes as follows:

- <u>Changes to SOPs</u> All changes are sent to Road/Rail Supervisors, Operators and Controllers via email with a delivery receipt. Bus Operators are notified of SOP changes in a "Training Bulletin" delivered through a variety of means including paychecks, employee news displays and email distribution. Minor route changes are included in the Operators' pouches. All SOPs are posted on TriNet and readily available to any employee. Changes to Rail Equipment Maintenance procedures are sent by email to maintenance employees. Rail Rule Book updates are printed and given to all Road/Rail Supervisors, Rail Maintenance staff, Maintenance of Way employees and Rail Operators by their Managers and Assistant Managers.
- <u>Training</u> Employees receive training for major system changes, such as rail extensions, in training campaigns or in routinely scheduled training classes. Additionally, configuration management requirements are included in all contracts to assure that changes to the design of equipment and facilities, after design reviews, are adequately documented and approved. The configuration management process uses baseline management to ensure that the technical baseline is defined and controlled throughout the contractual phase, and that the products satisfy the technical and operational requirements derived from the system needs. Selected documentation, such as record drawings, manuals, procedures, and other documents, is formally designated, and approved as part of the technical baseline and are initially under the control of the Capital Project Division. Upon completion of each rail extension or phase, all documents related to the operation and maintenance of the segment/phase are turned over to Rail and Bus Operations and Maintenance as required.

TriMet Document ID: SAF-001

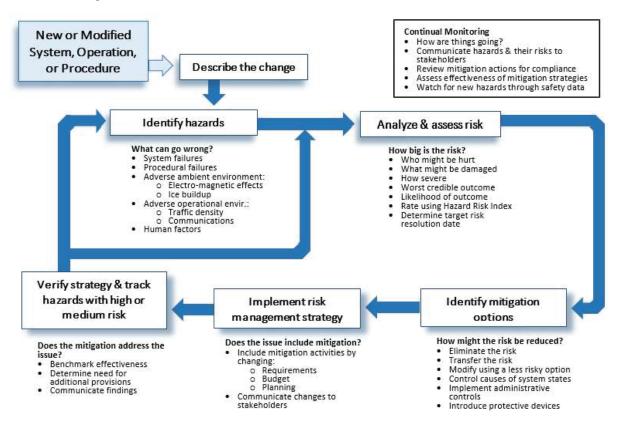
Revision: 4



<u>Configuration Control Procedures</u> – All changes are assessed to assure that modifications
to facilities, hardware, and operating and support systems are not made without the review
of the new configuration by all departments/offices affected by the proposed change, and to
ensure that the modified system meets all approved safety requirements. Details of the
configuration management process are found in the TriMet Configuration Management
Plan and taxonomy is in the *Reference section*.

If a proposed project change or change in the risk environment identified in a hazard assessment is expected to affect the safety of the system, it is necessary to conduct additional safety analyses and document the results from the safety analyses prior to implementing the change. Even when a change is proposed to improve safety performance, the need to conduct further safety risk/hazard analysis is necessary to ensure that additional risk is not introduced based on the change. The level of analyses in SRM varies by the type of change.

Figure 6: SRM Change Evaluation Process



TriMet Document ID: SAF-001

Revision: 4



As shown above in Figure 6, the SRM Change Evaluation Process generally includes the listed steps and should include appropriate subject matter experts (SMEs) within TriMet or external resources, as needed. Introduction of new technologies or systems to make improvements in operations or safety performance must be prioritized and properly evaluated along with other traditional projects and/or procurements. The prioritization of these system changes should be influenced by the importance or need from a safety performance perspective. The SRM Decision Process illustrated below in Figure 7 is used for determining what type of safety analysis is required.

Proposed changes to the following categories will require a safety analysis:

• Modifications to revenue vehicle critical safety systems (e.g. brakes, steering, propulsion)

Changes to safety procedures and standards, including:

- New operating procedures.
- Waivers to existing procedures, requirements, or standards.

Changes to equipment that impact safety, including:

- Introduction of new equipment, systems (hardware and software) that impact safety, human-to- system interfaces or facilities.
- Modifications to systems (hardware and software), maintenance activities associated with those systems, human-to-system interfaces, or facilities used in providing ABS and navigation services.



TriMet Document ID: SAF-001 Revision: 4

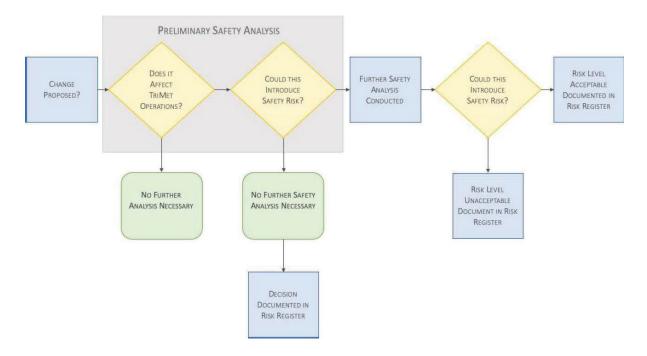


Figure 7: SRM Decision Process

5.4 System Safety Certification

TriMet, as the operator of the light rail transit line, self-certifies that subsequent extensions, new starts and rail phases are operationally ready to enter safe revenue service. A safety and security certification program is developed and implemented for each subsequent operating segment and phase. Some Engineering and Construction projects will complete a safety certification review if required by federal requirements. Detailed information concerning safety certification is provided in the TriMet Safety and Security Certification Plan (SSCP) for each segment. The safety and security certification process also applies to major projects to rehabilitate or modify the existing system.

These projects would include:

- Purchase of new rail vehicles, including high-rail vehicles Construction of new facilities
- Modification of existing MOW systems
- Additions and modifications to the platforms and pedestrian crossings

Table 10: System Safety Certification Process Goals and Objectives

TriMet Document ID: SAF-001 Revision: 4

Revision Date: 1 July 2023



Page 60 of 143

Goals

Verify that identified safety requirements have been met.

Provide evidence that the new operational segments/phases are safe to use in revenue service.

Objectives

Facilities and equipment have been constructed, manufactured, inspected, installed, and tested, in accordance with safety requirements in the design criteria and contract documents. Operations and maintenance procedures and rules have been developed and implemented to ensure safe operations.

Training documents have been developed for the training of operating and emergency response personnel.

Transportation and maintenance personnel have been trained and qualified/certified. Emergency response agency personnel have been prepared to respond to emergency situations in or along the TriMet light rail right of way.

Safety-related system integration tests have been conducted.

All security-related issues have been addressed and resolved as specified in the SMP. Emergency management-related issues have been addressed and resolved as specified in the EMP.

Prior to the design and construction phases of a contract, a decision will be made with input from the SSE Division to determine if certification of designed and constructed features of the project need to undergo the safety and security certification process. Some projects will not rise to the level of requiring a full system safety certification.

In such cases, hazards/risks and controls are evaluated through an analysis of the Certified Items Lists (CIL). Higher risk projects may require specific hazard assessments, Threat and Vulnerability Assessment (TVA) and Operational Hazard Assessments (OHA). This is particularly true for

TriMet Document ID: SAF-001

Revision: 4



instances involving federal dollars and may trigger the need for additional oversight requirements and hazard control programs.

5.4.1 Certification Process

An outline of the certification process used for new starts or additions to the existing system is shown below. The process begins with system design and continues through the start of revenue operation.

- Identify those safety and security-related elements to be certified.
- Establish SSE Design Criteria.
- Create Certifiable Items Lists.
- Prepare the Specification Conformance Checklist.
- Perform testing and verify conformance.
- Manage Integrated Testing.
- Resolve all open items.
- Approve completed checklist and issue Project SSE Certificate.

The Design Criteria is established by Engineering and Construction and is based upon codes, requirements, and best practices. The Certifiable Items List (CIL) and the Specification Conformance Checklists are created and tracked to completion by the Resident Engineer for each project with the assistance of the Safety and Security Committee (SSC). Testing is completed by the Resident Engineers and their contractors with oversight by members of the SSE Division and the SSC.

An Integrated Test Plan is written by the Resident Engineers and implemented by designated staff with oversight by the SSE Division and the SSC. Open items are tracked to completion by the Resident Engineer with the assistance of the SSC. Some items may be left open with a mitigation plan which takes effect after the opening of the extension or use of the modification. This must be approved by the SSC.

Safety certificates are completed for each critical system element. Certificates will be issued and signed, at a minimum, by the Resident Engineer and the SSE Division. When all required system elements are certified, a system-wide safety certificate is issued along with a safety verification report. Final authority to approve certification of extensions for revenue service rests with the Accountable Executive.

TriMet Document ID: SAF-001

Revision: 4



5.4.2 Procurement Process

Procurement of new systems such as facilities, equipment, buses, and light rail vehicles, include safety requirements in specifications, design reviews, testing and configuration control. These procurements trigger consultation with the SSE Division to ensure basic system safety principles.

Consideration is given to the following safety requirements:

- Compatibility with the existing TriMet system safety features, design, and procedures.
- Incorporation of "fail-safe" principles when failures would cause a catastrophe resulting in injury to personnel, damage, or inadvertent activation of equipment.
- Avoidance, elimination, or reduction of identified safety hazards, including visibility impairments, by design change, safety devices and parts or materials selection.
- Composition of hydraulic fluids, lubricants, and other materials that provide optimum safety characteristics and fire-resistant properties.
- Location of equipment components so that access by personnel during operation, maintenance, repair, or adjustment activities shall not require exposure to hazards such as electrical shocks, burns, cutting edges, sharp points or dangerous or toxic materials.
- Design to minimize severe damage to equipment or injury to personnel in the event of an accident.
- Avoidance of undue exposure to physiological and psychological stresses, which might cause errors leading to an accident.
- Provision of suitable warning and cautionary notes in instruction for operation, assembly, maintenance and repair, and distinctive markings for personnel protection on hazardous components, equipment, and facilities.
- Contractors who provide systems, sub-systems and/or equipment that affects safe transit operations or passenger or employee safety are required to establish and maintain a system safety program.
- The contractor's approved SSP must define objectives, tasks, and procedures, schedules
 and data submittals for the safety activities that will be performed by the contractor. The
 Engineering & Construction and Facilities Management Divisions approve their respective
 contractor's system safety program plans, with concurrence of the SSE Division staff.
- All personal protective equipment to be used by TriMet personnel is reviewed and approved by the SSE Division in accordance with respiratory, hearing conservation, work at heights, lock out/tag out and other applicable safety standards.
- Chemicals and other potentially hazardous materials being considered for purchase and use are also reviewed and approved by the SSE Division prior to purchase.

TriMet Document ID: SAF-001

Revision: 4



5.5 Continual Improvement Program

The objective of safety at TriMet it to continually improve the processes and operations to maximize safety to the highest practicable level. This effort is undertaken by providing on-going opportunities for employees to be reminded of safety, incorporate safe practices into their operations, hold open discussions about safe work observations and provide multiple means for each employee to identify potential hazards to develop actions needed in their workplace and on the system.

We accomplish this through safety messages, safety committee meetings, safety posters, identification and mitigation of hazards, proactive reviews, and inspections to identify potential hazards. In addition to the above, TriMet personnel are encouraged to make suggestions about any department or group where they may see a need for safety improvement. Any employee can complete a Request for Safety Assessment, which is administered by the SSE Division.

Through the continual improvement process, TriMet is then able to develop and carry out a plan to address identified safety deficiencies by:

- Prioritizing identified and systemic hazards.
- Developing strategic initiatives to overcome known issues.
- Re-evaluating progress on improvement measures through the TriMet SMS.
- Periodic review of the ASP.

5.6 Competency Management System

This document provides guidelines on aspects of TriMet's Competency Management System (CMS).

It will assist in administrating assessments by providing a reference document for Managers and Assistant Managers regarding specific assessment objectives, procedures, and definitions.

The purpose of these guidelines is to establish assessment standards that afford employees an opportunity to demonstrate their knowledge and application of the rules, SOPs, and other procedures. The CMS is the program to mitigate risk, while measuring compliance, elevating awareness, and alertness. The CMS ensures employees who work in safety-sensitive positions are proficient before undertaking their work.

TriMet Document ID: SAF-001

Revision: 4

Revision Date: 1 July 2023



Page **64** of **143**

5.7 Field Supervision

Field Operations is responsible for the safe movement of buses and trains using field supervisors (Road & Rail), working in conjunction with the Operations Command Center, the Security Department, and Customer Service Representatives. Field Operations is staffed to cover all operational hours to ensure safe, reliable, and efficient transit services. Field supervisors perform a variety of safety duties, including fitness for duty checks, first response to safety-related events, collection of post-event evidence, and initial investigations. They will monitor and coach, operators in the safe handling of revenue vehicles.

The Security Department has field personnel whose mission is to ensure public safety and fare enforcement, in addition to Transit Police operations.

6.0 SMS Component IV – Safety Promotion

Safety Promotion describes the responsibilities of staff to the safety program, and encouragement of others to follow established policies. It describes the training and certifications required to enhance the qualifications and competencies of agency staff. This section also describes recurring activities designed to promote and remind all employees about safety in the organization.



They include:

- Encouraging safety in the Agency for employees, passengers, and the public.
- Strengthening community engagement in the safety of the transit system by involving and educating community organizations and schools in transit safety.
- Promoting transit safety through training, campaigns, promotional contests, and other activities.

6.1 Safety Plan Implementation Tasks and Activities

The Accountable Executive has delegated responsibility for implementing and maintaining the ASP to TriMet's CSO. SMS implementation through ASP development will ensure continual improvement in the maturity of SMS. This includes TriMet's Safety Policy, and processes for Safety Risk Management, Safety Assurance, and Safety Promotion. TriMet's implementation of its SMS is a multi-year, phased process. A new Implementation Plan for Fiscal Year 2024 has been developed and is found in the *References*.

TriMet Document ID: SAF-001

Revision: 4

Revision Date: 1 July 2023



Page 65 of 143

6.2 Safety Training Program

All TriMet personnel directly connected with the operation or maintenance of buses or trains will be required to undergo certification and recertification training.

Every TriMet Department has a role in this function, which includes:

- Maintaining each of their employees' training, certification and recertification records.
- Inform employees in elements of the ASP and safety programs that have relevance to their positions, and make the ASP available to employees.
- Documenting the training in accordance with their department's practices through an electronic learning management database or through hard copy files.
- Developing programs to ensure training adequately communicates the specific hazards employees may be exposed to; implementing appropriate hazard control methods; providing warnings and restrictions; developing safety rules and procedures; and practicing emergency procedures including those related to response, communication, and evacuation. Employees must receive required training and/or certification/recertification as it pertains to their discipline.
- Distributing and displaying safety information such as bulletins, notices, rule changes and posters in a manner that effectively communicates the information to employees.
- Educating contractors and sub-contractors about their role in achieving SMS objectives and targets.
- Monitoring and documenting compliance with the training through periodic inspections.

Employees covered under the Hours of Service Policy and Procedures, dated April 6, 2000 are subject to the specialized training courses, will be formally trained and certified by successfully passing said courses. In addition these employees must pass recertification on a regularly scheduled basis to retain their positions.

Employees who are in a customer-facing Transportation or Security role also receive de-escalation training.

All members of employee Workplace Safety Committees are required to attend OSHA trainings as a part of their duties, specifically these online trainings:

- Hazard Identification
- Accident Investigation (to learn the principles of accident and incident investigations for use in evaluating those events).
- Safety Committees and Meetings

<u>બ</u>

TriMet Document ID: SAF-001

Revision: 4

Revision Date: 1 July 2023

Page 66 of 143

6.2.1 Compliance with Local, State and Federal Requirements

Development and preparation of the ASP is in accordance with the documents as noted in Section 1.5 ASP Development. Modification to these documents may result in updates to the ASP as necessary to maintain conformance.

6.2.2 SSE Division Safety Training Requirements

TriMet has designated its Chief Safety Officer, and staff within the Safety, Environmental Services, Internal Auditing and Emergency Management departments to provide District safety oversight. These staff must comply with training requirements under 49 CFR Part 672.13.

Training must be completed within 3 years of designation, with a refresher class occurring once every 2 years thereafter. Training consists of the following classes which are delivered by the Transportation Safety Institute:

- Effectively Managing Transit Emergencies
- Transit Rail System Safety
- Transit Rail Incident Investigation SMS Awareness
- SMS Safety Assurance SMS Principles for Transit

Additionally, the Chief Safety Officer and staff within the Safety, Environmental Services, and Emergency Management departments are required to earn the Transit System Safety Program (TSSP) certification for Rail. Progress to acquire the certification must begin within 6 months of assignment to one of these departments and completed within 3 years thereafter. Training consists of the first 3 bullets of the above list and the Transit System Security course.

6.3 TriMet Compliance Training and Certification Program

The SSE Division provides access to safety training for employees. Employees exposed to chemicals or to physical agents receive training in hazard communication; use and care of personal protective equipment; and hazards and safe handling methods of chemicals. Blood-borne pathogens training is provided for employees who are required to clean up bodily fluids.

TriMet Document ID: SAF-001

Revision: 4

Revision Date: 1 July 2023



Page 67 of 143

In addition, pertinent information is distributed through bulletins, newsletters, and postings to employees about current topics. SSE Division coordinates with transportation and maintenance training instructors in formulating and refining training programs.

6.3.1 Operationally Related Safety Training

Safety training is conducted about TriMet equipment and operating rules and procedures. Copies of SOPs and rules are given to all TriMet operating personnel. SOPs and rules are formulated by the Operations Division and submitted to TCRC for review and approval. Training programs are developed and coordinated by Division to ensure that the safety message remains at the forefront and includes sound safety practices.

All Rail Operations and Maintenance personnel must pass an annual examination on the safety rules and procedures. Any person who fails the annual examination is given special retraining. The preparation, administration, and maintenance of these examinations and related records are the responsibility of the employee's respective department.

6.3.2 Light Rail Operator Training

All new train operators participate in the Light Rail Operator training course. This course covers rules, procedures, and actual train operation. Each new Light Rail Operator is certified through written and practical testing that validates operational readiness and knowledge of operating and safety rules and procedures.

Annually, each operator is given a refresher course on the rules and procedures and will recertify with written and practical testing. In addition, training is mandatory when a new extension is opened or when a significant change is made to the functionality of the operating system. All training records are maintained by the Rail Transportation Training Department.

Rail-specific safety training is generally required for all persons working on TriMet's light rail system, including TriMet personnel or contractors. In certain cases, persons may conduct work on the TriMet rail system without attending safety training, provided they are escorted by a TriMet-authorized individual who is currently certified in On-Track Safety (OTS) training, consistent with FRA CFR 214.

The purpose of safety training is:

• To identify the rail system operating practices and standards

TriMet Document ID: SAF-001

Revision: 4

Revision Date: 1 July 2023



Page 68 of 143

- To ensure safe operation of the rail system
- To ensure the safety of all persons working on or about the rail systems as well as the riding public.

Rail Transportation Instruction provides the training and refresher training required to employees, contractors, subcontractors, law enforcement and fire services personnel.

6.3.3 Light Rail Field Supervisor and Controller Training

<u>Light Rail Field Supervisors</u> receive training in light Rail operations, rules, standard and emergency operating procedures, incident command and emergency response, accident/incident investigations, customer assistance and light rail vehicle troubleshooting. Supervisors are certified through both written and practical testing to validate operational readiness and knowledge of the rules and procedures.

<u>Rail Controllers</u> receive training in the areas of train movements; tunnel emergency systems procedures; emergency response management; and coordination of maintenance and construction activity within the light rail right of way. Controllers are certified through written and practical testing to validate knowledge and expertise in responding to a wide range of operating situations and problems.

<u>Bus Dispatchers</u> receive training in emergency procedures and emergency response management. They are certified through written and practical testing to validate knowledge and expertise in responding to a wide range of operating situations and problems.

<u>Rail Field Supervisors and Controllers</u> receive refresher instruction and are recertified annually through written and field examination. In addition, Rail Field Supervisors are required to do a monthly certification trip. Controllers and Supervisors attend the annual recertification for Rail Operators.

The Field Supervisors retain their Operator certifications.

Staff training records are maintained by their respective departments.

9

TriMet Document ID: SAF-001 Revision: 4

6.3.4 Rail Equipment Maintenance Personnel Training

Rail equipment maintenance (REM) requirements, methods and procedures of rail equipment and systems are described in manuals, handbooks and other documentation developed for the training and certification of maintenance personnel.

Use of PPE, emergency equipment and safety instruction are included in the training program. All personnel who work on Light Rail Vehicles (LRVs) are certified journeymen and must complete a state-sponsored program. Paperwork is maintained by the State of Oregon and the REM maintenance trainers. Apprentices work under the direct supervision of journeymen mechanics.

Rail equipment maintenance personnel who operate light rail vehicles, high-rail equipment, heavy equipment, or other specialized vehicles and equipment are certified by written and practical testing to document the employee's knowledge of safety and operating procedures and skill in proper and safe operation and procedures.

<u>Each employee</u> will recertify in the proper and safe use of the following equipment/vehicles with written and practical testing:

- Forklift recertification training conducted every 3 years.
- High-rail and re-railing recertification training conducted annually
- REM LRV operation recertification training conducted every 3 years.

Rail maintenance personnel who work on energized electrical equipment are trained and certified in lockout/tagout, and are offered first aid and CPR/AED.

Each applicable employee will recertify in the following safety training with written and practical testing:

- CPR/AED recertification training offered annually
- First Aid recertification training offered at least every 3 years
- Lockout/Tagout recertification training conducted annually
- OTS Training refresher required annually.

Required recertification is completed every 3 years or annually, as required, but no later than 30 days from the employee's anniversary training date. The maintenance trainers retain all the paperwork.



Revision: 4



6.3.5 Bus Maintenance Rules and Procedures

There are formal training programs for employees involved in bus maintenance activities.

These include training classes, training manuals, and lesson plans. Testing is conducted as necessary to ensure knowledge transfer. All safety training is documented. TriMet utilizes safety training programs as a means of informing employees about hazards associated with their jobs and the appropriate methods for controlling these hazards.

The safety training efforts of TriMet fall into three main types of training:

- 1. Initial
- 2. Periodic
- 3. Retraining

Training mechanisms include classroom, written and video communications, computer-based training, field exercises, and drills.

6.3.6 **Bus Operator Training**

TriMet Bus Transportation Training (BTT) is responsible for training new Bus Operators in defensive driving, rules pertaining to safe vehicle operation, pre-trip and pre-pullout inspections, emergency procedures and injury and illness prevention. BTT also performs retraining following traffic events and occupational injuries. Operators are required to receive 8 hours of training per year under the Transit Training Program. This training is conducted, and records maintained by BTT training staff.

6.3.7 Maintenance of Way Training

Maintenance of Way (MOW) requirements, methods and procedures are described in manuals, handbooks and other documentation developed for the training and certification of MOW personnel. Use of PPE, emergency equipment, RWP, lockout/tagout and safety instruction are included in the training program.

TriMet Document ID: SAF-001

Revision: 4



MOW includes the following job positions:

- Substation technicians
- Overhead catenary system technicians
- Track maintenance technicians
- Signals technicians

Each functional area has a training program consisting of written and practical testing to document the employee's knowledge and skill of safety and safe operating procedures. MOW Training maintains these training records.

6.3.8 Compliance Assessments for Training

Various methods are used to assess compliance with training and certification requirements, including:

- Rail Operators are assessed through "Observation Rides." These are conducted by Rail
 Operations training assistants. Prior to the ride, the training assistant reviews the
 Operator's files and looks for documented issues or complaints. Once the ride is
 completed, any observations or concerns are discussed with the operator. Follow- up rides
 may be conducted if needed. The Observation Rides are documented and kept
 electronically by the Rail Transportation Training Department.
- <u>Supervisor</u> reports are reviewed to assure compliance with training and certification requirements; conversations with the OCC are recorded and may be reviewed.
- <u>Safety</u> provides oversight to ensure that contractors comply with applicable laws and requirements. Oversight may include a review of work plans, site visits and audits.
- <u>Bus Operators</u> are assessed by "Observation Rides" conducted by Training Supervisors.
 Once the ride is completed, observations and/or concerns are discussed with the Operator.
 Observation Rides are documented and kept electronically by the Bus Transportation
 Training Department.
- <u>Maintenance of Way employees</u> are assessed by their Supervisors. These "spot checks" are conducted as frequently as deemed necessary. In addition, all reports are entered into an electronic tracking system and are reviewed by management.

Rail Equipment Maintenance uses Maintenance Supervisor staff for monitoring compliance with established procedures, rules, and regulations, whether they are TriMet-generated regulations or industry standards, such as those from APTA. This is done by reviewing work tickets and related documents; direct visual supervision of work practices in the shop; and communication relating to individual work performance with training staff, fellow Supervisors, and the Maintenance Manager.

TriMet Document ID: SAF-001

Revision: 4



6.4 Construction Safety

Construction safety is administered in accordance with TriMet's Construction Safety Program, contract specifications and applicable local, state, and federal safety requirements, such as Occupational Safety and Health Administration (OSHA) regulations. Program details are included in the TriMet's Construction Safety Program manual. This document outlines the minimum requirements for contractors performing work within the TriMet transit system.

The Engineering & Construction Division approves each contractor's safety plan and supporting documentation, with advice from the SSE Division. TriMet staff review and approve all contractor safety plans for minor projects. This includes pre-work Job Hazard Analysis (JHAs) for approval prior to initiation of any work on TriMet properties. Audits of the contractors are conducted to assure compliance with federal, state, and local laws and TriMet's requirements. Contractors are required to complete incident and accident investigation reports and well as corrective action plans to mitigate risks.

Personnel that work in proximity to the rail alignment are also required to attend Track Access Training. This training is provided by Maintenance of Way.

6.5 Employee Contractor Safety Programs

An important aspect of safety compliance falls under Occupational, Safety and Health rules, regulations, guidance, and initiatives. TriMet safety staff work closely with Managers, Assistant Managers, contractors, and employees to ensure understanding of the various requirements of Occupational, Safety and Health rules, as well as other federal, state, and local rules, standards, and ordinances.

Contractors performing work at TriMet and bringing chemicals onto property are required to participate in a contractor environmental briefing. Copies of Safety Data Sheets of chemicals are provided to TriMet by the contractors. Contractors must present their work plan and employee personal protection procedures for handling chemicals associated with the contracted work. Contractor personnel who demonstrate a lack of understanding of applicable rules and procedures may be removed from the worksite and TriMet may require additional safety training be conducted. Appropriate PPE, such as safety glasses, safety boots, gloves, face shields and work uniforms, is provided and use is required in performing various work by TriMet personnel. This equipment is evaluated and approved by SSE Division prior to procurement. Employees who are required to wear approved safety work boots may use a tool or uniform allowance.

TriMet Document ID: SAF-001

Revision: 4

Revision Date: 1 July 2023



Page **73** of **143**

Contractor personnel who work in the right of way during rail traffic are required to attend a TriMetsponsored course in Roadway Worker Protection that covers right-of-way flagging and operating procedures. Only qualified personnel are permitted in the right of way. Contractors who may work in TriMet environments with unique or unusual occupational hazards are provided familiarization training to ensure they are aware of hazardous conditions and how to protect themselves.

6.6 Safety Communication and Outreach

TriMet believes in the importance of effective communication to build a more robust safety culture. Training is one example of communication. The methods described below are ways in which TriMet communicates safety and safety performance information with employees. In addition to regular safety messages; information on hazards and safety risks; safety actions relevant to employees' roles and responsibilities; and the submittals to the employee safety reporting system, TriMet will continually communicate safety performance information throughout the organization. TriMet will convey information on hazards and safety risks as well as safety actions taken in response to employee concerns at TCRC.

The Marketing and Customer Service Department (Community Relations) provides information regarding TriMet programs, operations, and events. Regarding safety, the department develops and conducts various communications to committees and the community concerning safety awareness programs and key safety information. Some of these are public facing initiatives and provided to local schools, communities, citizen groups, media, and patrons. These programs and packages highlight the risks to safety and the need for safe behavior on or around TriMet equipment and facilities.

In addition, On-Street Customer Service staff (Field Reps, Ride Guides and volunteers) provides one-on-one safety education to customers using TriMet's buses and trains. During special events and service disruptions, On-Street Customer Service staff actively encourage customers to behave safely around buses and trains.

During winter storms, On-Street Customer Service staff provides winter safety tips to customers and reports potential safety issues (e.g., icy platforms) through OCC. Internal messaging concerning safety tips is broadcast by flat screen monitors in employee break rooms at TriMet facilities. These messages can contain information about any number of safety-themed items. The Marketing Department may conduct outreach or participate as inspection team members at the request of the SSE Division.

TriMet Document ID: SAF-001

Revision: 4

Revision Date: 1 July 2023



Page **74** of **143**

6.6.1 Environmental Management Program

The Environmental Services Department has the responsibility of ensuring that TriMet maintains compliance with all applicable federal, state, and local environmental obligations. Environmental services manage environmental permits and records, conducts routine inspections of maintenance facilities, performs maintenance and upkeep of TriMet's environmental infrastructure and provides employee training so everyone at TriMet understands their role in meeting compliance obligations and preventing pollution.

6.6.2 Industrial Hygiene Program

TriMet conducts regular industrial hygiene surveys, such as air quality, noise levels, hazardous materials, including wastes and environmental issues, to evaluate the degree of employee, customer, or environmental exposure or impact to chemical and physical agents encountered in the work environment, including the offices. The basis for surveys is through the evaluation of work processes and reports of injury and occupational disease. Survey results are used to determine engineering and administrative controls and the need for personal protective equipment.

Reports of the industrial hygiene surveys are submitted to all affected department directors, managers, and employees.

7.0 Reference: Hazard Analysis Approaches

Listed below are common types of hazard analysis that may be used at TriMet. Each type is based on inductive or deductive reasoning.

- <u>Inductive Analysis</u> A method that determines the effect on a specific event or component failure on a system. This is a bottom-up approach, meaning that it asks, "What happens if a specific event or component failure occurs?" This proactive approach begins by identifying potential hazards with components and then works to discover potential undesirable events.
- <u>Deductive Analysis</u> An analysis of a specific undesired event to determine the possible causes of that event. This is a top-down approach, meaning that it asks, "What caused or can cause a specific event to occur?" This reactive approach begins by identifying a specific incident and then works to discover the potential causes.

TriMet Document ID: SAF-001

Revision: 4

Revision Date: 1 July 2023



Page **75** of **143**

Each of the analyses listed below are based on either inductive or deductive analysis.

7.1 Job Hazard Analysis (JHA)

The Job Hazard Analysis (JHA) is a tool to assist with hazard recognition, assessment, evaluation, and control. A

JHA is a documented, systematic process that identifies and assesses existing and potential health and safety hazards associated with a particular task or job. It focuses on the relationship between the worker, task, tools, and work environment. Ideally, after you identify uncontrolled hazards, you will take steps to eliminate or reduce them to an acceptable risk level. See the *reference section* for an example.

Priority should go to the following:

- Jobs with the highest injury or illness rates.
- Jobs with the potential to cause severe or disabling injuries or illness, even if there is no history of previous accidents.
- Jobs in which one simple human error could lead to a severe accident or injury. Jobs that are new or have undergone changes in processes and procedures.
- Jobs complex enough to require written instructions.

The following steps will assist you when developing a JHA:

- Involve employees Review accident history.
- Conduct preliminary job review.
- List, rank, and set priorities for hazardous jobs
- Outline the steps within a task.



TriMet Document ID: SAF-001 Revision: 4

7.2 Preliminary Hazard Analysis (PHA)

The PHA serves as the initial hazard identification effort. If forms the basis for system safety analysis. This analysis is used as the source for initial design requirements, data for concept and trade-off studies, and as evidence of specific safety consideration. See the *reference section* for an example.

The steps involved in performing this analysis are:

- Identify the system.
- Establish design requirements.
- Define operating procedures Identify hazards.
- Recommend corrective action(s) Reduce hazards to an acceptable level.

The following information can be helpful when developing a PHA:

- Preliminary system description Generic hazard lists
- Previous experience
- Codes, standards, and recommended best practices Mathematical models, scale models, mock-ups Fault tree analyses.

Products derived from the PHA are any or all of the following:

- Initial identification of hazards
- Guide to future system safety/security analysis/assessment efforts
- Recommend controls.
- Documentation

7.3 Operating and Support Hazard Analysis (O&SHA)

The Operating and Support Hazard Analysis is used to identify and analyze hazards associated with personnel and procedures during production, installation, testing, training, operations, maintenance, and emergencies. This analysis will provide corrective or preventative measures to be taken to minimize the possibility that any human error or procedure will result in injury or system damage. See the *reference section* for an example.

TriMet Document ID: SAF-001

Revision: 4

Revision Date: 1 July 2023



Page 77 of 143

The purpose of the OSHA is to identify the following:

- Hazardous activities in operations
- Design changes
- Safety devices
- Warnings, cautions, and special procedures
- Procedures for handling hazardous materials
- Training requirements
- Security issues

The following items should be analyzed:

- Tasks
- Human/machine interface
- Operation sequences Instructions Warnings/cautions Mental/physical demands.
- Time requirements

The following information can be helpful when developing an OSHA:

- Previous experience Operations manual
- Maintenance manual Previous analyses

Products derived from the OSHA are any or all the following:

- Identification of operational safety hazards
- Recommended design improvements.
- Recommended corrective/preventative measures to reduce or eliminate human error.
- Recommended safety devices, warning devices, procedures, or training.
- Documentation

7.4 Failure Modes, Effects and Criticality Analysis (FMECA)

The Failure Modes, Effects, and Criticality is a reliability evaluation/design technique that examines potential failure modes within a system and its equipment in order to determine the effect on equipment and system performance.

Products derived from the FMECA are any or all the following:

- Determining the effect of each failure mode on performance
- Root cause identification and development of corrective actions Investigation of design alternatives
- Development of test methods and troubleshooting techniques Identification of single point failure modes

9

TriMet Document ID: SAF-001

Revision: 4

Revision Date: 1 July 2023

Page **78** of **143**

- Qualitative safety and support analyses
- Data for developing Fault Tree Analysis
- Estimating system critical failure rates
- Identification of safety critical components, as well as their reliability

7.5 Fault Tree Analysis (FTA)

The Fault Tree Analysis logically and graphically displays the paths to failure for a system or component. The eight (8) steps in this process are:

- Define the system.
- Define top-level faults. •
- Identify causes for top-level faults.
- Identify next level of events.
- Identify root causes.
- Add probabilities to events.
- Analyze the fault tree.
- Document the fault tree analysis.

7.6 **Software Safety Analysis (SSA)**

Software control is a growing technology for automated equipment in the transit industry. The Software Safety Analysis is used to identify, analyze, evaluate, and specify control of software hazards. Following information can be helpful when developing an SSA:

- MIL-STD-882E Software test analysis methods.
- Other analyses to extract software problems.
- PHA
- SSHA
- SHA

Products derived from the SSA are any or all the following:

- Define software hazards that will prevent hardware from operating properly.
- Identify security issues that will have operational impact on the system.
- Illustrate the importance level of automated equipment failures.
- Develop items for emergency procedures to control emergencies.
- Develop procedures for manual operation of equipment.



TriMet Document ID: SAF-001 Revision: 4

7.7 Security Analysis (SA) and Threat and Vulnerability Assessment (TVA)

The Security Analysis is a systematic process that evaluates the effectiveness of an organization's system security program, plan, policies, and procedures. It is used to identify and assess strengths and weaknesses; resolve security threats to the system; and propose resolutions to management. This analysis can be accomplished either internally or externally.

The following information can be helpful when developing a TVA:

- Preliminary system description
- Generic hazards list
- Previous hazards, security risks Codes, standards, and best practices
- Mathematical models, scale models, mock ups Fault Tree Analyses

The following are issues that can be identified using a TVA:

- Physical areas that are susceptible to criminal activity
- System policies that may encourage criminal activity Critical assets of the system
- Security design criteria for new projects and procurement of new equipment and/or systems Steps that may be taken to improve system management to handle security issues
- Justification and supporting documentation to qualify for DHS/TSA Transit Security Grant Program

Products derived from the TVA are any or all the following:

- Initial identification of threats and vulnerabilities
- Guide for future system security assessments
- Recommended security controls.
- · Recommendations for the SSP
- Documentation

7.8 Subsystem Hazard Analysis (SSHA)

The Subsystem Hazard Analysis is an inductive analysis used to determine the effect of specific events or component failures on a system. It is used to determine potential hazardous incompatibility between assemblies or subsystems.

TriMet Document ID: SAF-001

Revision: 4

Revision Date: 1 July 2023



Page 80 of 143

The steps involved in conducting this analysis are:

- Identify and define the subsystems.
- Analyze subsystem components to determine hazardous failure modes.
- Recommend corrective action(s).
- Reduce hazard(s) to an acceptable level.

The following information can be helpful when developing a SSHA:

- Previous experience
- Manufacturer's drawings
- Reliability data
- Codes, standards, and best practices
- Results of PHA
- Results of SA

Products derived from the SSHA are any or all the following:

- Identification of hazards single point failures Identification of component reliability deficiencies
- Inputs for System Hazard Analysis(SHA)
- Inputs for Software Safety Analysis (SSA)
- Inputs to Security Analysis (SA)
- Inputs to Threat and Vulnerability Assessment (TVA)
- Recommended controls.
- Documentation



TriMet Document ID: SAF-001

Revision: 4

8.0 Reference: TriMet Example Hazard Log and Descriptions

		CITO			Tiazaid Lo		
	Resolutions	Recoldon Blajas	Second La Telemon (Spen)Soud Data (Soud Ocean Telemon & Min	400 PFFFFFFFFFFFFFFFFFFFFFFFFFFFFFFFFFFF	edo STAN	\$144 \$144 \$144	84410 Open
	Resc	Final Hazart Rebing (Poet-Recordion)	Harer Harer A				
Bus Route Hazard Log		Recommissed House Refine Prod-Rechifoni	Road Rain Calegory Indeed Righton (4)	- /_ = /		<u>/</u>	<u>**</u>
	Recommendations		Sheeks Reduction	(Cordinate ach 1947) semanian and an back regestion. (2) Aint has operators to the hazerd and scale has in appropriately areal.	art hat op ar hazet and tr al. 31 Control is	[1] Allen but operators to the house and country of adely anoth. [2] Condiscus with pollon to house enforcement of theyth parted whiches.	(3) Continues eth 1901 to not bits lares where possible. (3) Air hot operators to the housed and twin how to appropriately probil.
	hidal Findings	initial Harard Rating Pre-Resolution	Harmy Right	2	NO	94	2
			Shat	(1) White collider with the banders county applicates proving design. (2) Particular for severa personal injury. (3) Applicate to several inpursonal injury. (4) Applicate public designs in the control of a personal injury. (4) Applicate public designs in the control of a personal injury. (4) Applicate public designs in the control of a personal injury. (4) Applicate public designs in the control of a personal injury. (4) Applicate public designs in the control of a personal injury. (4) Applicate public designs in the control of a personal injury. (5) Applicate public designs in the control of a personal injury. (5) Applicate public designs in the control of a personal injury. (6) Applicate public designs in the control of a personal injury. (7) Applicate public designs in the control of a personal injury. (8) Applicate public designs in the control of a personal injury. (9) Applicate public designs in the control of a personal injury. (9) Applicate public designs in the control of a personal injury. (9) Applicate public designs in the control of a personal injury. (9) Applicate public designs in the control of a personal injury. (9) Applicate public designs in the control of a personal injury. (9) Applicate public designs in the control of a personal injury. (9) Applicate public designs in the control of a personal injury. (1) Applicate public designs in the control of a personal injury. (1) Applicate public designs in the control of a personal injury. (1) Applicate public designs in the control of a personal injury. (1) Applicate public designs in the control of a personal injury. (1) Applicate public designs in the control of a personal injury. (1) Applicate public designs in the control of a personal injury. (1) Applicate public designs in the control of a personal injury. (1) Applicate public designs in the control of a personal injury. (2) Applicate public designs in the control of a personal injury. (3) Applicate public designs in the control of a personal injury. (4) Applicate public designs in the contr	(1) Which is liken with puck. (2) Special in these with puck. (3) Special intervence in special studies. (4) Special intervence in special studies. (4) Special intervences or deplicant which chamitine.	S) Velekk deliken with pedestin or another withch. (S) femaled in personal injer, (S) Spellant herson in operator wellhold cushing reduction in sidery margins. (R) Spelm interruption or Applicant which downstres.	(1) Veicle collidor resulting is severe personal pluy or deste. (2) Symm interruptions. (3) Symmus young damage. (9) Cycle to pelacettee mout by box or section vehicle councilly death or severe personal blury.
		Hazari Identification	Polentis Causept	The fact recording by let the date of the fact of the	(1) Weide to false with pref. (2) Weide to false with pref. (3) Significant bround in year other section of the section of Spannish section of the section of Spannish section of the section of Spannish section of Spannish sections of Spannish sect	the of spirit is compared as the last (1). Come tracks paties linguith airm debraction along the bas route. Income te blooding the of spirit.	(1) Welle unliker resulting in welle unliker resulting in welle unliker resulting in well yelle in the best of the part of the
			Patients Hazard	And a second data to the second	lite d'âgit is companient due to debtractions along the bus route.	che d'agle is companible das la debracións sing the bas route.	Cofficer hazard clare to busy through the birds leves.
			Life Cypie Plase	Maiseance	Maineare	S Varienzes Operations	Martenance Operation
TRIOMET			No. of June 5	in species the displan	Ci filiden - Flanc Struck, met and Ci giets	Cumperment (Spile: Whitehe Walnesmen and Septement Operations	Californ Stychs and Publishers
©			T (codin) lithesse	4 Divisor Presenden	4 Delon/Franche	4 Distroffesendes	4 Desiro, Fresse des
			j.s	7	3	3	1

Item 1: Enter a unique Hazard ID Number to identify the hazard.

- Examples: BR-021, BS-012, TC-070

Item 2: Enter a clear description of each Location Reference where this hazard is known to exist.

- Examples: Bus Stop 5069, Transit Center 8, Bus Route 12

Item 3: Enter a clear description of the Hazard Type.

- Examples: Emergency Response, Collision, Tripping/Walking Surface

Item 4: Enter the Life Cycle Phase for this hazard.

- Examples: Design, Installation, Maintenance, Operations

Initial Findings					
F	lazard Identifica	tion	Hazard Rating (Pre-Resolution)		
Potential Hazard	Potential Cause(s)	Effects	Hazard Category	Hazard Risk Index	
(5)	(6)	(7)	(8)	(9)	

Item 5: Clearly describe the Potential Hazard. Remember, a hazard is the functional failure or the non-existence of a particular function.

- Examples: Electrocution, Derailment, or Fire. Be sure to assign each hazard a new Hazard ID.
 - **Item 6:** Clearly describe the Potential Causes. (What would cause the functional failure or is a function missing?)
- Examples: Lack of proper maintenance, No signage present to direct passengers
 - **Item 7:** List any potential Effects of the hazard. (If this hazard creates an incident, how will that affect the system?)
- Examples: Service Disruption, Injury, or Damage to infrastructure.

9

TriMet Document ID: SAF-001

Revision: 4

Item 8: Enter the Pre-Resolution Hazard Category. (Hazard Severity and Probability)

- Example: 1A-E to 5A-E

Item 9: Enter the Hazard Risk Index derived from the entry in Item 8.

- Example: 1,2,3,4,5

Recommendations				
	Recommended Hazard Rating (Post-Resolution)			

Recommended Resolution(s) / Mitigation(s)	Hazard Category	Hazard Risk Index 2		
(10)	(11)	(12)		

Item 10: Enter Recommended Resolution(s) or Mitigation(s). Be sure to include subject-matter-experts.

- Examples: Provide regular maintenance or install signage.

Item 11: Enter the Post-Resolution Hazard Category. (Hazard Severity and Probability)

- Example: 1A-E to 5A-E

Item 12: Enter the Hazard Risk Index derived from the entry in Item 11.

- Example: 1,2,3,4,5

Resolutions



TriMet Document ID: SAF-001

Revision: 4

Revision Date: 1 July 2023

Page **84** of **143**

	Final Hazard Rating (Post-Resolution)			Resolution Status		
Final Resolution(s)/ Mitigation(s)	Hazard Category	Hazard Risk	Assessment Checklist Reference	(Open/Closed)	Date Closed	Closure Reference & Notes
(13)	(14)	(15)	(16)	(17)	(18)	(19)

Item 13: Enter Final Resolution(s) or Mitigation(s). Be sure to include subject-matter-experts.

Examples: Provide regular maintenance and install signage.

Item 14: Enter the Final Hazard Category. (Hazard Severity and Probability)

- Example: 1A-E to 5A-E

Item 15: Enter the Final Hazard Risk Index derived from the entry in Item 14.

- Example: 1,2,3,4,5

Item 16: Enter the Assessment Checklist Reference information.

Item 17: Indicate the Resolution Status. (Open or closed)

Item 18: Enter the Date Closed.

Item 19: List Closing Reference(s) & Note

Examples: As-Built Drawing Number and Visual Verification Document

The definitions below explain the Resolutions Section of the Hazard Log. Hazard Category:

Each credible hazard is evaluated again in terms of severity and probability after applying the final resolutions/mitigations to determine the new Hazard Category.

Hazard Risk Index:

Based upon the updated Hazard Category, an updated Hazard Risk Index is determined after the final resolutions/mitigations are implemented by TriMet.

Assessment Checklist Reference:

TriMet Document ID: SAF-001

Revision: 4

Revision Date: 1 July 2023



Page 85 of 143

This section lists the applicable checklists and their corresponding item numbers that were used to conduct the Hazard Analysis.

Open/ Closed:

For a hazard to be classified as "closed," all final mitigations must be implemented and verified to be functioning as intended. This can often be done through inspections or testing.

Date Closed:

The date of verification that the risk was mitigated to an acceptable level.

Closure Reference & Notes:

This section is used to annotate supporting documentation (e.g., drawings, rules, test results, and procedures) or notes that show the measures taken to lessen the severity and/or probability of a hazard and support the agency's acceptance of the risk.

TCRC and the TriMet Safety and Security Committees:

Track identified hazards determined to be IDLH or systemic in nature—rail transit, bus transit, and occupational health and safety issues, respectively – within the TriMet transit system to final resolution.

Safety committees created for the projects:

Track hazards related to capital projects, such as rail extensions, equipment procurements and system renovations and upgrades.

The Safety and Security Committee:

Tracks hazards identified in PHAs, design reviews, and safety and security certifications.

9.0 Reference: TriMet Committee Description

9.1 Transportation and Maintenance Safety Committees

The purpose of TriMet's Bus and Rail Maintenance and Transportations Safety Committees is to bring management, employees and employee representative together to achieve and maintain a

(9)

TriMet Document ID: SAF-001

Revision: 4

Revision Date: 1 July 2023

Page **86** of **143**

safe, healthful workplace. See also section 3.5.4. and the Workplace Safety Committee Program document.

Goals:

- Evaluate employee concerns about safety and security hazards. Assist in identifying and reporting hazards in the workplace.
- Review injury reports and provide recommendations to reduce recurrence.
- Assist with workplace inspections.

Objectives:

- Address concerns and recommend mitigation.
- Provide management with information concerning hazards and provide recommendations for mitigation.
- Reduce recurrence of injuries to employees.

Membership:

- Safety Committees include management, employees, an SSE representative, and employee representatives.
- The Committee will be made up of applicants, but management may appoint persons if no applicants are available. If multiple persons apply for membership, the existing committee will elect members.
- Committee membership is an option for any staff member.
- Committee members are expected to serve a minimum of one year.

Officers and Representatives:

- Each committee will have a Chairperson, elected by the committee members. The
 Chairperson will be responsible for conducting meetings, establishing an agenda and
 selecting the time and place of the meeting. The Chairperson will send out meeting notices
 on a monthly basis.
- Each committee will have a Recording Secretary. The Recording Secretary is responsible
 for producing and retaining all documentation. This includes documenting meetings and
 producing meeting minutes, maintaining files and posting minutes. All documentation will
 be retained electronically for a minimum of three years. In addition, the Recording
 Secretary will document any hazards found in the Safety Inspections and track any
 recommendations to resolution.
- The Workplace Safety Committee, at large, is responsible for conducting a quarterly inspection of their facility. The coordination and delegation of the inspection should be organized among committee members; SMEs may be invited to be included in inspections as needed.

TriMet Document ID: SAF-001

Revision: 4



- Each committee will include a member of the SSE. The assigned safety representative can
 be found on the TriNet Safety Department page. The safety representative is a SME that is
 available to assist with understanding and interpreting SMS, applicable CFRs, OSHA, and
 other safety guidance.
- Other members of the committee are responsible for reporting employee concerns and hazards, providing recommendations to mitigate hazards and participating in facility inspections.

Training:

- All members of the Safety Committee will be trained in:
 - OR-OSHA hazard identification.
 - OR-OSHA Safety Meetings and Committees
 - OR-OSHA Accident Investigation
 - United States Department of Transportation's Transportation Safety Institute (TSI) online Safety Management System SMS Awareness

Meetings:

 Meetings will be held at least quarterly and may include program reviews, injury reviews, and reviews of employee concerns. All decisions involving change will be voted on by the committee members. The Committee may elect to bring issues to the attention of the TCRC.

Facility inspections:

 May be conducted instead of a regular committee meeting. All members of the Safety Committee can be part of the inspection team.

Employee Involvement:

Employees may, verbally or in writing, share a safety/security concern with a
Workplace Safety Committee member who will bring the concern to the attention of the
committee. Any Workplace Safety Committee member can bring employee concerns to
the Workplace Safety Committee. If the Committee members believes that an
employee concern has identified a hazard that might result in immediate injury to any
employee, he/she may contact their supervisor or a member of the Safety/Security
Department.

Accident/Injury Investigation:

TriMet Document ID: SAF-001

Revision: 4

Revision Date: 1 July 2023



Page 88 of 143

Workplace Safety Committee members will review injuries and reported "close calls".
 Any recommendations will be sent to the effected manager by the Chairperson. All recommendations will be tracked by the Recording Secretary.

Workplace Inspections:

Inspections will be conducted on a quarterly basis. All Committee members will
participate in these inspections. The member of the SSE Division serving on the
committee will direct and assist committee members.

9.2 Safety and Security Committee

The purpose of the Safety and Security Committee is to assist in the detection and elimination of unsafe conditions and work practices that may lead to accidents and injuries to the public and TriMet employees. See section 3.5.5.

9.3 Transit Change Review Committee

The Transit Change Review Committee or TCRC is established as the committee for management of change, configuration management, the committee to evaluate hazards and mitigations above the TriMet risk tolerance level, and the method to escalate safety concerns. See section 3.5.1.

9.4 Fire/Life Safety/Security Committee

The purpose of the committee is to identify and work through issues related to the new rail extensions; a committee is formed for each new start. The committee develops lists of potential issues related to the project and identifies mitigations and solutions to those problems/issues. See section 3.5.2.

TriMet Document ID: SAF-001

Revision: 4

Revision Date: 1 July 2023



Page 89 of 143

9.5 Infrastructure Investment and Jobs Act Safety Committee

This committee is included in the process of revisions to the ASP, and must give its approval for ASP updates. This committee is meant to continually improve SMS and review mitigations for effectiveness. See section 3.5.3.

9.6 Rail Operations Review Committee

This committee is responsible for the development of new rules and procedures as well as changes to existing operating practices. See section 3.5.7.

9.7 Security Continual Improvement Team

The purpose of this team is to reduce assaults on transit workers. See section 3.5.6.

9.8 Bus and Rail Accident Review Committees

These committees are composed of:

- Two Operators
- Two Trainers
- One Union Representative
- One representative from Safety

The Bus Review Committee meets twice per month and reviews all bus accidents, with respect to preventability. Any hazards noted, such as stop placement or overgrown vegetation is referred to the party responsible for assessment and mitigation. This could include referral to the TCRC, one of the Safety Committees, or a specific department. Any issues with the actions of the Operator are referred to the training department.

The Rail Review Committee meets once per month and reviews all rail accidents with respect to preventability. Any hazards noted, such as stop placement or overgrown vegetation is referred to the party responsible for assessment and mitigation. This could include referral to the TCRC, one of the Safety Committees, or a specific department. Any issues with the actions of the Operator are referred to the training department.

TriMet Document ID: SAF-001

Revision: 4

Revision Date: 1 July 2023



Page 90 of 143

9.9 Continuous Improvement Teams

Continuous Improvement Teams (CIT) are temporary teams of Managers, Assistant Managers, and frontline employees assembled to address specific safety and security issues. The teams are temporary, typically lasting several months until the team's actions are fully implemented. CITs have addressed roadway worker protection, bus ergonomics, operator assaults and rail rulebook modifications.

10.0 Reference: Internal Audit Description

The SSE Division ensures that all audits are performed on a coordinated basis with the support of TriMet management. Once the scope and audit date are established, the involved department or unit are required to provide full cooperation to the auditors. Any portion of the audit may be repeated during the cycle.

Both announced and unannounced inspections may be performed. Audits are scheduled to minimize disruption of activities. Unannounced audits may be performed where only the SSE Division and the audit team are informed.

Auditing teams utilize checklists approved by the SSE Division and/or Manager of the group being audited. The audited group is given the opportunity to provide support documentation to the auditors to "close" the items on the checklist. Confidential documentation, unless approved by the Accountable Executive (COO,) is not part of the audit.

All audits are fully documented. A draft report is submitted to the responsible group for review and comment. If there is no disagreement with the audit findings and recommendations, the auditing team will then submit a final report, along with the checklist, to the SSE Division. The SSE Division will submit a final audit report to the manager, director, and executive director of the department audited; the Chief Operating Officer; and, to SSOA/ODOT. TCRC can also be informed of the higher risk audit findings during the monthly meeting.

Audit reports include:

- Elements and activities of the ASP audited. Name(s) of the auditor(s).
- Audit date(s).

TriMet Document ID: SAF-001

Revision: 4

Revision Date: 1 July 2023



Page 91 of 143

- Checklists and procedures used.
- Summary of findings, including open items and problem areas. Required corrective actions.

A formal Corrective Action Plan (CAP) is developed for catastrophic (level 1) and critical (level 2) by the department/unit audited, with concurrence from the SSE Division; this is made available to SSOA.

The SSE Division tracks all lower-level corrective actions based on events of a systemic nature or ones that present as an IDLH hazard. A tracking matrix is used which includes item description, requirement, comments, target completion date, actual completion date, risk ranking and the party responsible for completion. The responsible party signs the tracking sheet when a finding is closed, and this information is transmitted for approval by the SSOA.

At the conclusion of the annual audit cycle, TriMet will prepare an annual audit report for submission to the SSOA. The report will detail the number of audits conducted for the year, progress made in reviewing each of the audit areas during the 3-year cycle, and the status of findings and corrective actions. The annual report will be transmitted to SSOA under the signature of the TriMet's Accountable Executive, affirming that TriMet follows its agency program plan. If the internal audits should find areas of non- compliance with the ASP or with safety regulations, the transmittal letter will indicate those actions taken to reach compliance.

10.1 External Agency Audits

Periodic audits are conducted by the FTA and/or ODOT. Following each audit, a Corrective Action Plan (CAP) is developed with the managers and directors who will provide documentation to resolve each finding and observations using the oversight agencies risk ranking guidance documents. All findings and observations from these audits are tracked to completion by the SSE Division as part of the CAP. Once an item is completed, the manager or director or their delegate must sign, indicating completion and that the proper paperwork has been submitted. The documentation is then submitted to Oregon SSOA for review, approval, and final signature.

TriMet Document ID: SAF-001

Revision: 4

Revision Date: 1 July 2023



Page 92 of 143

10.2 Facility and Equipment Inspections

For operations on the TriMet system, inspection and maintenance must be effective to assure that all systems, equipment and facilities operate as required, or in the event of failure or degradation of functionality, that operational safety is not compromised. This aspect of inspection and maintenance directly pertains to the safety of TriMet customers, emergency response agencies, the public and employees and subcontractors of TriMet.

Facility and equipment inspections must be effective in order to identify potential failures or degradation of operational safety early on. Inspections and maintenance of facilities and related equipment are performed in accordance with the manufacturer's manuals, codes, standards, and established procedures. The goal is to maintain a level of readiness that ensures safe, efficient, and reliable transit service. Preventive maintenance activities on wayside equipment and other safety critical equipment are performed in accordance with the manufacturers' recommended practice and documented. Quarterly facility inspections are conducted at each maintenance facility to detect and eliminate hazards. The inspections are conducted by the SSE Division with the assistance of maintenance staff and Workplace Safety Committee members. Each facility is visually inspected for compliance with regulations and conformance to TriMet policies. Findings are assigned to the responsible party for resolution.

Any findings from the inspection are verified and tracked to completion by the appropriate safety committee.

Signals shacks and traction power substations are inspected monthly by qualified technicians. This information is tracked in TriMet's Maintenance Management Information System (MMIS) database. Any defects are corrected immediately or scheduled for correction. MMIS records remain open until corrective actions are completed. Annual safety inspections are made of administration buildings and break rooms to detect and eliminate hazards to ensure the safety of passengers and employees using TriMet facilities. Any findings are assigned to appropriate parties and tracked to completions by SSE Division. In addition, each TriMet facility is inspected by the Fire Department, annually. Any findings are corrected by Facilities and tracked by SSE Division. The Maintenance of Way department conducts visual inspection of the alignment and records any defects in MMIS. Defects may be corrected immediately or scheduled. MMIS records remain open until corrective actions are completed. The Maintenance Department maintains databases to track scheduled inspection and maintenance of vehicles and equipment. An active log is maintained by Rail Equipment Maintenance of all in- service failures and this is recorded in SMIS. Although such failures may not necessarily lead to an incident or accident, all "in service" failures are documented for review and for determination of the causal factors.

TriMet Document ID: SAF-001

Revision: 4

Revision Date: 1 July 2023



Page 93 of 143

Corrective action of "in service" failures are coordinated with the various Rail Operations departments and the SSE Division, as appropriate. Safety critical equipment that does not meet established requirements is required to be withheld from service. Vehicles or equipment involved in an accident are inspected by qualified personnel prior it to being placed back into service. Inspection of rail systems, buses, light rail vehicles, and facilities are made in accordance with appropriate maintenance manuals and procedures. The SSE Division monitors accident reports and audits maintenance records to ensure equipment and facilities are maintained at an optimum level of safety. Documentation that may be audited includes SMIS reports and MMIS records. MMIS is the primary recordkeeping system used to store maintenance records. Findings from audits are tracked to completion in the SMIS. Deficiencies noted during inspections are documented and retained by the SSE Division. These deficiency reports are sent to applicable managers and responses are tracked by SSE Division and/or the Safety Committees until completed.

10.3 Maintenance Audit and Inspection Program

Inspection and maintenance of TriMet operating systems must be effective to ensure that all revenue and non- revenue vehicles, wayside systems, and equipment operate as required, or in the event of failure or degradation of functionality, that operational safety is not compromised. This aspect of inspection and maintenance directly pertains to the safety of TriMet customers, emergency response agencies, the public, and employees and subcontractors of TriMet. Implementation of inspection and maintenance activities is under the direction of MOW for fixed plant equipment, track, signals, communications, overhead contact system, other wayside equipment and the Rail Equipment Maintenance Department for light rail vehicles, non- revenue vehicles and other support equipment. These departments closely coordinate their actions with Rail Transportation and the SSE Division.

Inspection and maintenance of all vehicles, equipment, and wayside systems are performed in accordance with manufacturers' manuals, codes, standards, and established procedures. The goal is to maintain a level of readiness that ensures safe, efficient, and reliable transit service. Preventive maintenance activities on light rail vehicles, vehicles, wayside equipment, and other safety critical equipment are performed in accordance with manufacturers' recommended practice and are documented.

TriMet Document ID: SAF-001

Revision: 4

Revision Date: 1 July 2023



Page **94** of **143**

Maintenance of Way, Bus Maintenance and the Rail Equipment Maintenance Departments maintain a database, called MMIS, to track scheduled inspection and maintenance of vehicles and equipment .

Preventative Maintenance (PM) is done by checklist, with defect either fixed immediately, or entered the MMIS system to be tracked to completion. The MMIS system can be searched by vehicle or defect to ensure that items are not overlooked in the system. As PMs are due, MMIS is searched for any defects on the vehicle; PMs for buses and trains are based on mileage, which is checked twice per week. In addition, Maintenance of Way and Bus Maintenance use a "pending work" list, which is a part of MMIS. This is used for items that cannot be immediately repaired. These lists are reviewed by the Assistant Managers to ensure completion of all work. An active log is maintained by Rail Equipment Maintenance of all in- service failures on rail equipment recorded in SMIS. Although such failures may not necessarily lead to an incident or accident, all "in service" failures are documented for review and for determination of the causal factors. Corrective action of "in service" failures are coordinated with the various rail operations departments and SSE Division, as appropriate. Safety critical equipment that does not meet established requirements is required to be withheld from service. Vehicles or equipment that are involved in an accident are inspected by qualified personnel prior it to being placed back into service.

TriMet's Internal Audit Department provides independent assessments of maintenance and inspection programs. Deficiencies identified by the Internal Audit Department are reported to management and the deficiencies are tracked to completion.

11.0 Reference Documents

- 49 CFR Part 673
- TriMet Configuration Management Policies
- Emergency Operations Plan
- TriMet COOP 2019





12.0 Reference: State Safety Oversight Elements within ASP

Element	Section
Policy Statement	TriMet ASP Policy Statement
Goals and Objectives	TriMet ASP Policy Statement & 1.3 Safety Goals
Management Structure	Reference Section: TriMet and Operations Organization Chart
ASP changes	673.11 (5) Review and Update of ASP
Implementing the ASP	TriMet ASP Policy Statement
Hazard Management Program	673.25 Safety Risk Management
System Modification Review and Control	673.27(c) Management of Change
Safety Certification	673.27(c) Management of Change
Safety Data Acquisition / Analysis	673.27(b)(4) Internal Safety Reporting Program Monitoring
Accident Notification, Investigation and Reporting	Reference Section: Rail Accident Investigation Procedures
Emergency Management Program	673.11(6) Emergency Management Prgm
Internal Safety Review	673.27(b) Safety Performance Monitoring and Measurement
Rules / Procedures Compliance	673.29(a) Safety Training Program



Revision: 4

Revision Date: 1 July 2023



Page **96** of **143**

Facility Inspections	673.27(b) Safety Performance Monitoring Measurement		
Maintenance Reviews / Inspections (All System & Facilities)	Reference Section: Operations and Maintenance Departments		
Training and Certification	673.29(a) Safety Training Program		
Configuration Management	673.27(c) Change Management		
Safety Requirements	673.29(b) Safety Communication		
Hazardous Materials Program	673.29(b) Safety Communication		
Drug and Alcohol Abuse Programs	673.27 (b)(4) Internal Safety Reporting Program Monitoring		
Procurement	673.25(d) Safety Risk Mitigation		
Personal Electronic Devices	673.29(b) Safety Communication		
Roadway Worker Protection	673.29(a) Safety Training Program		

13.0 Reference: TriMet System Description

The District is responsible for providing safe, reliable and efficient bus transit and paratransit service in the urbanized areas of Multnomah, Washington, and Clackamas counties, and light rail transit (LRT) service through the cities of Gresham, Portland, Beaverton, Milwaukie, Clackamas County and Hillsboro, Oregon. Service is also provided to the Portland International Airport.

Washington County Commuter Rail provides service between Wilsonville and Beaverton, utilizing existing freight trackway.

This following presents a brief history of light rail system development, a summary of the modes of service and an overview of TriMet facilities and vehicles.

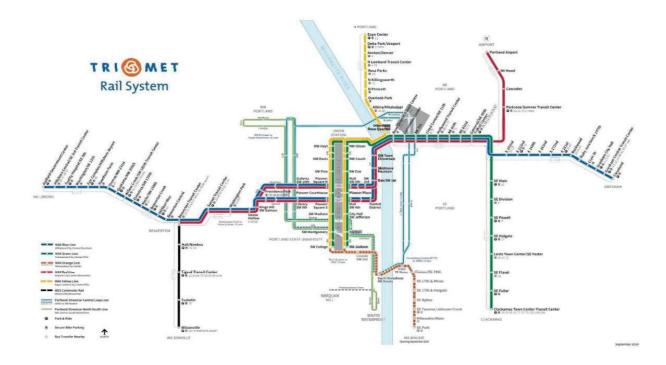
TriMet Document ID: SAF-001

Revision: 4

Revision Date: 1 July 2023



Page 97 of 143



13.1 Light Rail Transit History and System Description

- March of 1982:
 - Work began on the construction of a 15-mile light rail system between the Cities of Portland and Gresham. This segment, known as the Banfield alignment, opened in September 1986.
- September 1997:
 - The first segment of an 18-mile extension, known as the Westside Project, opened for revenue service. The project continued light rail transit service from the former terminus in downtown Portland to the west. The opening also marked the introduction of low-floor light rail vehicles in North America.
- September 1998:
 - Revenue service was initiated, on the remainder of the Westside extension, through Washington County to the cities of Beaverton and Hillsboro. In conjunction with the

TriMet Document ID: SAF-001

Revision: 4



opening of this extension, bus transit service was greatly expanded within Washington County.

- September 2001:
 - The Airport MAX extension opened providing service from the Portland International Airport (PDX) to Downtown Portland.
- May 2004:
 - The Interstate extension opened. The Interstate Max extends the system from the Rose Quarter to the Portland Expo Center.
- September 2009:
 - The Green Line extension opened. This extension provides rail service from Clackamas Town Center into the downtown area.
- September 2015:
 - The latest addition to the light rail network is the Portland to Milwaukie extension, which connects downtown Portland to Clackamas County via the City of Milwaukie.

13.2 Operations

Light rail transit (LRT):

Service is provided seven days a week from approximately 4am to about 2am. Service design is based on 15-minute headways throughout the LRT system.

15-minute headways are provided until about 10:30 PM when there is a transition to 30-minute headways.

Base operations employs two-car consists on all lines, all days.

Currently, there are over 123,700 boardings daily on the Blue, Red, Green, Orange, and Yellow lines. The Rail Operating Rule Book and SOPs are the references for rail operations. The Rule Book and SOPs also provide Rail Operators with specific instructions to be followed in the event of an emergency. The Rule Book and SOPs are revised as needed.

13.3 Alignment and Routes

TriMet's light rail system has expanded over the years and is now comprised of several service lines. The light rail system has over 60.2 miles of revenue track operating through the cities of Portland, Beaverton, Gresham, Milwaukie and Hillsboro and unincorporated Clackamas County, Oregon.

The downtown Central Business District (CBD) is the center of the system. All five lines provide service to stations in the CBD. The Green and Yellow Lines operate on the Transit Mall on 5th

9

TriMet Document ID: SAF-001

Revision: 4

and 6th Avenues, the Red and Blue Lines operate on the "cross-mall" alignment on Morrison and Yamhill Streets. The Orange Line terminates at the Jackson Turnaround and transitions to the Yellow Line.

The service lines are referred to by color and are coordinated with TriMet's bus service. Transit Centers, Park and Ride lots and Quick Drop parking spaces are provided along the service lines and support the service. The service lines and a brief description of each are indicated below.

Blue Line

The Blue Line route is the oldest and longest on the system beginning revenue service in 1986, now with an overall length of 33 miles. The Blue Line is comprised of the 15-mile Banfield segment and the more recent 18- mile Westside segment. The Blue Line route starts at the Cleveland Terminus station in Gresham and serves 50 passenger Stations ending at Hatfield Government Center in Hillsboro. Several of the Stations include Park and Rides and/ or Transit Centers. The Blue Line has yard leads that connect both Ruby Junction and Elmonica Maintenance Facilities to the entire system.

The eastern terminus of the light rail line is located at NE Eighth Avenue and Cleveland Avenue in Gresham, Oregon. From this point, the line runs in a westerly direction for 2.1 miles over the former right-of-way of the Portland Traction Company to Eleven-Mile Avenue. This area is designated as an exclusive right-of-way with periodic grade crossings and train speeds approaching 55 mph. The line continues westward within the median strip of East Burnside Street for 5.3 miles between Eleven-Mile Avenue and 97th Avenue. This area is considered semi-exclusive right-of-way and street crossings are controlled by standard traffic signals. Trains in this area operate at 35 mph.

At 97th Avenue, the route turns north for 0.6 miles paralleling Highway I-205 between Burnside and Gateway. This area is exclusive right-of-way with train speeds of 35mph. Turning west and crossing over the I-205 and I- 84 freeways, the line runs in a completely grade separated section, between the rights-of-way of the Banfield Freeway and the Union Pacific Railroad, from the Gateway Transit Center Park and Ride to 13th and Holladay for 4.9 miles. Train speeds within this segment reach 55 mph. At street level, the route follows Holladay Street on a side-aligned, restricted portion of the street for 0.7 miles. This is semi- exclusive right-of-way controlled by standard traffic lights. Trains operate at speeds of up to 25 mph.

TriMet Document ID: SAF-001

Revision: 4

Revision Date: 1 July 2023



Page 100 of 143

The line crosses the Willamette River via the Steel Bridge, sharing the roadway space with vehicular traffic. The tracks descend the bridge at Everett Street to NW First Avenue, into downtown Portland. The line continues south, traveling both ways in the median and side aligned on NW First Avenue in semi-exclusive and pedestrian mall types of alignment. The speed in this area is typically 15 mph. At Morrison Street, the line turns west to 11th Avenue, the former terminus of the original LRT line. In this segment, from 1st Avenue to 11th Avenue, the trains operate one way on the left side of the street, parallel to vehicular traffic. Outbound service is on Morrison Street. Inbound service is one block south on Yamhill Street. The 11th Avenue Terminus has three tracks connecting Morrison and Yamhill and is still used by various trains operating on the Blue and Red lines. In the downtown segment of the alignment, light rail tracks are not physically separated from vehicular traffic lanes but are differentiated by pavement treatment and rumble strips. Motorists are not permitted to drive on the tracks between crossings. Crossings are controlled by standard traffic lights. Train speeds typically operate at 15 mph in the downtown segment.

The next segment of the Blue line begins the extension opened to revenue service in 1998. This segment of the light rail alignment continues west, from the former terminus at SW 11th Avenue, westbound along SW Morrison Street, and eastbound on SW Yamhill Street. At the block bounded by SW Morrison Street and SW Yamhill Street, and SW 17th Avenue and SW 18th Avenue, the alignment turns south, and extends down the median of SW 18th Avenue to Collins Circle.

As in the eastside, downtown segment of the alignment, the light rail tracks are not physically separated from vehicular traffic lanes but are differentiated by pavement treatment and rumble strips. Motorists are not permitted to drive on the tracks. Crossings are controlled by standard traffic lights. Train speeds typically operate at 15 mph. At Collins Circle the routes turns west, down the south side of SW Jefferson St.

This segment is designated as semi-exclusive right-of-way and crossings are controlled by traffic lights. After passing under SW Canyon Road, trains enter a 3-mile tunnel. One subsurface station is located in this segment, at Washington Park/Oregon Zoo. The western tunnel portal is located adjacent to the Sunset Highway, at approximately SW 76th Avenue. This is exclusive right-of-way in a tunnel environment. Train speeds approach 55 mph. The rail line continues along the north side of the U.S. Highway 26 (Sunset Highway) to the northwest sector of the Highway 217 interchange. This area is a continuation of the exclusive right-of-way and train speeds approach 55 mph. The Sunset Transit Center Station and adjacent Park and Ride are located at the Highway 217 interchange. The line crosses under the Sunset Highway and continues along the Westside of Highway 217 to SW Cabot Street. At SW Cabot Street, the rail line turns west, passes by the north side of the Canyon Place Shopping Center, and enters the north side of the Beaverton Transit Center. This portion of the alignment is designated as

TriMet Document ID: SAF-001

Revision: 4

Revision Date: 1 July 2023



Page **101** of **143**

exclusive right-of-way, except for two gated grade crossings at 114th Avenue and 117th Avenue. Train speeds approach 35 mph in this area.

The route continues west, crossing SW Hall Blvd. and SW Watson Avenue before joining the former Burlington Northern Railroad (BNRR) alignment. The Willow Creek Transit Center and adjacent Park and Ride are located at SW 185th Avenue. The rail line continues west, along the BNRR alignment, for approximately 6.2 miles to the intersection of SE 12th Avenue and Washington Street in Hillsboro. This area is designated as exclusive right-of-way with periodic grade crossing protected by crossing gates. Train speeds approach 55 mph in this segment. The light rail route extends from SE 12th Avenue through downtown Hillsboro along Washington Street to the end of the alignment at Government Center, just west of 1st Avenue. This area is considered as non-exclusive right-of-way with mixed traffic. Auto traffic is permitted to make left turns from the LRT train way. Crossings are controlled by standard traffic lights and train speeds approach 20 mph.

Red Line

The Red Line began revenue service in September 2001 and extended service from Gateway Transit Center north 5.5 miles to the Portland International Airport. The Red Line route starts at Portland International Airport and serves 4 stations before joining the Blue Line route were it serves 24 passenger stations along the Banfield, CBD and on out to Beaverton before reaching the turn back at Beaverton Transit Center. The Red Line serves the Parkrose Transit Center on its extension.

The Red Line begins as a single-track section, just south of the Gateway Transit Center, that initially heads south at grade then enters into a sharp curve that crosses over the I-205 multiuse path and vehicle connector ramps between I-205 and I-84. Due to the configuration of the Loop Bridge train speeds have been restricted to 10 mph. The single-track segment continues to just north of the I-84 overcrossing where it turns into a double track configuration.

The area from the Loop Bridge through Rocky Butte and the existing cut and cover under the northbound lanes of I -205 is all protected right-of- way. Protective fencing separates the LRT from the pathway and existing fencing along I-205. Trains typically operate at 50 mph through this segment. The route continues from the cut and cover box into the center median of I-205 and continues on to the Parkrose Station's center platform.

TriMet Document ID: SAF-001

Revision: 4

Revision Date: 1 July 2023



Page **102** of **143**

Train speeds typically will operate at 55 mph through this segment. A walkway from the North end of the station's platform rises to meet a pedestrian bridge over the northbound lanes of I-205 to the existing Parkrose Park and Ride. North of the Parkrose Station, the rail line continues at grade in the median crossing under Columbia Blvd. and the UPRR Bridge. Just before the I-205 freeway crossing of the Columbia Slough, the fly-over bridge begins to elevate to cross over the southbound lanes of I-205. Train speeds on the fly-over bridge will typically be 35 mph. Trains service two side platforms in the Cascade Station Development, Cascades and Mt. Hood, before making the final stop at the Portland International Airport.

There is a single-track segment between the area of the Airport Post office and the terminal station. The west end of the LRT station platform is approximately one hundred feet east of the entrance into baggage claim area on the ground level. The track section leading into the Terminal Station has 5 speed trip zones controlled by ATS equipment and bumping posts are installed at the terminus. Speed restrictions into PDX Terminus begin at 30 mph and step down at 5 mph increments to 10 mph.

Yellow Line

The Yellow Line began revenue service in May 2004 and extended service from Rose Quarter Transit Center north 5.8 miles to the Portland Expo Center. The Yellow Line route starts at Portland EXPO Center and serves 10 passenger stations along its route, before joining the Green Line route through the CBD before reaching the turn back at Jackson. The Yellow Line has two Park and Rides on its extension.

The Yellow Line goes northward, just west of the existing Rose Quarter Transit Center, within a median strip of North Interstate Avenue between Multnomah Avenue and Fremont Avenue and is predominantly tie and ballasted track with segments of paved track. This area is considered semi- exclusive right-of-way and street crossings are controlled by standard traffic signals. Trains in this area operate at up to 35 mph.

The second segment of the line continues northward within a median strip of North Interstate Avenue between Fremont and Fenwick Avenue and is paved track. This area is also considered semi-exclusive right-of- way, with only authorized emergency vehicles allowed to enter the raised paved track alignment.

TriMet Document ID: SAF-001

Revision: 4

Revision Date: 1 July 2023



Page **103** of **143**

Street crossings are controlled by standard traffic signals. Trains in this area can operate at up to 30 mph. At Fenwick the yellow line makes the transition from center to side running and continues north just one more block at which time it enters a dedicated elevated light rail bridge structure called the Vanport Bridge. Trains reach operating speeds up to 55 mph in the long bridge section.

The last section of the Yellow Line runs in an exclusive right-of-way, between the rights- of-way of the I-5 Freeway and EXPO Road in a tie and ballasted track section. Trains service side platforms at Delta Park before making the final stop at the Portland EXPO Center Station. The track section leading into the EXPO Station has speed restricted curves controlling approach speeds and bumping posts are installed at the terminus. Train speeds within this segment reach 35 mph.

Green Line

The Green Line began revenue service in September 2009. The Green line route starts at Clackamas Town Center, through Gateway, and into the CBD. In the CBD, it travels north/south from Union Station to Portland State University. Approximately 8.6 miles of track were added for this project.

The I-205 Segment of the Green Line extends south along the I-205 corridor from approximately 1600 LF south of TriMet's existing Gateway Transit Center for 6.5 miles to the Clackamas Town Center. It includes eight stations and five parking facilities. The double-track, I-205 light rail extension begins at the north end with a fully interlocked double crossover that ties the I-205 segment into the existing Blue Line. Gateway Transit Center is on the Blue and Red Lines at the juncture of I-205 and I-84.

At Gateway Transit Center, the two existing lines and the new I-205 line share the existing passenger boarding platforms. The I-205 light rail extension parallels TriMet's Blue Line just north of Burnside Street where the Blue Line turns east. The I-205 alignment continues south on the east side of the freeway, passing under the overpass at Burnside. Two cut and cover box structures have been constructed under Stark and Washington Streets just to the east of the existing off-ramps.

The alignment continues at grade 1600 LF to the first station and surface Park & Ride facility, located adjacent to Main Street and the Main Street pedestrian overpass. From Main Street, the

TriMet Document ID: SAF-001

Revision: 4

Revision Date: 1 July 2023



Page 104 of 143

extension continues south through an at-grade gated crossing (Main Street Park & Ride access road) and pass under the Market Street overpass.

The alignment then curves slightly west and passes through an existing 450 LF transit way box structure through which the alignment transitions from the east to the west side of I -205. The extension continues at grade within an existing transit way corridor on the west side of I-205.

The I-205 extension continues under the Division Street overpass to a second station just south of the Division Street overpass. It then continues south onto a new structure crossing over Powell Boulevard to a station and surface Park & Ride facility south of Powell. South of the Powell Station the extension proceeds at grade to an at-grade station and surface Park & Ride facility north of Holgate Street.

Progressing south, the alignment passes under the existing Holgate overpass and continue 2600 LF on grade to Harold Street, where it will cross on an overpass. An at-grade station is located north of Foster Road. Upon leaving the station, the alignment crosses SE Foster Road and SE Woodstock Boulevard on structure. North of SE Foster Road, the light rail alignment is generally located within the existing transit way constructed by ODOT in conjunction with I-205. No designated transit way exists south of SE Foster Road.

South of SE Woodstock Boulevard, the alignment is generally located between I-205 and the existing multi-use path. 2000 LF south of Woodstock, the extension crosses the Springwater Corridor on a new overpass.

The alignment continues south over Johnson Creek on a new structure and then across Flavel Street at grade with a gated crossing, to the next station, at-grade just south of SE Flavel Street. The alignment continues south along I-205 and ascends onto a structured crossing over SE 92nd Avenue/SE Crystal Springs Boulevard intersection.

The descent from the intersection to grade occurs approximately 850 LF south, with the alignment continuing at the base of the I-205 berm, next to the existing bike path. The I-205 extension continues along the base of the existing berm at grade for roughly 2000 LF where grade separation begins for the crossing of SE Johnson Creek Boulevard on an overpass structure, located to the west of the existing I-205 ramps. A station and surface Park & Ride lot are located south of Conn Battin Road, after which the alignment descends to freeway grade and passes underneath the existing SE Otty Road overcrossing. The alignment continues at grade, between I-205 and the bike path under the SE Monterey Avenue overcrossing. After the undercrossing, the alignment begins its final descent behind the Clackamas Corner shopping center to a terminus station and parking structure in the eastern Clackamas Town Center

TriMet Document ID: SAF-001

Revision: 4



parking lot. The Clackamas Town Center Transit Center is located just south of the new parking structure with bus layovers on the ground floor of the garage.

The Portland Mall segment of the Project establishes LRT on the existing bus mall on SW 5th and 6th Avenues. The alignment diverges from the existing system at the west end of the Steel Bridge and runs between NW Glisan St. and the Union Pacific Railroad to Union Station. Westbound trains then turn onto Fifth Ave. and travel south through the downtown core, traversing 26 blocks from NW Irving St. to SW Jackson St.

The alignment crosses the existing east/west LRT tracks at SW Morrison and Yamhill Streets and the Central City Streetcar tracks at SW Market and Montgomery Streets. Southbound trains turn around south of SW Jackson St. and proceed northward along Sixth Ave., traveling back through downtown to Union Station and then east to join the existing system at the Steel Bridge. The alignment serves the highest density land use in downtown Portland, including core retail and business centers and major service and entertainment centers such as Amtrak Union Station, Greyhound Bus Station, Pioneer Place Mall, Pioneer Square, Keller Civic Auditorium, Arlene Schnitzer Performing Arts Center, and Portland State University.

The overall length of the Mall alignment is 3.4 miles of single track. Fourteen new stations were added (seven on Fifth Ave. and seven on Sixth Ave.), located at NW Hoyt St., NW Davis St., SW Stark St., SW Yamhill St., SW Madison St., SW Mill St., and SW College St.

Orange Line

The Orange Line, the newest light rail alignment, is an approximately 7.3 mile extension serving the CBD, the South Waterfront District, the Central Eastside Industrial District, Southeast Portland neighborhoods, the Milwaukie Town Center, and the urbanized portion of Clackamas County. The entire alignment is double-track to the existing regional light rail network. It adds 10 new stations, approximately 675 park-and-ride spaces, and an exclusive transit way between SW 1st Avenue and SE 8th Avenue as part of a new bridge across the Willamette River for pedestrians, bicycles, buses, light rail, and streetcar.

The extension connects with the Portland Transit Mall on SW 5th and SW 6th Avenues at SW Jackson Street and head east on SW Lincoln Avenue. Beginning at SW 1st Avenue, the alignment includes a transit way for buses and will veer south on an aerial structure generally along SW Moody Avenue to SW Porter Street in the South Waterfront District. A new bridge

TriMet Document ID: SAF-001

Revision: 4

Revision Date: 1 July 2023



Page 106 of 143

over the Willamette River, Tilikum Crossing Bridge, connects between SW Porter Street and SE Sherman Street adjacent to the Oregon Museum of Science and Industry (OMSI).

From OMSI, the transit way portion of the alignment continues generally south of the Union Pacific Railroad (UPRR) to SE 8th Avenue.

The light rail alignment then continues along the UPRR to SE 17th Ave, where it heads south on SE 17th Avenue to SE McLoughlin Boulevard. From SE McLoughlin Boulevard at SE 17th Avenue, the alignment continues south on the eastern edge of SE McLoughlin Boulevard to SE Tacoma Boulevard, where it follows the Tillamook Branch of the UPRR to Lake Road in Milwaukie. The alignment then crosses Kellogg Lake and SE McLoughlin Boulevard, following that road south to its terminus at SE Park Avenue. Park-and-ride facilities are located at stations near SE Tacoma (320 spaces) Boulevard and SE Park Avenue (355 spaces). The SE Tacoma facility is a surface lot. The SE Park facility is a structured garage.

13.4 Station Platforms

Stations generally consist of a platform or sidewalk extension, ticket vending and validating machines, shelters and information displays.

Station platform lengths are limited to approximately 200 feet due to the size of city blocks in downtown Portland. Boarding height is low-level, approximately 10 inches above top-of-rail.

Well-lit, minimally obstructed platforms allow good visibility for passengers and TriMet personnel. Street level stations have safety bollards and fences to prevent the intrusion of vehicular traffic on to station platforms, and to reduce the tendency for passengers to cross tracks in other than designated areas.

All stations are at street level except for Washington Park, Sunset Transit Center and Parkrose Stations, and the three stations along the Banfield Freeway – Hollywood (42nd), 60th, and 82nd Avenues. The Washington Park Station is located within the Robertson Tunnel.

TriMet Document ID: SAF-001

Revision: 4



13.5 Rail Operations and Maintenance Facilities

13.5.1 Operations Headquarters

Operations Headquarters facility is the center of operations for the light rail system.

The facility is located in Portland, Oregon. The building houses the Executive Director Transportation, bus transportation staff, the Operations Command Center for bus and rail operations, report facility for bus operators and facilities maintenance departments.

These departments are responsible for bus and rail operations and field supervision. Rail transportation and maintenance staffs are located at the Ruby Junction Rail Facility in Gresham, Oregon and the Elmonica Rail Facility in Beaverton, Oregon.

The Operations Control Center, located within the Operations Headquarters facility, has the responsibility and capability to monitor and control operations of the rail system and to handle emergencies that might arise. The OCC is continuously staffed during all hours, 7 days a week. Communication equipment allow Controllers to speak directly with train operators and maintenance personnel, as well as police, fire, and rescue personnel.

The following functions are performed from the OCC:

- Create and distribute train orders and special instructions. Monitor train movements and adherence to schedules.
- Monitor and acknowledge signals, traction and electrical power, fare collection, communications, and elevator system status and alarms.
- Provide 800 MHz radio communications with LRV operators and key staff to provide advance warning and coordination action with other agencies.
- Provide telephone communications with key staff in yard, crew room and in tunnel sections. Initiate route requests to the signal system.
- Initiate requests to open DC feeder breakers. Provide transit text messages via reader boards.

Additionally, the OCC is able to supervise and control the following functions within the Robertson Tunnel:

- Initiate the operation of any of nineteen pre-defined ventilation operating modes as dictated by train direction of travel, fire zone and passenger evacuation direction planned.
- Transmit requests to close specific fire doors on the Washington Park station platform.
- Transmit requests to alter the elevator control mode.
- Transmit a request to open the fire protection standpipe flow valves.
- Provide emergency communications with emergency responders via telephone.

9

TriMet Document ID: SAF-001

Revision: 4

Revision Date: 1 July 2023

Page 108 of 143

- Monitor the state of tunnel emergency control panels located in the Operations room at the Washington Park station.
- Provide public announcements in the Washington Park Station.

13.5.2 Ruby Junction Operations Facility

The Ruby West Vehicle Storage & Maintenance Facility is a 1-story, 2-bay repair facility for the maintenance and storage of non-revenue service vehicles. The facility includes an inspection bay and hydraulic lifts. Ruby West also includes a wash bay for the light rail vehicles.

MOW resides in the Ruby South building. Signals, Overhead Contact System (OCS), Substation, Landscaping and Rail Facility staff work out of this facility. This staff is responsible for maintenance of all systems that allow the train to operate. LRV Maintenance has a flat bay for metalwork. The body shop and paint booth is located in Ruby South. The facility has service pits, cranes and other equipment necessary for servicing and maintaining the rail vehicles. Catwalks allow access to the roof of the vehicles. In addition, this facility has a paint booth.

Tracks in the yard area surrounding the Ruby Junction and Elmonica facilities provide space for the storage of light rail vehicles (LRVs) not in service, and enables movement of LRVs to/from the mainline and through the maintenance shop and car washer. A test track on the east side of the Ruby Junction yard allows testing of brake and electrical systems of LRV's following repairs and prior to placing back in service. Both Ruby Junction and Elmonica facilities have service pits, cranes and other equipment necessary for servicing and maintaining the rail vehicles. Catwalks allow access to the roof of the vehicles. There are storage spaces for spare parts and units required for the maintenance of rail facilities and equipment.

13.5.3 Elmonica Operations Facility

The Elmonica Operations Facility is a mixed-use building with office space and an LRV maintenance area. The building houses rail operations staff, report facility for train operators, and maintenance of way (MOW) and rail equipment maintenance staff. The maintenance area consists of maintenance bays, in- floor vehicle jacks, storage tracks, a blowdown pit, and a wash bay. Catwalks allow access to the roof of the vehicles. The building is covered by a complete automatic fire sprinkler system. The yard area surrounding the operating facility contains the trackage that provides the space for storage of cars not in service and enables movement of vehicles to and from the mainline and through the maintenance shop and car washer.

TriMet Document ID: SAF-001

Revision: 4



13.6 Track

There are three general types of track and special appurtenances utilized on the TriMet system:

- 1. Ballasted Track comprised of 115 lb. AREA rail installed on either timber or concrete ties placed in a ballast track bed. This type of track may include short walls to contain the ballast. Drainage can include underdrains or trackside ditches. The rail is fastened to the ties with track spikes or I spring clips (Pandrol clip). This type of track is utilized on the private right-of-way portions of the mainline. Ballasted track is also typically used to construct storage tracks at the maintenance facilities.
- 2. Direct Fixation Track consists of 115- lb. AREA rail fastened directly to cast-in-place track plinths. The rail rests on resilient plates, called direct fixation fasteners, which are in turn fastened to the plinths through the application of bolts. This type of track is used in selected areas of at-grade private ROW and viaduct structures. Track in TriMet's Robertson Tunnel is a variation of direct fixation track that utilizes precast concrete blocks instead of direct fixation fasteners.
- 3. Embedded Track. This track consists of 115-lb. AREA rail, or Ri 59 girder rail. The rail is encased in a rubber boot or elastomeric rail support material and embedded in concrete. This type of track is primarily utilized in locations where "in-street" running occurs.

Crossover tracks and pocket tracks are located at suitable locations to permit trains to turn back at both ends of the system and at selected mid-line locations. Terminal and pocket tracks are used for holding spare vehicles during special events and provide capability for the temporary storage of malfunctioning trains.

13.7 Tunnel

The tunnel is a twin-bore; the two bores are connected by 19 cross –passages located approximately 750 feet apart from each other. Each cross-passage is protected by 2 pairs of double egress 1-1/2 hour fire rated doors with exit devices. A 30-inch (minimum) wide walkway at 10 inches above top of rail (TOR) is provided on the inside (left side) of each tunnel bore for routine maintenance access and emergency egress.

13.7.1 Standpipe System

The standpipe system has fill points at the Washington Park Station head house and the West Vent shaft building, which can be filled locally or remotely from the Washington Park or the Ruby Junction Command Center. Emergency lighting is provided to permit passenger egress from the station and tunnel areas during a loss of utility power.

TriMet Document ID: SAF-001

Revision: 4

Revision Date: 1 July 2023



Page 110 of 143

13.7.2 **Station**

The station consists of two 200 feet long platforms connected by diagonal cross passages and elevator lobbies at the east and west ends. Platform lobby areas and diagonal cross passages are equipped with fire rated doors on each side. The OCC remotely controls the doors. During an emergency, the doors to the incident platform are closed to isolate it and keep smoke and heat away from the non-incident platform areas. Two vertical shafts connect the platform level with the head house structure at the surface. Each shaft includes two high-speed elevators, station air ducts, tunnel ventilation fan ducts, and exit stairs. The head house structure includes the elevator entrances, fan rooms, electrical rooms, and an Operation Room. The Operations Room supplements some of the control functions of the OCC at Ruby Junction and will be use during emergency incidents and during high station use periods.

13.7.3 Operations Room

The Operations Room is an emergency control center located within Washington Park Station. TriMet and emergency response personnel staff the room during emergency incidents. It may also be staffed during high station use periods. If communication is lost between Ruby Junction and the tunnel, a Supervisor is dispatched to the Operations Room and will remain on site until communications have been restored. In the event that any of the Tunnel Fire/Life Safety and Security equipment needs to be activated, the Supervisor on site will do it through the onsite control panels.

13.7.4 Tunnel Ventilation

The goal of the tunnel and station ventilation system in a fire or smoke emergency is to:

- Assist in the safe evacuation of passengers from a disabled train and provide emergency personnel with access to the site, by controlling the movement of both smoke and heat.
- Supply outside air in the evacuation path and provide airflow in sufficient quantities to prevent back flow of hot, smoke-laden air.
- Facilitate purging of smoke after a fire or smoke incident.

An electronically supervised and zoned fire detection alarm and control system serves the Washington Park station and the West Ventilation shaft. The system consists of a Fire Management Panel, a Fire Alarm Relay Panel, and other support equipment/devices such as

TriMet Document ID: SAF-001

Revision: 4

Revision Date: 1 July 2023



Page 111 of 143

manual alarm pull station, smoke and heat detectors, elevator recall, gaseous fire suppression systems, sprinkler water flow switches, fire water valves and fire door release.

13.8 Light Rail Vehicles (LRV)

TriMet operates the light rail vehicle fleet to handle the ridership demands. The light rail vehicle fleet consists of self-propelled, six axles, articulated, electrically powered rail cars. Each car is completely equipped for bi- directional operation except for the Type 4 and Type 5 LRVs.

The vehicles are capable of multiple unit operation of up to four cars, using any combination of cars, except for the Type 4 and Type 5 LRVs, of which only two may be coupled. Operations, however, are restricted to two cars due to the short blocks in downtown Portland. The vehicles are powered by means of an OCS, which supplies 750 volts DC electricity to power the cars. The light rail vehicles are capable of speeds up to 55 mph, with an average speed of 21 mph. The light rail cars are designed to be "fail safe" so that failure of any safety critical component automatically stops the train or causes it to run at a safer, more restrictive speed.

Train design prevents car movement if a side door is not closed and locked. Passengers, however, can open car doors to disembark a train during an emergency. Additionally, in the event the operator fails to regain control of the light rail vehicle the "dead man" feature is activated; an irretrievable brake application is initiated.

Fire resistant materials are used throughout the cars and fire extinguishers are provided. Emergency battery power provides communication, emergency car lighting, and headlights and taillights if traction power is lost. The on-board public address system allows the Operator to communicate emergency instructions or other information to passengers inside or persons outside the vehicle.

TriMet Document ID: SAF-001

Revision: 4



Series	Description	From	То	Mfr	Yr
Type I	High Floor LRV	101	126	Bombardi er	1983-86
Type II	Low Floor LRV (LFLRV)	201	252	Siemens	1995-99
Type III	LFLRV	301	327	Siemens	2002-04
Type IV	LFLRV	401	422	Siemens	2008-09
Type V	LFLRV	501	518	Siemens	2015

Total LRV Fleet = 145

13.9 Traction Electrification System (TES)

A nominal 750-volt direct current (VDC) traction power system, consisting of a power conversion and distribution system, provides propulsion to the light rail vehicles. High voltage alternating current (12.5 kVAC) is converted to 750 VDC at substations and is then fed through protective switching equipment to the distribution system. The distribution system is composed primarily of a contact wire above each track, together with associated feeder cables, support poles, and other components. To provide power reliability, adjacent substations supply each segment of contact wire with electrical power.

The OCS consists of all equipment from the interface with the traction power substation positive feeders to the interface with the light rail vehicle pantograph. All OCS equipment is energized at a nominal 750 VDC and is double insulated. A minimum of two levels of electrical insulation is provided between the contact wire and a line pole or other grounded structure.

The OCS system includes the following types of configurations:

Single contact fixed termination system consists of a single contact wire with fixed terminations. The contact wire is supported by t cross-spans, head spans, cantilevers, and shop support. This system is used in the maintenance facilities and storage yards and interfaces with the simple auto tensioned catenary on the yard lead tracks.

TriMet Document ID: SAF-001

Revision: 4

Revision Date: 1 July 2023



Page 113 of 143

- Weight tensioned single contact wire or trolley wire system consists of a single contact
 wire tensioned by means of counterweights or spring tensioners and supported from
 cross- spans by rollers and bridles or from cantilevers. This system is used exclusively
 in the downtown Portland CBD and downtown Hillsboro (10th Street to Government
 Center) environments.
- Simple fixed termination catenary system consists of both a contact and messenger
 wire with fixed terminations. This system interfaces with the single contact wire auto
 tensioned system near the East Portal of the tunnel and continues through the 3-mile
 tunnel interfacing with weight tensioned catenary system in the West Portal area. The
 catenary is supported from cantilevers and tunnel roof supports.
- Simple auto tensioned catenary system consists of both a contact and a messenger wire tensioned by means of counterweights. Messenger wire is suspended from cantilever arms, head spans, or bridge supports. The contact wire is supported from the messenger wire by hangers at regular intervals to produce a contact surface nearly parallel to the top of the rails. The route covered by this type of catenary system is mainly open track. This system runs from the terminus in Gresham to Rose Quarter, where it interfaces with the auto tensioned single contact wire system. The system resumes west of the tunnel and continues to 10th Avenue in Hillsboro. Additionally, the 5.5- mile Airport MAX extension, the 5.8-mile Interstate MAX extension and the 6.6-mile I-205 Green Line extension employ this system type.

Some modifications to these common systems include the catenary system at Sunset Transit Center, which has been modified to accommodate the cut and cover box and tight radius curve, with the inclusion of messenger and contact wire tension reducers for each track at the beginning and end of the area. A double crossover incorporates a single fixed termination contact wire system because of clearances and wiring arrangements. The catenary arrangements at Rocky Butte Tunnel and Greeley overpass employ parallel contact wires in limited clearance area.

13.1015kV System

The 15kV system provides power for running the trains and all systems within the tunnel. The system includes:

TriMet Document ID: SAF-001

Revision: 4

Revision Date: 1 July 2023



Page 114 of 143

- Approximately six miles of multi-conductor, metal-clad cable throughout each of the two tunnel tubes and up the vertical shafts at the West Vent Shaft and Washington Park Station.
- Multiple sections of metal-clad switchgear at the East Portal, West Portal, West Vent Shaft and Washington Park Station.
- A 750kVA single-ended unit substation at the West Vent Shaft and 2000 kVA doubleended unit substation at the Washington Park Station. A unit substation at the Sunset Transit Center.
- All TES substations have DC breakers and separate disconnect switches for individual track sections. Various AC and DC circuit breakers protect substation equipment.

When a fault or overload occurs, circuit breakers and relays operate automatically to disconnect power instantaneously. Additionally, the circuit breakers and relays can be controlled from panels within the substations. If a fault occurs on the AC side of the equipment, the feeders disconnect. Normal operation, however, can be maintained with the DC breakers closed, acting as a tie station. Battery backup for ten hours is provided for control equipment in the substation, in the event of loss of supply power.

The Operations Command Center can remotely open the DC circuit breakers at each TES substation to isolate each electrical section. For safety reasons, these breakers cannot be remotely closed. They must be manually closed by qualified technicians. The DC circuit breakers that feed each electrical section within the tunnel, however, can be opened and closed remotely by the Operations Command Center or at the operations catenary control panel located at the Washington Park Station. Additionally, each substation has an emergency shutdown disconnect that opens the AC and DC breakers and transfers the signal to the adjacent substations causing the OCS to be disconnected from the power supply. The emergency shutdown disconnect can only be activated at the substation itself.

To provide operational flexibility, the overhead is divided in sections, which are separated by section insulators, insulated overlaps or air brakes. Pole mounted switches near the section insulators enable the power from a specific section of track to be de-energized.

13.11Signal System

Railroad signal techniques are used to enhance safety and improve efficiency in the operations of trains. Circuit design conforms to the "American Railway Signaling Principals and Practices" of the AAR Communications and Signals section.

TriMet Document ID: SAF-001

Revision: 4

Revision Date: 1 July 2023



Page 115 of 143

Signal system functions include:

- Protection and control of track switches
- Protection and control of bi-directional train operation
- Protection for following trains operating with the normal current of traffic Highway grade crossing warning.

The signal system includes:

- An automatic block signal (ABS) system to satisfy both present and future headway requirements.
- An automatic train stop (ATS) system that automatically applies the train-braking systems if a train passes a red signal.

Train to wayside communications (TWC) system to:

- Automatically call routes through interlockings.
- Update the Operations Command Center computer system as to the locations of light rail vehicles.
- Pre-empt intersection traffic control signals.
- Call (request for routing) switches in TriMet's Ruby Junction and Elmonica Operations Facility yards.
- Speed control zones, where train entry speed into sharp curves and/or passenger stations is controlled and enforced using Automatic Trip Stops.
- Grade crossing warning systems at highway grade crossings.

The purpose of the ABS system is to automatically control train operations and provide safe clearances and stopping distances in areas of high-speed train operations (Up to 55 mph).

The ABS system is used in the following segments:

- Blue Line
 - Eleven-Mile Avenue to the Gresham Terminus
 - Lloyd Center Station to Gateway Transit Center, along the Banfield Freeway East Portal of Robertson Tunnel to Hillsboro
- Red Line
 - System extension from Gateway Transit Center to Portland International Airport.
- Yellow Line
 - System extension from Rose Quarter to Albina Kenton to Expo
- Green Line
 - Gateway to Clackamas Town Center
- Orange Line
 - Holgate Ave to Park Ave

9

TriMet Document ID: SAF-001

Revision: 4

Continuous track circuits throughout the block and an area (overlap) control signals not less than the safe braking distance in advance of the next signal. Safe braking distances are calculated using a two- second vehicle reaction time, a deceleration rate on level tangent track of 1.95 mph, and a 35 % (distance) safety margin.

Track circuits for train protection are shunt-type, phase selective, 60 or 100Hz, with impedance bonds and two- element vane relays. The TriMet ABS system uses multi-aspect signals.

In addition to track circuits for the detection of train occupancy, signals are controlled by the condition of any track switch in the block or overlap.

A red signal is displayed, in the block or overlap, when any of the following conditions occurs:

- A leading train is occupying the track.
- The switch points are not in position for safe train movement. A hand-operated switch is not in the fully normal position.
- A switch-and-lock movement is not fully locked.
- Electric switch-locking arrangements are not normal and locked.
- The selector lever of a dual-control switch-and-lock movement is not in "MOTOR" position.
- No signal displays an aspect less restrictive than the approach when the next signal in advance displays an aspect requiring a stop.
- Three-aspect, non-interlocked signals display a "proceed" aspect when the next signal in advance displays an approach aspect.
- Interlockings are provided for the protection of all powered switches. Detector time, route and approach locking is provided. Detector locking remains in effect for a minimum of five seconds after the slow pick-up track repeater relays close their front contacts.
- The signaling system is bi-directional in the Robertson Tunnel, in areas of single track (e.g., Redline near the Airport), and at the various line terminals (e.g. Expo, Portland Airport). Bi-directional operations on other areas of the line are performed using manual blocks.
- A more detailed explanation of the signal system may be found in the Rail Transportation Standard Operating Procedure (SOP) 401, "Automatic Block Signal System (ABS)".
- All interlocking signals and ABS signals, as well as some selected signals in paved track sections, are equipped and enforced with automatic train stops (ATS). The ATS system provides safety assurance by not permitting a train to occupy a segment of track already occupied by another train in ABS territory, thus not allowing train speed to exceed predetermined safe limits or inappropriate position of a switch.

TriMet Document ID: SAF-001

Revision: 4

ATS protection is accomplished through car borne and wayside ATS equipment. The wayside trip stop is a magnet that is always active, unless the signal governing movement over the magnet is displaying a permissive aspect. If a train violates a red aspect, it is automatically tripped by the ATS, placed in an irretrievable maximum brake to zero, forced to wait at rest for 20 seconds, and an on- board counter is indexed. Standard operating procedure is that train operators are to report immediately any trip stop violation to the Operations Command Center. The LRVs include the feature that automatically annunciates a trip stop.

Violation to the Operations Command Center via the 800 MHz radio system. A Train-to-Wayside Communications (TWC) system is used as a primary method of entering route and switch requests. The TWC system consists of a wayside transceiver and an LRV carried transponder. Thumb-wheel switches and push buttons in each LRV cab are provided to train operators to enter the route number and train number and other requests such as switch call and traffic sign preempt call. TWC wayside equipment is provided at all interlockings, at all passenger stations adjacent to highway crossings, and at all power switches in the yard.

Crossing gates and flashing signals are used to control grade crossings along the right-of-way in the following segments:

- Eleven-Mile Avenue to Cleveland Avenue (Blue Line) SW 114th in Beaverton to SE 12th Avenue, (Blue Line) Cascades Station to Portland Airport, (Red Line)
- Main Street station park and ride access road, (Green Line) Flavel Street (Green line)
- OMSI to Park Ave, except at segment between SE Pershing to SE Mall (Orange Line)

The operation of the crossing gates and flashing lights is initiated by the presence of a train approaching the grade crossing. In addition to the crossing-gate approach circuits, island circuit are used to ensure that the gates will be lowered and remain lowered when a train occupies that section of track, with in the crossing area. There are a total of thirty-six gated crossings.

In the Burnside Street, Portland Central Business District, Holladay Street and Hillsboro downtown operating areas, a pre-empt traffic signal system is in effect. The system prioritizes train movements through signalized intersections through the train-to-wayside communication system. Upon detection, a signal is sent to the traffic controller to give a clear movement signal to the LRV. All conflicting traffic movements are stopped until the train clears the intersection.

13.12 Communication System

The communications system provides a means of exchanging information in real time between the OCC and light rail passenger stations, tunnel sections, Washington Park Operations Room,

TriMet Document ID: SAF-001

Revision: 4

Revision Date: 1 July 2023



Page 118 of 143

wayside TES substations, train signals rooms and communications rooms. This enables the OCC to supervise the entire TriMet light rail system.

Intrusion detection systems have been installed at a few key locations on the light rail system. A zoned summary alarm is sent to the OCC should the system detect an intrusion.

The OCC is also able to monitor station platforms, elevators, and lobbies by means of CCTV cameras. The OCC also has the capability to inform and advise passengers by means of reader boards (text messaging). Transit Tracker signs can display "text only" or "text with audio" (the sign automatically speaks any text that is displayed on the sign. Reader boards are being phased out and replaced by the Text and Audio capable Transit Trackers. CCTV and/or Transit Trackers are available at many stations.

Radio transmission is through a 700 MHz radio network. The OCC is linked to the Portland's 911-control center. The radio system provides a communication link between train operators, rail/road Supervisors, and maintenance personnel.

13.13 Bus System

13.13.1 Operation:

TriMet operates 668 transit buses to handle ridership demands of 198,000 weekday trips throughout the urbanized tri-county area.

Eighty-three bus routes serve TriMet customers; most of the lines are routes radiating from downtown Portland. The Portland Mall consists of exclusive lanes for buses on 11 blocks each of Southwest Fifth and Sixth Avenues in the heart of the downtown area.

Buses traverse 75,891 service miles on a typical weekday.

The Portland Mall/Central Business District consists of exclusive lanes for buses that extend south on SW Fifth Avenue and north on SW Sixth Avenue in the heart of downtown. Other lines serve as cross-town feeder routes to the light rail system. Bus lines operate 22 hours a day, seven days a week. During peak hours, most routes operate every 5 to 15 minutes. Off-peak, most buses operate on 20-to-30-minute headways. Mini- buses provide community-based transit service to residential or business loops in Beaverton, Gresham, and Oregon City.

TriMet Document ID: SAF-001

Revision: 4

Revision Date: 1 July 2023



Page 119 of 143

13.13.2 **Bus Fleet**

The number of buses in TriMet's bus fleet is determined by the projected annual bus schedule requirements with an additional 15% for spares to account for buses in maintenance and inspection or awaiting repairs. All TriMet buses are equipped with fire extinguishers and two-way radios for emergency communications. Buses also have silent alarms for operator/passenger protection. A bus-barrier pilot was initiated in 2017, and expanded in 2018 to restrict the unwanted entry of individuals and objects into the workstation area or bus operators. This program was reassessed during COVID and a project was initiated in 2022 to upgrade the bus barriers throughout the fleet, work continues through 2023.

The fleet consists of the following buses:

TriMet Bus Fleet Inventory and Specifications															
Fleet/ Length	Units Procured	Units Remaining	Series # From-To	Mfr	Year	Model	Engine	Transmission	Lift/ Ramp	Seating Capacity	Standing Capacity	Width	Length	Height	Wheel Base
#52 - 40'	60	25	2501-2560	NFI	2000	D40LF-SR664	ISC	D863.3T-Dr	Ramp	39	56	102"	480"	110"	293"
#53 - 40'	2	0	2561-2562	NFI	2002	D40LF-SR721	ISL	Allison	Ramp	39	56	102"	480"	110"	293"
#54 - 40'	55	0	2601-2655	NFI	2002	D40LF-SR836	ISL	D864.3E 4-spd	Ramp	39	56	102"	480"	110"	293"
#55 - 40 ′	25	25	2701-2725	NFI	2003	D40LF-SR882	ISL	D864.3E 4-spd	Ramp	39	56	102"	480"	110"	293"
#56 - 40'	39	39	2801-2839	NFI	2005	D40LF-SR958	ISL/Pegasus	D864.3E 4-spd	Ramp	39	56	102"	480"	110"	293"
#57 - 40 '	40	40	2901-2940	NFI	2009	D40LF-SR1301	ISL/Pegasus	D864.5E 4-spd	Ramp	39	56	102"	480"	110"	293"
#58 - 40'	51	51	3001-3051	Gil	2012	G27D102N4	ISL	D864.5E 4-spd	Ramp	39	56	102"	480"	123"	279"
#59 - 40'	4	4	3052-3055	Gil	2012	G30D102N4	ISB	BAE HybriDrive	Ramp	39	56	102"	480"	138"	279"
#59 - 40'	4	4	3056-3059	Gil	2015	G30D102N4	ISB	BAE HybriDrive SUPER	Ramp	39	56	102"	480"	138"	279"
#60 - 40'	70	70	3101-3170	Gi1	2013	G27D102N4	ISL	D864.5E 4-spd	Ramp	39	56	102"	480"	123"	279"
#61 - 40'	60	60	3201-3260	Gil	2014	G27D102N4	ISL	D864.5E 4-spd	Ramp	39	56	102"	480"	123"	279"
#61 - 40'	8	8	3261-3268	Gil	2015	G27D102N4	ISL/Pegasus	D864.5E 4-spd	Ramp	39	56	102"	480"	123"	279"
#62 - 40'	30	30	3301-3330	Gil	2014	G27D102N4	ISL/Pegasus	D864.5E 4-spd	Ramp	39	56	102"	480"	123"	279"
#63 - 29'	22	22	3401-3422	Gil	2015	G27E102N2	ISL/Pegasus	D864.5E 4-spd	Ramp	23	40	102"	348"	123"	170"
#64 - 40'	77	77	3501-3577	Gil	2016	G27D102N4	ISL/Pegasus	D864.6E 4-spd	Ramp	39	56	102"	480"	123"	279"
#65 - 40'	50	50	3601-3650	Gi1	2016	G27D102N4	ISL/Pegasus	D864.6E 4-spd	Ramp	39	56	102"	480"	123"	279"
#66 - 40'	57	57	3701-3757	Gil	2017	G27D102N4	ISL/Pegasus	D864.6E 4-spd	Ramp	39	56	102"	480"	123"	279"
#67 - 40 '	5	5	3801-3805	NFI	2018	Excelsion	Electric	N/A	Ramp	40	56	102"	492"	127"	282"
#68-40'	64	64	3901-3964	Gil	2018	G27D102N4	ISL/Pegasus	D864.6E 4-spd	Ramp	39	56	102"	480"	123"	279"
#69-40'	71	71	4001-4071	Gil	2019	G27D102N5	ISL/Pegasus	555 (015 VIII) 7 (4 15)	Ramp	39	56	102"	480"	123"	279"

13.13.3 **Bus Dispatch Center**

The Bus Dispatch Center, part of the OCC, is in the Operations Headquarters facility and is equipped to maintain radio contact with the active fleet.

TriMet Document ID: SAF-001

Revision: 4

Revision Date: 1 July 2023



Page 120 of 143

The Dispatch Center acts on operator requests for maintenance or emergency assistance, and coordinates accident responses by TriMet and local emergency response personnel. The center also coordinates bus service support required because of extended disruption of light rail service.

13.13.4 Yard/ Maintenance Shops

TriMet maintains four combination yard/maintenance shops:

- 17th Street
- Powell
- Merlo Road
- Center Street

These facilities serve as dispatch points for bus service and provide for the cleaning, inspection, and maintenance of buses. Each shop has the facilities, tools and equipment for bus repair and overhaul. The Center Street and Merlo Road facilities have the facilities to repair major damage. Center Street has the additional facilities for engine and transmission rebuilding.

13.13.5 FX Line Bus Rapid Transit (BRT) Description

The new FX Line is a 15-mile Bus Rapid Transit (BRT) project in Portland, Oregon. The alignment extends from the north end of downtown Portland to Gresham's Cleveland Park and Ride via the



TriMet Document ID: SAF-001

Revision: 4

Revision Date: 1 July 2023



Page 121 of 143

Division Street corridor (see diagram below). Improvements will reduce travel times up to 20 percent.

Major features include:

- 60-foot articulated three-door buses with room for 45 percent more riders than standard TriMet buses with multiple-door boarding for quicker stops, accessible boarding for mobility devices, and spaces on-board for bicycles.
- Bus layover site adjacent to the Greyhound Bus station in Portland's Old Town/Chinatown area.
- Integration of DTP into existing bus stops along the Transit Mall and Orange Line at Lincoln St, Moody/ South Waterfront, and OMSI.
- 66 new bus station platforms with amenities such as weather protection, signage, and lighting. Existing downtown bus station signage will be modified.
- Stations located where rider demand is greatest, minimizing travel times while providing important transit connections.
- A range of platform typologies that work within the context of inner, middle, outer Division, and Gresham.
- Custom station shelters, furnishings amenities, signage, and lighting.
- Improved pedestrian crossings at stations that enhance safety for people traveling across and along Division.
- Physically protected bicycle lanes from 82nd Avenue to 174th Avenue.
- Reconfigured major intersections, including 82nd, 122nd, 148th, and 162nd.
- Signal enhancements, including signal interconnect and Transit Signal Priority—traffic signals that prioritize bus and emergency vehicle travel, getting riders to their destinations faster.
- Reconfiguration of TriMet's Cleveland Park and Ride in Gresham to allow for east terminus bus layovers.
- A Willamette River crossing over the Tilikum Bridge.

13.14 Paratransit System Operations

TriMet operates a fleet of 254 lift-equipped mini-buses and 15 sedans used to deliver LIFT service. LIFT provides approximately 3800 weekday rides, 1400 rides on Saturday and 1300 rides on Sundays and Holidays. Lift provides service between 4:30am and 2:30 am, seven days per week, 365 days per year.

TriMet Document ID: SAF-001

Revision: 4



The LIFT fleet buses are equipped with Ricon, Braun or Maxon lifts, are 25 feet in length, and have a life cycle of 10 years. It is TriMet's goal to maintain a minimum 15% spare ratio for the overall LIFT fleet.

13.14.1 Lift Dispatch Center

The TriMet LIFT Program operations include a central dispatch center, a central maintenance garage and three transportation centers. LIFT Central Dispatch, located at the NELA facility in NW Portland receives ride requests, schedules, and dispatches rides; and responds to customer contacts. LIFT Central Maintenance also located at the NELA facility performs all vehicle maintenance, excluding those minor maintenance activities specifically outlined as the responsibility of the LIFT Transportation. Two additional transportation facilities are in SE Portland and Beaverton.

13.15Transit Centers, Park & Rides and Parking Garages

TriMet maintains 18 transit centers, 70 park and ride lots and approximately 900 bus shelters. The transit centers are in important hub locations for multiple bus lines or multiple bus lines and light rail stations. Forty-three (43) of the Park and Ride lots are shared-use facilities; often, church parking lots are made available to transit users during the workweek. TriMet owns and maintains an additional 27 Park and Ride lots. Additionally, TriMet owns and operates four multi-level parking garages.

- The Gresham Garage is a 4-story park & ride facility with approximately 500+ parking spaces. The building is of Type-II, 1-hour construction with a Class I dry standpipe system.
- The **Sunset Transit Center Parking Garage** is a 3-story park & ride facility with approximately 595 parking spaces. The building is of Type-II, 1-hour construction with a Class I dry standpipe system. Attached to the upper level of the garage is a pedestrian over-crossing structure spanning US Highway 26, providing access to the Sunset Transit Center for foot traffic.
- The **Gateway Transit Center Garage** is a 4-story park & ride facility with approximately 400+ parking spaces.
- The Clackamas Transit Center Garage is a 4-story park & ride facility with approximately 700 parking spaces.

TriMet Document ID: SAF-001

Revision: 4



13.16 Interface with Portland Streetcar

Portland Streetcar is managed and Operated by the City of Portland and is supported by TriMet. TriMet supplies Rail Operators, Supervisors and Rail Maintenance Staff. In addition, TriMet maintains the trackway and OCS.

MAX and Streetcar tracks intersect in eight locations:

- 5th and Market
- 5th and Montgomery
- 6th and Mill
- 6th and Market
- 10th and Morrison
- 10th and Yamhill
- 11th and Morrison
- 11th and Yamhill

All eight locations are signalized.

14.0 Reference: Acronyms

ASP	Agency Safety Plan.	(aka Public Transit Agenc	v Safetv Plan "PTASP")

ATU Amalgamated Transit Union

ALARP As Low As Reasonably Practicable
BIL Bipartisan Infrastructure Law

CBD Central Business District
CFR Code of Federal Regulations

CAP Corrective Action Plan

FRA Federal Railroad Administration
FTA Federal Transit Administration

IIJA Infrastructure Investment and Jobs Act

IIJASC Infrastructure Investment and Jobs Act Safety Committee

KPI Key Performance Indicators

LRT Light Rail Transit LRV Light Rail Vehicle

MAX Metropolitan Area Express

MOW Maintenance of Way

NTSB National Transportation Safety Board

9

TriMet Document ID: SAF-001

Revision: 4

Revision Date: 1 July 2023

Page 124 of 143

OAR Oregon Administrative Rules
OCC Operations Command Center

ODOT Oregon Department of Transportation

OTS On-Track Safety

PHA Preliminary Hazard Analysis

ROW Right of Way

RSA Request for Safety Assessment

SMS Safety Management System SRM Safety Risk Management

SSOA State Safety Oversight Agency SSPP System Safety Program Plan TAM Transit Asset Management

TCRC Transit Change Review Committee

TriMet Tri-County Metropolitan Transportation District of Oregon



TriMet Document ID: SAF-001

Revision: 4

15.0 Reference: Definitions

Acceptable Risk A tolerable level of risk to people and property.

Accident An event that involves any of the following: A loss of life; a report of a serious injury to a person; a collision of public transportation vehicles; a runaway train; an evacuation for life safety reasons; or any derailment of a rail transit vehicle, at any location, at any time, whatever the cause.

Accountable Executive A single, identifiable person who has ultimate responsibility for carrying out the Public Transportation Agency Safety Plan of a public transportation agency; responsibility for carrying out the agency's Transit Asset Management Plan; and control or direction over the human and capital resources needed to develop and maintain both the agency's Public Transportation Agency Safety Plan, in accordance with 49 U.S.C. 5329(d), and the agency's Transit Asset Management Plan in accordance with 49 U.S.C. 5326.

Administrator The Federal Transit Administrator or the Administrator's designee.

Change Management Managing changes in process, plans, and baselines by identifying and documenting the change(s); reviewing, analyzing, and deciding for the change request; and ensuring the request is approved, implemented, and communicated.

Configuration Management Managing change in specifications, by identifying the configurable items, such as specifications; recording and preparing a report for all configurable items; ensuring the request to reconfigure a system is approved, implemented, and communicated; and verifying and conducting a review of all configurations, per the requirements.

Corrective Action Plan A step-by-step plan of action that is developed to achieve targeted outcomes for resolution of undesirable actions.

TriMet Document ID: SAF-001

Revision: 4

Revision Date: 1 July 2023



Page 126 of 143

Chief Safety Officer An adequately trained individual who has responsibility for safety and reports directly to a transit agency's chief executive officer, general manager, president, or equivalent officer.

Equivalent Authority An entity that carries out duties similar to that of a Board of Directors, for a recipient or sub-recipient of FTA funds under 49 U.S.C. Chapter 53, including sufficient authority to review and approve a recipient or sub- recipient's Agency Safety Plan.

Event Any Accident, Incident or Occurrence

Hazard Any real or potential condition that can cause injury, illness, or death; damage to or loss of facilities, equipment, rolling stock, or other infrastructure of a public transportation system; or damage to the environment.

Hazard Analysis The formal activities to analyze potential consequences of hazards during operations related to provision of service.

Hazard Identification The formal activities to identify potential hazards during operations related to provision of service.

Imminent Danger Exposure to airborne contaminants that is likely to cause death or immediate or delayed permanent adverse health effects or prevent escape from such an environment, as defined by the US National Institute for Occupational Safety and Health (NIOSH).

Incident An event that involves any of the following: A personal injury that is not a serious injury; one or more injuries requiring medical transport; or damage to facilities, equipment, rolling stock, or infrastructure that disrupts the operations of a transit agency. An event where no injury or damage occurs but injury or damage could have occurred – i.e. a close call.

Investigation The process of determining the causal and contributing factors of an accident, incident, or hazard, for the purpose of preventing recurrence and mitigating risk.

Key Performance Indicators A quantifiable measure of performance over time for a specific objective.

TriMet Document ID: SAF-001

Revision: 4



Map-21 MAP-21 grants FTA the authority to establish and enforce a new comprehensive framework to oversee the safety of public transportation throughout the United States as it pertains to heavy rail, light rail, buses, ferries, and streetcars. The law requires, among other things, that FTA update the State Safety Oversight (SSO) program to ensure that rail transit systems are meeting basic, common-sense safety requirements.

National Public Transportation Safety Plan The plan to improve the safety of all public transportation systems that receive Federal financial assistance under 49 U.S.C. Chapter 53.

Occurrence An Event without any personal injury in which any damage to facilities, equipment, rolling stock, or infrastructure does not disrupt the operations of a transit agency.

Operator A provider of public transportation as defined under 49 U.S.C. 5302(14).

Performance Measures An expression based on a quantifiable indicator of performance or condition that is used to establish targets and to assess progress toward meeting the established targets.

Performance Target A quantifiable level of performance or condition, expressed as a value for the measure, to be achieved within a period required by the Federal Transit Administration (FTA).

Public Transportation Agency Safety Plan The comprehensive agency safety plan for a transit agency that is required by 49 U.S.C. 5329 and 49 CFR Part 673.

Rail fixed guideway public transportation system Any fixed guideway system that uses rail, is operated for public transportation, is within the jurisdiction of a State, and is not subject to the jurisdiction of the Federal Railroad Administration, or any such system in engineering or construction. Rail fixed guideway public transportation systems include but are not limited to rapid rail, heavy rail, light rail, monorail, trolley, inclined plane, funicular and automated guideway.

Rail Transit Agency Any entity that provides services on a rail fixed guideway public transportation system.

TriMet Document ID: SAF-001

Revision: 4

Revision Date: 1 July 2023



Page **128** of **143**

Risk The composite of predicted severity and likelihood of the potential effect of a hazard.

Risk Mitigation A method or methods to eliminate or reduce the effects of hazards.

Risk Probability The likelihood that a consequence might occur, taking as reference the worst foreseeable – but credible – condition.

Security Freedom from intentional harm.

Severity The anticipated effects of a consequence, should it materialize, taking as reference the worst foreseeable – but credible – condition.

Safety Freedom from unintentional harm.

Safety Assurance A processes within a transit agency's Safety Management System that functions to ensure the implementation and effectiveness of safety risk mitigation, and to ensure that the transit agency meets or exceeds its safety objectives through the collection, analysis and assessment of information.

Safety Event Target TriMet uses the definitions for performance targets as set forth in 49 CFR 673.11. For the safety event performance measure, FTA uses all safety events meeting an NTD major event threshold (events reported on the S&S-40 form). For this measure, FTA includes only major safety events and excludes major security events (both of which are reported to the NTD).

Safety Management Policy A transit agency's documented commitment to safety, which defines the transit agency's safety objectives and the accountabilities and responsibilities of its employees about safety.

Safety Management System (SMS) The formal, top-down, organization-wide approach to managing safety risk and assuring the effectiveness of a transit agency's safety risk mitigation. SMS includes systematic procedures, practices, and policies for managing risks and hazards.

Safety Management System Executive The Chief Safety Officer or an equivalent.

Safety Performance Target A Performance Target related to safety management activities.

9

TriMet Document ID: SAF-001

Revision: 4

Revision Date: 1 July 2023

Page 129 of 143

Safety Promotion A combination of training and communication of safety information to support SMS as applied to the transit agency's public transportation system.

Safety Risk The assessed probability and severity of the potential consequence(s) of a hazard, using as reference the worst foreseeable, but credible outcome.

Safety Risk Assessment The formal activity whereby a transit agency determines Safety Risk Management priorities by establishing the significance or value of its safety risks.

Safety Risk Management A process within a transit agency's Public Transportation Agency Safety Plan for identifying hazards and analyzing, assessing, and mitigating safety risk.

Safety, Security and Environmental The TriMet division responsible for the ASP development and SMS implementation oversight.

Serious Injury Any injury that:

- Requires hospitalization for more than 48 hours, commencing within 7 days from the date of the injury was received.
- Results in a fracture of any bone (except simple fractures of fingers, toes, or nose).
- Causes severe hemorrhages, nerve, muscle, or tendon damage.
- Involves any internal organ.
- Involves second- or third-degree burns, or any burns affecting more than 5 percent of the body surface.

State Safety Oversight Agency An agency established by a State that meets the requirements and performs the functions specified by 49 U.S.C. 5329(e) and the regulations set forth in 49 CFR Part 674. For Oregon, the SSOA is the Oregon Department of Transportation, ODOT.

Transit Agency An operator of a public transportation system.

Transit Asset Management Plan The strategic and systematic practice of procuring, operating, Inspecting, maintaining, rehabilitating, and replacing transit capital assets to manage their performance, risks, and costs over their life cycles, for the purpose of providing safe, cost-

TriMet Document ID: SAF-001

Revision: 4



effective, and reliable public transportation, as required by 49 U.S.C. 5326 and 49 CFR Part 625.

Tolerable A condition when benefits justify risk acceptance.



TriMet Document ID: SAF-001

Revision: 4 Revision Date: 1 July 2023

16.0 Reference: SMS Implementation Activities FY-24

SMS Component	Description of Activity	Target Due Date			
	Establish Safety Metrics Dashboard and trend Key Performance Indicators	12/31/23			
Safety Policy	IIJASC review District's Safety Performance Indicators, determine proposed revisions, and seek TCRC and Executive Leadership approval to adopt.				
	IIJASC participation in deploying operational safety culture survey.	8/15/23			
Safety Risk Management	Hazard Assessment Process. Develop, implement, and communicate a hazard assessment process; draft, approve, and deploy District-wide SOP and standardized form(s); develop tools and resource documents; deliver training; and transition training into the District's Learning Management System.	12/15/23			
	Pilot integration with Transit Asset Management (TAM) database and conversion of TAM safety rating and condition assessment to HRI rating and input to Hazard Log if it meets a Level 1, Level 2, or Level 3 threshold.				
	Adopt a Manual of Safe Work Practices to interpret state and federal guidance on industrial safety and hygiene.	12/30/23			
	Define rail, bus, and OSHA accident investigation procedures.	12/30/23			
	Adopt a Manual of Safety Risk Management to include SOPs and policies defining safety risk management processes.	12/1/23			
	Continue focused effort to assess safety assurance capabilities and needs, determine sustainable Safety Review process, develop or revise program documents to reflect changes.	12/1/23			



TriMet Document ID: SAF-001

Revision: 4

Revision Date: 1 July 2023

Page **132** of **143**

Safety Assurance	Increase system inspections	1/01/23
	Adopt a Manual of Hazard Recognition and Toolbox Talks.	
		7/1/23
Safety Promotion	Continue Expressline SMS Articles highlighting SMS activities throughout the District.	6/30/23
	Conduct annual safety days	8/14-19/23



TriMet Document ID: SAF-001

Revision: 4